

FUNCTIONAL SYSTEM SPECIFICATIONS – AES DOCUMENT

SECTION I A: BUSINESS PROCESS THREADS FOR CORE BUSINESS

Date: 19/07/2021

Status: Submitted for acceptance (SfA)

Version: 3.30 EN

Author: CUST-DEV3

Approved by: DG TAXUD

Reference number: DLV-008-5.5-0-1-6

Public: DG TAXUD external

Confidentiality: Commission use (CU)

Document control information

Property	Value
Title	FUNCTIONAL SYSTEM SPECIFICATIONS – AES DOCUMENT
Subtitle SECTION I A: BUSINESS PROCESS THREADS FOR CORE	
	BUSINESS
Author	CUST-DEV3
Project owner Head of Unit of DG TAXUD Unit B1 Process and Data, Customer	
	Relationship and Planning
Solution provider	DG TAXUD Unit B3 Customs Systems
DG TAXUD Project Manager	Head of Unit of DG TAXUD Unit B3 Customs Systems
Version	3.30 EN
Confidentiality	Commission use (CU)
Date	19/07/2021

Contract information

Property	Value
Framework Contract	TAXUD/2013/CC/124
Specific Contract	SC22

Document history

The document author is authorised to make the following types of changes to the document without requiring that the document be re-approved:

- Editorial, formatting, and spelling;
- Clarification.

To request a change to this document, contact the document author or project owner.

Changes to this document are summarised in the table in reverse chronological order (latest version first).

Version	Date	Description	Action ¹	Section
3.30	19/07/2021	Implementing QA4 review comments.	I/R	As required
		Submitted for Acceptance (SfA) to Taxation and		
		Customs Union DG.		
3.20	06/07/2021	Implementing comments from External	I/R	As required
		Verification.		
		Submitted for Review (SfR) to Taxation and		
		Customs Union DG.		
3.10	12/04/2021	Implementing QA4 and DG TAXUD review	I/R	As required
		comments.		
		Submitted for Acceptance (SfA) to Taxation and		
		Customs Union DG.		
3.00	10/03/2021	Implementing QTM008.	I/R	As required
		Submitted for Review (SfR) to Taxation and		
		Customs Union DG.		

¹ Action: I=Insert R=Replace

*Previous Document History before v3.00 is not available.

Configuration management: document location

The latest accepted version of this controlled document is stored on: CIRCABC

Table of contents

l.		TRODUCTION	4
2.	\mathbf{A}	ES – CORE BUSINESS PROCESSES	5
	2.1	Export Process	5
	2.2	Exit Summary Process	5
	2.3	Re-Export Notification	5
	2.4	Interfaces with other IT Systems	6
	2.4	4.1 Risk Analysis System	6
	2.	4.2 EOS – ECONOMIC Operator Systems	6
		4.3 UCC Customs Decisions	6
		4.4 UCC NCTS	7
	2.4	4.5 EMCS	7
	2.5	L4-EXP-01-01-Customs Formalities at Office of Export-Acceptance and Controls	9
		L4-EXP-01-02-Customs Formalities at Office of Export-Release	23
	2.7	L4-EXP-01-04-Supplementary Declaration	27
	2.8	L4-EXP-01-05-Amendment of the Export Declaration	31
	2.9	L4-EXP-01-07-Customs Formalities at Office(s) of Exit-Process Exit	35
	2.10	L4-EXP-01-08-Enquiry Procedure	40
	2.11	L4-EXP-01-16-Operation Information Query	46
	2.12	L4-EXP-01-17-Operation Status Check	50
	2.13	L4-EXP-01-19-Handle Diversion	54
	2.14	L4-EXP-01-21-Customs Formalities at Office(s) of Exit-Handle Controls and Release of Goods	61
	2.15	L4-EXP-01-23-Customs Formalities at Office of Export-Handle Exit Results/Alternative Evidence	65
	2.16	L4-EXP-01-24-Customs Formalities at Office(s) of Exit-Process Arrival Notification	71
		L4-EXP-01-25-Process Transit Release Notification	73
	2.18	L4-EXP-01-26-Export Declaration Invalidation	80
	2.19	L4-EXP-01-27-Handle Goods Movement Additional information	87
3.	\mathbf{A}	ES – EXIT SUMMARY DECLARATION	91
		Introduction	91
	3.2	L4-EXP-01-10-Exit Summary Declaration-Process Registration and Arrival	92
		L4-EXP-01-11-Exit Summary Declaration-Process Exit	101
	3.4	L4-EXP-01-12-Amendment of Exit Summary Declaration	105
	3.5	L4-EXP-01-22-Exit Summary Declaration/Re-Export Notification Invalidation	108
1.	\mathbf{A}	ES – RE-EXPORT NOTIFICATION	111
	4.1	Introduction	111
	4.2	L4-EXP-01-13-Re-Export Notification-Process Registration	112
		L4-EXP-01-14-Re-Export Notification-Process Exit	118
	4.4	L4-EXP-01-15-Amendment of the Re-Export Notification	122
5.	IN	NDEX OF EBPS	126

Table of Figures

Figure 1: Overview of AES Master Process	8
Figure 2: L4-EXP-01-01-Customs Formalities at Office of Export-Acceptance and Controls (Part A)	
Figure 3: L4-EXP-01-01-Customs Formalities at Office of Export-Acceptance and Controls (Part B)	10
Figure 4: L4-EXP-01-02-Customs Formalities at Office of Export-Release (Part A)	23
Figure 5: L4-EXP-01-02-Customs Formalities at Office of Export-Release (Part B)	24
Figure 6: L4-EXP-01-04-Supplementary Declaration (Part A)	27
Figure 7: L4-EXP-01-04-Supplementary Declaration (Part B)	28
Figure 8: L4-EXP-01-05-Amendment of the Export Declaration (Part A)	31
Figure 9: L4-EXP-01-05-Amendment of the Export Declaration (Part B)	31
Figure 10: L4-EXP-01-05-Amendment of the Export Declaration (Part C)	
Figure 11: L4-EXP-01-07-Customs Formalities at Office(s) of Exit-Process Exit	35
Figure 12: L4-EXP-01-08-Enquiry Procedure (Part A)	40
Figure 13: L4-EXP-01-08-Enquiry Procedure (Part B)	41
Figure 14: L4-EXP-01-16-Operation Information Query	46
Figure 15: L4-EXP-01-17-Operation Status Check	50
Figure 16: L4-EXP-01-19-Handle Diversion (Part A)	
Figure 17: L4-EXP-01-19-Handle Diversion (Part B)	55
Figure 18: L4-EXP-01-21-Customs Formalities at Office(s) of Exit-Handle Controls and Release of Goo	ds (Part
A)	
Figure 19: L4-EXP-01-21-Customs Formalities at Office(s) of Exit-Handle Controls and Release of Goo	
B)	
Figure 20: L4-EXP-01-23-Customs Formalities at Office of Export-Handle Exit Results/Alternative Evid	
(Part A)	65
Figure 21: L4-EXP-01-23-Customs Formalities at Office of Export-Handle Exit Results/Alternative Evid	
(Part B)	
Figure 22: L4-EXP-01-24-Customs Formalities at Office(s) of Exit-Process Arrival Notification	
Figure 23: L4-EXP-01-25-Process Transit Release Notification (Part A)	
Figure 24: L4-EXP-01-25-Process Transit Release Notification (Part B)	
Figure 25: L4-EXP-01-25-Process Transit Release Notification (Part C)	
Figure 26 L4-EXP-01-26-Export Declaration Invalidation (Part A)	
Figure 27- L4-EXP-01-26-Export Declaration Invalidation (Part B)	
Figure 28- L4-EXP-01-26-Export Declaration Invalidation (Part C)	
Figure 29- L4-EXP-01-27-Handle Goods Movement Additional Information (Part A)	
Figure 30- L4-EXP-01-27-Handle Goods Movement Additional Information (Part B)	87
Figure 31: L4-EXP-01-10-Exit Summary Declaration-Process Registration and Arrival (Part A)	
Figure 32: L4-EXP-01-10-Exit Summary Declaration-Process Registration and Arrival (Part B)	
Figure 34: L4-EXP-01-11-Exit Summary Declaration-Process Exit	
Figure 35: L4-EXP-01-12-Amendment of Exit Summary Declaration	
Figure 36 - L4-EXP-01-22-Exit Summary Declaration/Re-Export Notification Invalidation	
Figure 37: L4-EXP-01-13-Re-Export Notification-Process Registration (Part A)	
Figure 38 L4-EXP-01-13-Re-Export Notification-Process Registration (Part B)	113
Figure 39: L4-EXP-01-14-Re-Export Notification-Process Exit	118
Figure 40: L4-EXP-01-15-Amendment of the Re-Export Notification (Part A)	122
Figure 41: L4-EXP-01-15-Amendment of the Re-Export Notification (Part B)	123

1. INTRODUCTION

What is this document used for?

The Functional System Specifications (FSS) are to be regarded as the basis for the development of the technical specifications (e.g. DDNA – 'Design Document for National Application' and 'Scope' document).

What is included in this document?

Following the adoption of the Union Customs Code Delegated (No 2015/2446) and Implementing Acts (No 2015/2447), there was a clear need for the evolution of the Export Customs Application. This evolution requires changes both on Business Processes and Information Exchanges (IEs). The present Document is aligned to these new UCC requirements (see publication in ARIS platform 'SC22 008 5 5 0 1 5 AES L4 BPM SfR.MCC reviewers (Entire method)'). This Document also covers the scope of the system for AES P1 as identified by the MASP (Multi Annual Strategic Plan).

The FSS main chapters are:

- The core business process threads for the processing of Export Customs declaration within the Automated Export System (AES) (heading 2);
- The core business process threads for the Exit Summary Declaration within AES (heading 3);
- The core business process threads for the Re-Export Notification declaration within AES (heading 4).

This Document provides also the guidelines for the 'external domain' relating to communication between Traders and National Customs Administrations and for the 'national domain' relating to processes on national systems.

What is not included in this document?

The FSS does not include SEAP-aspects (Single European Access Point). However, some of the functionalities shall be provided already by the described system as concerns the lodgement of Export declarations and Exit Summary Declaration in one Member State being forwarded to another Member State. In addition, the introduction of amendments of the Exit Summary Declaration via a representative in a country other than the country of Lodgement is described.

Supporting Material:

The following Annexes -as part of The EU Customs Functional Requirements BPM Report- can be used to support the reading of this document.

- Annex 1: Model Graphics, providing all L4 BPM models;
- Annex 2: Glossary, providing a list of basic terms with their meanings applicable across all domains / levels within the EU Customs Business Processes;
- Annex 3: Requirements, providing a list of all requirements for the system covered.

In addition, the Information Exchange objects referenced in the processes are those defined in the DDNXA Appendix Q2 – Technical Message Structure.

2. AES – CORE BUSINESS PROCESSES

This introduction provides a description of the core business which is rather intended to highlight the major process threads of the core business and the links that exist between them.

The major process threads are:

- process export;
- process exit.

These process threads are inter-dependent: the processing of an export declaration or a re-export declaration at the Office of Export if followed by the processing of the exit of a movement at the Office of Exit. The 'link' between those two processes is the transportation of the consignment from the Office of Export to the Office of Exit. A consignment is the total number of items specified in the commercial contract between the supplier and the customer and transported in a single or in multiple shipments.

2.1 EXPORT PROCESS

The export declaration message (IE515) is sent to the Customs Office of Export. The Declarant/Representative receives the IE528 after acceptance of the export declaration and information regarding the means of transport carrying the consignment covered by this message is transmitted to the Customs Office of Exit via IE501 after the release of the goods at export.

Normally, the consignment arrives at the Office of Exit. The goods are presented to the Actual Office of Exit which processes the exit of the goods. Once the exit processing is completed, the Office of Export finalises the export operation.

Unless human intervention is specifically required by national policy, AES will allow fully automated processing of:

- process export (from declaration reception to release for export);
- process exit (from presentation to exit of the goods);
- finalise export operation.

Note: In Export Process models, in case the declaration concerns Centralised Clearance then the pool name/actor "Customs Offices of Export" acts as the "Supervising Customs Office".

2.2 EXIT SUMMARY PROCESS

The exit summary declaration message (IE615) is sent to the Customs Office of Exit. The Person Lodging the Exit Summary declaration receives the IE628 after acceptance of the exit summary declaration. If the declaration was lodged at an office different than the office of exit, then information regarding the means of transport carrying the consignment and the other declaration data are transmitted to the Customs Office of Exit via IE601 immediately upon accepting the declaration.

In either case, the goods are presented to the Office of Exit, controlled if necessary and finally the goods are released for exit.

2.3 RE-EXPORT NOTIFICATION

The Re-Export Notification message (IE570) is sent to the Customs Office of Exit. The Person lodging the Re-Export Notification receives the Re-Export Notification Registration notification (IE571) after acceptance of the IE570.

After the registration of the Re-Export notification the processing of the exit takes place. The goods are controlled if necessary and the goods are finally released for exit.

2.4 INTERFACES WITH OTHER IT SYSTEMS

2.4.1 RISK ANALYSIS SYSTEM

- National risk analysis is to be understood as other than common safety and security risk analysis (e.g. fiscal or additional safety and security risk analysis based on national provisions). This is a national matter;
- AES interfaces with the national risk analysis systems of the Member States and ensures that risks analysis is initiated once the data is received and validated by the AES;
- The national risk analysis systems of the Member States carry out the required risk analysis and send the risk analysis results together with control recommendation back to AES;
- Risk analysis result codes, control recommendation codes, control types and control result codes are
 defined on an EU level and are managed in the national risk analysis systems; The way how the risk
 analysis is conducted by MS, is not depicted in AES;
- AES forwards the risk analysis results, control recommendations and control results related to a specific transaction to the relevant Customs Offices involved in the process.

2.4.2 EOS – ECONOMIC OPERATOR SYSTEMS

- Where the regulation requires Traders to be registered in the common EORI database, UCC IA Article
 7 specifies that for the exchange and storage of information pertaining to EORI, an electronic system
 will be used. AES will validate the EORI referenced numbers in the declarations, e.g. R0840 defines
 such a case:
- Where facilitations are granted in the framework of a third country traders' partnership programme which is recognised by the Union, this information may take the form of a third country unique identification number (TCUIN) which has been made available to the Union by the third country concerned. That number may be used whenever available to the person lodging the Exit Summary Declaration;
- Where EORI registered Traders are to be declared in an AES message, the EORI number shall be declared;
- When validating a received AES message, AES consults the EOS database in order to check the provided EORI number;
- If the declared EORI number or TCUIN number is not valid or if it is not declared where it is required or if the exporter and/or declarant is not established in the customs territory of the Union, AES rejects the declaration and/or notification data set using the appropriate AES error/rejection message;
- Authorised Economic Operators and their AEO-authorisations are registered and managed in EOS;
- AES consults EOS to check whether the appropriate Traders are registered as AEO and whether they
 have a valid AEO-authorisation of the relevant type. The query will be performed on the basis of the
 declared EORI or TCUIN.

2.4.3 UCC CUSTOMS DECISIONS

- The Customs Decisions system allows the electronic processing and central storage of the applications and authorisations and publication of the list of holders on the Internet. The IT system will facilitate the necessary consultations between MS' customs authorities during the decision taking period and the management of the authorisations process. Authorisations granted by MS using the central system for the management of their Customs Decisions as well as authorisations are valid in more than one MS are published to CRS (Customer Reference Services). All national applications (e.g. AES) will have to communicate with CRS to check the status of authorisations that are mentioned in the declaration data;
- When validating a received data set for which authorisations are valid in more than one MS, AES consults the CRS to check the existence and validity of the customs decisions. Validations of authorisations valid in one Member State will be done by the national export system against the data available in their national Customs Decision System or in CRS, in case they use the central system for the management of their Customs Decisions.

2.4.4 UCC NCTS

- In order to synchronise the transit and export procedures in a harmonised way and to avoid open movements, AES needs to interface with NCTS when export is followed by transit. This is part of the so-called national domain. All messages between AES and NCTS are of national matter, but the European Commission recommends, transmitting at least the information included in the relevant messages (see DDNXA Appendix Q2 Technical Message Structure) between NCTS and AES;
- For both external and internal transit, NCTS will inform AES:
 - o In case the Goods are released for Transit;
 - In case goods are not released for Transit. This is the case when the control revealed major discrepancies;
- It is to be noted that in case of external Transit only, control results of Customs Office of Departure would be available in AES;
- For internal transit, NCTS will inform AES:
 - In case of Control Results, when Control Results are communicated to the Office of Departure from the Office of Destination, NCTS will inform AES that there is positive/negative Control Results.
 - In case of negative Control Results, NCTS will inform AES about the discrepancies for the movement identified;
 - o For the exception case of recovery, NCTS will inform AES at the start of the recovery;
 - o In case the Office of Destination is not appropriate.

2.4.5 **EMCS**

• In case of an Export declaration that contains Excise goods, AES (at the office of export) needs to interface with EMCS (Excise Movement and Control System), in order to synchronise the Export and EMCS Export procedures. This is part of the so-called national domain. All messages between AES (at the office of export) and EMCS are of national matter, but the European Commission recommends, transmitting at least the information included in the relevant messages (see DDNXA Appendix Q2 – Technical Message Structure) between EMCS and AES.

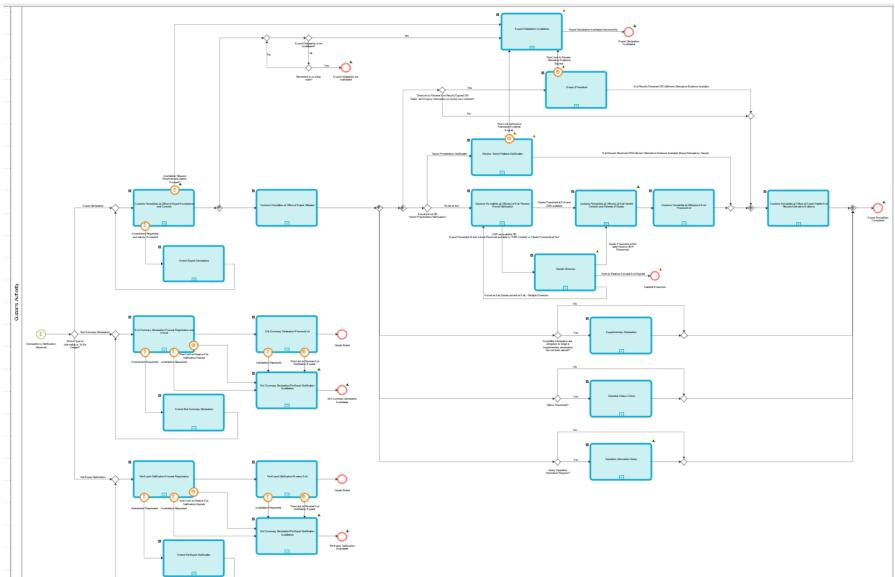


Figure 1: Overview of AES Master Process

2.5 L4-EXP-01-01-CUSTOMS FORMALITIES AT OFFICE OF EXPORT-ACCEPTANCE AND CONTROLS

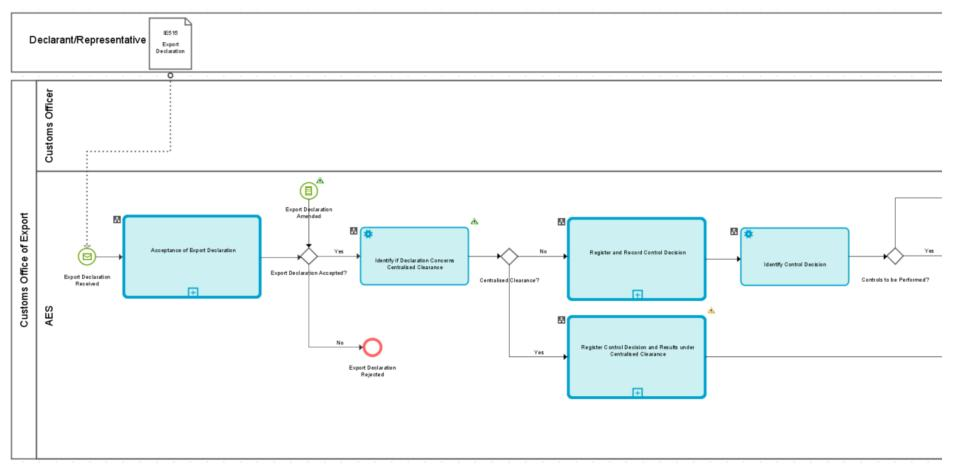


Figure 2: L4-EXP-01-01-Customs Formalities at Office of Export-Acceptance and Controls (Part A)

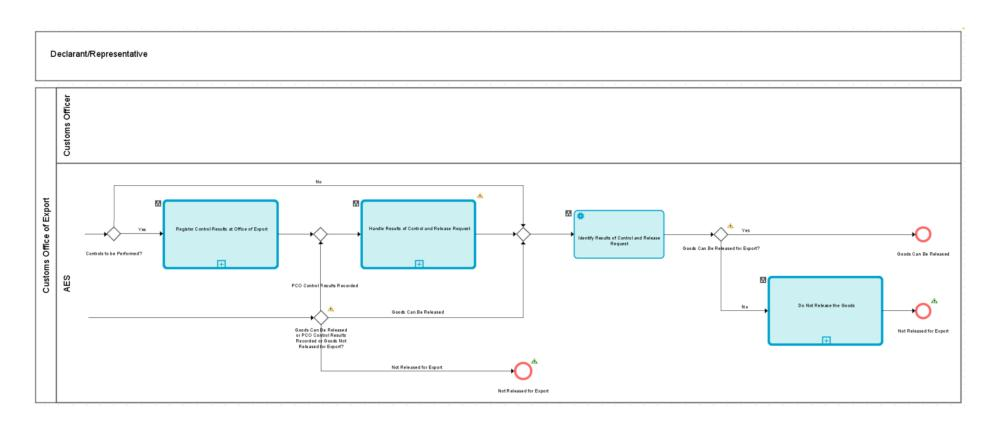


Figure 3: L4-EXP-01-01-Customs Formalities at Office of Export-Acceptance and Controls (Part B)

Major Events

E_Export Declaration Received Organisation: Declarant/Representative Location: Premises of the Declarant/Representative or Office of Export AES at Customs Office of Export receives an Export Declaration.

E_Export Declaration Amended Organisation: Declarant/Representative Location: Premises of the Declarant/Representative or Office of Export Export Declaration is amended at Customs Office of Export.

Processes

Customs Formalities at Office of Export-Acceptance and Controls	Process: 01-01	L4-EXP-
Organisation: National Customs Administration		
Location: Customs Office of Export		
Constraint:		
Decarintion		

Description:

AES at the Customs Office of Export receives an 'Export Declaration' (IE515) from the Trader in an electronic format. Process 'L4-EXP-01-01-01-Acceptance of Export Declaration' is executed.

- 1. If AES does not accept the Export Declaration, then it is rejected. The process stops at this point.
- 2. If AES accepts the Export Declaration, then AES identifies if the Declaration concerns Centralised Clearance and based on the outcome, two cases may occur:
 - 2.1. Declaration doesn't concern Centralised Clearance so the process continues with L4-EXP-01-01-02-Register and Record Control Decision call-activity and AES identifies if the decision was to control the Goods or not and based on the outcome, two cases may occur:
 - 2.1.1. Decision is not to control the Goods and the process continues at point 3.
 - 2.1.2. Decision is to control the Goods,
 - 2.1.2.1. the process continues with L4-EXP-01-01-04-Register Control Results at Office of Export call-activity,
 - 2.1.2.2. then the process continues with L4-EXP-01-01-05-Handle Results of Control and Release Request call-activity and the process continues at point 3.
 - 2.2. Declaration concerns Centralised Clearance so the process continues with L4-EXP-01-01-04-02-Register Control Decision and Results under Centralised Clearance call-activity and based on the outcome, three cases may occur:
 - 2.2.1. PCO control Results Recorded and the process continues at point 2.1.2.2.
 - 2.2.2. Not Released for Export and the process stops at this point.
 - 2.2.3. Goods can be Released and the process continues at point 3.
- 3. AES identifies if goods can be released for Export based on the outcome, two cases may occur:
 - 3.1. Goods can be released for Export and the process ends with outcome 'Goods Can Be Released'.
 - 3.2. Goods can't be release for Export, the process continues with L4-EXP-01-01-07-Do Not Release the Goods and the process ends with outcome 'Not Released for Export'.

In case that an amendment/correction request with 'Export Declaration Amendment' (IE513) is submitted to the Customs Office of Export while the movement state is 'Accepted' during the execution of L4-EXP-01-01-

01-Acceptance of Export Declaration, the process L4-EXP-01-05 Amendment of the Export Declaration is executed and provided that this request is accepted, the process L4-EXP-01-01-Customs Formalities at Office of Export-Acceptance and Controls is initiated from point 2.

Final situation:

- Goods can be released for Export;
- Goods can't be released for Export.

Acceptance of Export Declaration	Process: 01-01-01	L4-EXP-
Organisation: National Customs Administration		
Location: Customs Office of Export		
Constraint:		

Description:

This process is initiated when the Export Declaration data is submitted to the Office of Export.

- 1. Validation of the Export Declaration is performed by AES.
 - 1.1. If the Export Declaration is invalid, AES rejects the Export Declaration and notifies the Declarant/Representative about the 'Rejection from Office of Export' (IE556), giving the reason for the rejection. The movement state is set to 'Rejected'. The process stops at this point.
 - 1.2. If the Export Declaration is valid, AES automatically records the Export Declaration. AES checks the Authorisations of the Declarant/Representative.
 - 1.2.1. If Authorisations are invalid, then the process continues from point 1.1.
 - 1.2.2. If Authorisations are valid, AES continues with identifying if the customs declaration contains ARC(s), in order to determine if the declared goods are under excise duty suspension arrangement.
 - 1.2.2.1. If Export Declaration contains ARC(s), then process L4-EXP-01-01-01-01-Handle e-AD Request is executed.
 - 1.2.2.1.1. If all e-ADs are received and Cross-Check Result between the e-AD and the Customs Declaration is successful, then the main process 'L4-EXP-01-01-Acceptance of Export Declaration' continues from point 2.
 - 1.2.2.1.2. If the 'e-AD Request' (IE532) is not accepted by the EMCS of the Member State of Export (IE8xx) or the Cross-Check result was negative, AES records the rejection. In the case that the Cross-Check between the e-AD and the Customs Declaration was negative, AES informs the Member State of Export on the 'e-AD Negative Cross-Check Result' (IE537). The process continues from point 1.1.
 - 1.2.2.2. If Export Declaration does not contain ARC(s), then the process continues from point 2.
- 2. AES identifies if the customs declaration has been lodged prior to the presentation of the goods.
 - 2.1. If AES received the Export Declaration without the Goods being presented (Additional Declaration Type=D, E, F) the state of the movement is set to 'Registered and Waiting for Presentation of Goods'. At this point, the MS may pre-allocate a MRN without communicating it to the Declarant/Representative. AES starts the time limit to receive the Export Presentation Notification and process L4-EXP-01-01-02-Request and Record Risk Analysis is executed. The Customs Officer registers his/her control decision and AES records the control decision. If it was decided to perform control and the Declarant/Representative has an AEO certificate, then AES informs the Declarant/Representative of the intention to control the goods with 'Export Control Decision Notification' (IE560). In case the Declarant/Representative hasn't got an AEO certificate then he/she is not informed about the intention to control the goods.
 - 2.1.1. One of the following cases is fulfilled:
 - 2.1.1.1 The 'Timer Awaiting for Export Presentation Notification' expires. AES rejects the Export Declaration and notifies the Exporter about the declaration rejection with 'Rejection from Office of Export' (IE556), giving the reason for the rejection. The movement state is set to 'Rejected'. The process stops at this point.

- 2.1.1.2. AES receives an 'Export Presentation Notification' (IE511), then process L4-EXP-01-01-04-04 Evaluate Export Presentation Notification is executed.
 - 2.1.1.2.1. If the Export Presentation Notification is valid the process continues from point 2.1.2.
 - 2.1.1.2.2. If the Export Presentation Notification is invalid, the status of the movement remains to 'Registered and Waiting for presentation of goods', then the process continues from point 2.1.1.
- 2.1.1.3. AES receives an 'Export Declaration Amendment' as Correction (IE513) and then process L4-EXP-01-05 Amendment of the Export Declaration is executed and the process continues from point 2.1.1.
- 2.1.1.4. AES receives an 'Export Invalidation Request' (IE514) as Cancellation and then process L4-EXP-01-01-05 Handle Cancellation Request is executed.
 - 2.1.1.4.1. If the Cancellation Request is valid the movement state is set to 'Cancelled' and the process stops at this point.
 - 2.1.1.4.2. If the Cancellation Request is invalid the process continues from point 2.1.1.
- 2.1.2. AES validates the Export Declaration against the business rules and conditions, following the 'Export Presentation Notification' (IE511).
 - 2.1.2.1. If the Export Declaration is invalid, AES rejects the Export Declaration and notifies the Declarant/Representative about the declaration rejection with 'Rejection from Office of Export' (IE556), giving the reason for the rejection. The movement state is set to 'Rejected'. The process stops at this point.
 - 2.1.2.2. If the Export Declaration is valid, AES checks the Authorisations of the Declarant/Representative.
 - 2.1.2.2.1. If the Authorisations are invalid, AES rejects the Export Declaration and notifies the Declarant/Representative about the declaration rejection with 'Rejection from Office of Export' (IE556), giving the reason for the rejection. The movement state is set to 'Rejected'. The process stops at this point.
 - 2.1.2.2.2. If the Authorisations are valid, AES continues with identifying if the customs declaration contains ARC(s), in order to determine if the declared goods are under excise duty suspension arrangement.
 - 2.1.2.2.2.1. If Export Declaration contains ARC(s), then process L4-EXP-01-01-01-01-Handle e-AD Request is executed.
 - 2.1.2.2.2.1.1. If all e-ADs are received and Cross-Check Result between the e-AD and the Customs Declaration is successful, then depending on the MS, AES shall check if MRN has been pre-allocated (or not). The process continues from point 3.
 - 2.1.2.2.2.1.2. If the 'e-AD Request' (IE532) is not accepted by the EMCS of the Member State of Export (IE8xx) or the Cross-Check result was negative, AES records the rejection. In the case that the Cross-Check between the e-AD and the Customs Declaration was negative, AES informs the Member State of Export on the 'e-AD Negative Cross-Check Result' (IE537). AES rejects the Export Declaration and notifies the Declarant/Representative about the declaration rejection with 'Rejection from Office of the Export' (IE556), giving the reason for the rejection. The movement state is set to 'Rejected'. The process stops at this point.
- 2.2. If AES received the Export Declaration and the Goods were presented, the process continues from point 3.
- 3. AES accepts the Export Declaration, generates the MRN and assigns it to the movement. The movement state is set to 'Accepted'. The Trader is notified with 'Export MRN Allocated' (IE528) of the Export Declaration acceptance. If the Export Declaration contains ARC(s), then AES informs the MSA of Export of the 'Export Declaration Acceptance Notification to MSA of Export' (IE539).
- 4. The process L4-EXP-01-01-02 Request and Record Risk Analysis is executed. AES interfaces with the national risk analysis systems of the Member States to request a Risk Analysis. When the Risk

Analysis results are received, AES records them and the process 'L4-EXP-01-01-01-Acceptance of Export Declaration' ends.

Final situation:

- If the declaration is not valid, it is rejected and the trader is informed. The movement state is set to 'Rejected';
- If the declaration is valid, it is accepted. The Trader is notified of the acceptance of the declaration. The result of the risk analysis is known. The movement state is set to 'Accepted';
- If a Cancellation Request is received via 'Export Invalidation Request' (IE514) and is valid the movement state is set to 'Cancelled' and the process stops at this point.

Handle e-AD Request and Cross-Checking	Process: L4-EXP- 01-01-01-01
Organisation: National Customs Administration	
Location: Customs Office of Export	
Constraint:	

Description:

The process is initiated when AES identifies the following condition:

• Export Declaration contains ARC(s) and UBR(s) under Previous document (C651 or C658).

Following the above identification, the flow continues as per the below:

AES at the Customs Office of Export requests the e-AD in electronic format 'e-AD Request' (IE532) from EMCS of the Member State of Export. Until the Export Declaration acceptance, AES uses LRN as a key in all external and national domain information exchanges. Goods declared in one Export declaration can refer to several e-ADs, therefore a separate message will need to be sent to the EMCS of the Member State of Export for each e-AD. One of the following cases is fulfilled:

- 1. AES at the Customs Office of Export receives some (or all) of the requested e-AD(s) from EMCS at the MSA of Export via 'e-AD' (IE801). In the case that in a single Export Declaration, the Goods refer to several e-ADs, the Member State of Export will need to send to AES separate IE801 messages (in case of availability of the e-ADs) for each e-AD. AES identifies whether it has received as many responses as the number of the 'e-AD Request' (IE532) initially sent. At this point, the following may occur:
 - 1.1. The number of the responses received from EMCS at the MSA of Export is equal to the requested e-ADs initially sent. AES at the Customs Office of Export identifies whether all e-ADs that were initially requested are received. The following may occur at this point:
 - 1.1.1. All e-ADs that were initially requested are received. AES performs the cross-check of the e-ADs and the Customs Declaration and records the results of the Cross check. The data elements that must be cross-checked are the ARC, UBR, Combined Nomenclature Code and Net Mass. At this point, the following may occur:
 - 1.1.1.1. The cross-check was successful, and the flow stops here. The process that called this process may now resume.
 - 1.1.1.2. The cross-check result was unsuccessful (or for the case of 1.1.1.2. not all the e-ADs were received, or for the case of 1.2.1. the e-AD is rejected). The MSA of Export is notified via an 'e-AD Negative Cross-Check Result' (IE537) and the flow stops here. The process that called this process may now resume.
 - 1.1.2. The requested e-AD messages were not all received. The flow continues from point 1.1.1.1.2.
 - 1.2. The number of the responses received from EMCS at the MSA of Export is not equal to the requested e-ADs initially sent. The flow continues from point 1, after the request of the e-AD(s).
- 2. AES at the Customs Office of Export receives some (or all) negative responses from the MSA of Export via IE8xx message. AES identifies whether it has received as many responses as the number of the 'e-AD Request' (IE532) initially sent. At this point, the following may occur:
 - 2.1. The number of the responses received from EMCS at the MSA of Export is equal to the requested e-

- ADs initially sent. Since AES has received at least one 'e-AD Request Rejection' (IE8xx), the flow continues with the rejection of the e-AD. The flow continues from point 1.1.1.1.2. The initial process that called this process may now resume.
- 2.2. The number of the responses received from EMCS at the MSA of Export is not equal to the requested e-ADs initially sent. The flow continues from point 1, after the request of the e-AD(s).

Final Situation:

- Cross-Check Result was Successful thus the e-AD(s) is accepted;
- e-AD Rejected/ Cross-Check Result was negative, thus the e-AD is rejected.

Request and Record Risk Analysis	Process: L4-EXP- 01-01-02
Organisation: National Customs Administration	

Organisation: National Customs Administration

Location: Customs Office of Export

Constraint:

Description:

Automatic risk analysis is performed at this stage (fiscals and/or safety and security). AES interfaces with the national risk analysis systems of the Member States and ensures that risks analysis is initiated once the data is received and validated by AES. The national risk analysis systems of the Member States carry out the required risk analysis and send back the risk analysis results and control recommendation to AES.

Random risk parameters shall be used additionally.

Risk analysis shall be performed for all the goods of the export declaration. The risk analysis shall be initiated by AES and carried out by the national risk analysis application according to the rules set out by the risk management framework. The risk analysis results shall be recorded in AES in the format used for communication with other Offices/Member States, in order for them to be made available for usage in 'AER' (IE501).

Evaluate Export Presentation Notification	Process: L4-EXP- 01-01-01-04
	01 01 01 04
Ouganizations National Costons Administration	

Organisation: National Customs Administration

Location: Customs Office of Export

Constraint:

Description:

AES receives the Export Presentation Notification (IE511) and validation is performed. The following cases may occur:

- 1. The Export Presentation Notification is invalid, AES informs the Declarant/Representative about the rejection via an IE556. The process which initiated this process can now continue.
- 2. The Export Presentation Notification is valid. AES records the Export Presentation Notification and stops the time limit awaiting an IE511. The process which initiated this process can now continue.

Final situation:

- Export Presentation Notification is accepted;
- Export Presentation Notification is rejected.

Ha	andle Cancellation Request	Process: L4-EXP-
		01-01-05

Organisation: National Customs Administration

Location: Customs Office of Export

Constraint:

Description:

In case of a pre-lodged declaration and before AES allocates a MRN to the movement, the Declarant/Representative may lodge a Cancellation Request with Export Invalidation Request' (IE514). The term 'Cancellation' is employed so as to emphasise that MRN has not been allocated yet (else Invalidation Request).

AES receives the Cancellation Request with 'Export Invalidation Request' (IE514) and validation is performed. Then, one of the following might occur:

- 1. If the Cancellation Request is valid, AES records it. The Customs Officer registers his decision to accept the cancellation request and then is recorded to AES. The process continues and the movement state is set to 'Cancelled'. AES notifies the Declarant/Representative of the decision to cancel the movement with 'Export Invalidation Decision' (IE509) and stops the timer 'Awaiting for the Presentation Notification'. If the Export Declaration contains ARC(s) the MSA of Export is also notified with an 'Export Declaration Rejection Notification to MSA of Export' (IE519). The process stops at this point.
- 2. If the Cancellation Request is invalid, AES notifies the Declarant/Representative of the Cancellation Request rejection with 'Rejection from Office of Export' (IE556). The process which initiated this process can now continue.

Final situation:

- Cancellation request is valid and the Export Declaration is cancelled, thus movement state turns to 'Cancelled';
- Cancellation request is rejected.

Register and Record Control Decision	Process: 01-01-02	L4-EXP-
Organisation: National Customs Administration		
Location: Customs Office of Export		
Constraint:		

Description:

The process starts when AES accepts the Export Declaration in Process L4-EXP-01-01. The Customs Officer compiles all the information he needs (the export declaration information retrieved by AES via the allocated MRN) and checks the risk analysis results (performed either in the end of L4-EXP-01-01-Acceptance of Export Declaration or in the end of L4-EXP-01-05-Amendment of the Export Declaration) in order to register control decision. Even if the risk analysis and the cross-checks mentioned above are automatic processes, the final decision to control may be overruled by the Customs Officer.

The Customs Officer registers the control decision:

- 1. The control decision is recorded in the AES of the Customs Office of Export.
- 2. Then, one of the following might occur depending on the control decision:
 - 2.1. No control is to be performed on goods and/or documents. The movement state changes to 'Goods Released for Export' and process ends with 'Control Decision Recorded'. Process which initiated this

process can now continue.

2.2. If controls are to be performed, then the Declarant/Representative must be notified with an 'Export Control Decision Notification' (IE560) of the decision to control. This would allow him to be present during the control (declaration amendments are no longer accepted by the Office of Export). The movement state changes to 'Under Control' and process ends with 'Control Decision Recorded'. Process which initiated this process can now continue.

Final situation:

Process ends with 'Control Decision Recorded'

Register Control Decision and Results under Centralised Clearance	Process: 01-01-03	L4-EXP-
Organisation: National Customs Administration		
Location: Supervising Customs Office		
Constraint:		

Description:

When the Risk Analysis has been performed and the results have been recorded, the process starts concerning Centralised Clearance, the Customs Officer registers the Control Decision and the Control Decision is recorded in AES.

AES in the Supervising Customs Office (SCO) identifies the Control Decision of the previously executed process.

Upon the Control Decision, one of the following might occur:

- 1. The Customs Officer has decided that no Documentary Controls must be performed.
 - 1.1. AES at the Supervising Customs Office (SCO) decides to recommend pre-release. The decision for pre-release recommendation to Presentation Customs Office (PCO) is recorded and the Process L4-EXP-01-03-03-Notify PCO for Pre-release/Control Recommendation or Release Rejection is executed.
- 2. The Customs Officer has decided that Documentary Controls must be performed.
 - 2.1. SCO executes the documentary controls. Process L4-EXP-01-01-03-01-Register Documentary Controls at Supervising Customs Office is executed.
 - 2.1.1. In case there is the need to request Documents during Documentary Controls, the process L4-EXP-01-01-03-04-Notify Declarant/Representative for Controls and/or Requested Documents is executed.
 - 2.1.2. In case there is no need to request Documents during Documentary Controls, the flow continues as is.
 - 2.2. Based on the Documentary Control Results, one of the following might occur:
 - 2.2.1. In case of Satisfactory Control Results, the AES at the Supervising Customs Office (SCO) decides to recommend pre-release. The decision for pre-release recommendation to Presentation Customs Office (PCO) is recorded and the Process L4-EXP-01-01-03-03-Notify PCO for Pre-release/Control Recommendation or Release Rejection is executed.
 - 2.2.2. Otherwise, even in case of Satisfactory Control Results, the AES at the Supervising Customs Office (SCO) decides to recommend controls. The decision for controls recommendation to Presentation Customs Office (PCO) is recorded and the Process L4-EXP-01-01-03-03-Notify PCO for Pre-release/Control Recommendation or Release Rejection is executed.
- 3. Upon L4-EXP-01-01-03-03- Notify PCO for Pre-release/Control Recommendation or Release Rejection process completion and based on the decision taken, one of the following cases might occur:
 - 3.1.1. If it was decided that the goods can be released or no controls were performed by the Presentation Customs Office, the state alters to 'Goods Can Be Released' and the process ends at this point.
 - 3.1.2. If it was decided that the goods cannot be released after unsatisfactory Documentary Controls Results at the Supervising Customs Office (SCO) or unsatisfactory Controls Results at Presentation Customs Office (PCO), the state of the movement is set to 'Not Released for Export'

and the process ends at this point.

3.1.3. If Controls have been performed by the Presentation Customs Office (PCO), then the state alters to 'PCO Control Results Record' and the process ends at this point.

Final situation:

- If Controls have been performed at the Presentation Customs Office (PCO), the state alters to 'PCO
 Control Results Recorded'.
- If Controls are Not Satisfactory the state of the movement is set to 'Not Released for Export'.
- If No Controls were performed or was decided by the Supervising Customs Office (SCO) that goods can be released the state alters to 'Goods Can Be Released'.

Register Documentary Controls at Supervising Customs Office	Process: L4-EXP- 01-01-03-01
Organisation: National Customs Administration	
Location: Supervising Customs Office	
Constraint:	
Description	

Description:

Process L4-EXP-01-01-03-01 is initiated in case Documentary Controls are to be performed from the SCO-Supervising Customs Office. The Customs Officer in the Supervising Customs Office registers the results of the documentary controls that were performed. AES in the Supervising Customs Office records the control results and the process ends with 'Documentary Control Results recorded'.

Notify PCO for Pre-release/Control Recommendation or Release Rejection	Process: L4-EXP- 01-01-03-03
Organisation: National Customs Administration	
Location: Supervising Customs Office	
Constraint:	

Description:

The process L4-EXP-01-01-03-03-Notify PCO for Pre-release/Control Recommendation or Release Rejection is initiated under Centralised Clearance in order to consolidate the decision of SCO-Supervising Customs Office upon a movement and the relevant actions performed by the PCO-Presentation Customs Office, where needed.

This process has the following start events:

- SCO's decision refers to Release Rejection due to Unsatisfactory Documentary Controls at SCO;
- SCO's decision refers to Recommendation of pre-release to PCO;
- SCO's decision refers to Recommendation of controls to PCO.

When AES at the SCO identifies one of the above, one of the following three cases might occur:

- 1. The SCO's decision refers to Release Rejection. Consequently, SCO-Supervising Customs Office informs Declarant/Representative of Non Release of Goods for Export with 'Export No Release' (IE551). In parallel, SCO-Supervising Customs Office informs the PCO-Presentation Customs Office with 'Prerelease/Control Notification' (IE540) regarding the Release Rejection.
 - 1.1. The PCO-Presentation Customs Office receives the pre-release/control notification and records the release rejection in AES. Next, PCO-Presentation Customs Office informs the SCO-Supervising Customs Office with a 'Pre-release/Control Acknowledgment' (IE545).
 - 1.2. The SCO-Supervising Customs Office received the pre-release/control acknowledgment and as the SCO decision in AES indicated release rejection, the state is set to 'Not Released for Export'. At the same time, after the dispatch of the 'Pre-release/Control Acknowledgment' (IE545), the AES at the PCO-Presentation Customs Office sets the state at PCO is set to 'Not Released for Export'. The flow ends at this point.

- 2. The SCO's decision refers to Recommendation of pre-release to PCO. Consequently, the SCO-Supervising Customs Office informs the PCO-Presentation Customs Office with 'Pre-release/Control Notification' (IE540) indicating Pre-release recommendation.
 - 2.1. The PCO-Presentation Customs Office receives the pre-release/control notification and records the pre-release recommendation in AES. Next, PCO-Presentation Customs Office informs the SCO-Supervising Customs Office with a 'Pre-release/Control Acknowledgment' (IE545).
 - 2.2. The SCO-Supervising Customs Office received the pre-release/control acknowledgment and as the SCO decision in AES indicated pre-release recommendation, the Timer to receive Control Notification from PCO is initiated. At the same time, after the dispatch of the 'Pre-release/Control Acknowledgment' (IE545), the AES at the PCO-Presentation Customs Office performs risk analysis and the Customs Officer registers the control decision in AES.
 - 2.3. AES in the PCO records the Control Decision and one of the following might occur:
 - 2.3.1. AES in the PCO-Presentation Customs Office might inform the SCO-Supervising Customs Office with a 'Control Decision from Presentation Customs Office' (IE563). AES in the SCO-Supervising Customs Office might receive the Control Decision, stop the Timer to receive Control Notification from PCO and records the Control Notification from PCO. The flow continues from point 2.4.
 - 2.3.2. AES in the PCO-Presentation Customs Office might not communicate to the SCO-Supervising Customs Office the Control Decision, for a configurable amount of time before the Timer to receive Control Notification expires, thus, the SCO-Supervising Customs Office might send a 'Reminder for Control Decision' (IE564). Upon its receipt, the PCO-Presentation Customs Office, shall proceed, based on the PCO Control Decision to one of the two following:
 - 2.3.2.1. Either with informing the SCO-Supervising Customs Office with the 'Control Decision from Presentation Customs Office' (IE563) and the flow shall continue from point 2.3 (As the configurable amount of time has passed, the flow shall continue either with 2.3.1 or 2.3.3);
 - 2.3.2.2. Or, by not informing the SCO upon PCO Control Decision, hence, the process at the PCO ends at this point with 'No PCO Control Decision is sent'.
 - 2.3.3. The Timer to Receive Control Notification from PCO might expire and no 'Control Decision from Presentation Customs Office' (IE563) is received, consequently, AES at the SCO-Supervising Customs Office shall record the expiration and take decision upon the release of the goods for Export and the flow ends at this point.
 - 2.4. The SCO-Supervising Customs Office identifies the PCO Control Decision and based on the Decision (whether Controls might be performed at the PCO-Presentation Customs Office), one of the following two cases might occur:
 - 2.4.1. If PCO indicates no Controls to be performed, the AES at the SCO-Supervising Customs Office evaluates SCO decision and if SCO decision recommended pre-release proceeds to process end with 'Goods Can Be Released'. At the case of SCO decision recommended controls, the SCO-Supervising Customs Office shall take the Decision to Release the Goods for Export, thus, the process outcome turns to 'Goods Can Be Released'. In parallel, the process at PCO-Presentation Customs Office ends with 'No Control of the Goods at PCO was performed'.
 - 2.4.2. If PCO indicates Controls to be performed, the process L3-EXP-01-01-03-02-Notify Declarant/Representative for Controls and/or Request Documents is initiated by the AES at the SCO-Supervising Customs Office. At the same time, the Customs Officer at the PCO-Presentation Customs Office registers the Control Result and when the Control Results are recorded in the AES, the PCO informs the SCO-Supervising Customs Office with 'Control Results from Presentation Customs Office' (IE541) and the process ends with 'Control of the Goods at PCO was performed'. Upon control results receipt, the AES at the SCO-Supervising Customs Office records the PCO Control Results and the process ends with 'PCO Control Results Recorded'.
- 3. The SCO's decision refers to Recommendation of controls to PCO. Consequently, the SCO-Supervising Customs Office informs the PCO-Presentation Customs Office with 'Pre-release/Control Notification' (IE540) indicating Controls recommendation.
 - 3.1. The PCO-Presentation Customs Office receives the pre-release/control notification and records the

- pre-release recommendation in AES. Next, PCO-Presentation Customs Office informs the SCO-Supervising Customs Office with a 'Pre-release/Control Acknowledgment' (IE545).
- 3.2. The SCO-Supervising Customs Office received the pre-release/control acknowledgment and as the SCO decision in AES indicated controls recommendation, the Timer to receive Control Notification from PCO is initiated. At the same time, after the dispatch of the 'Pre-release/Control Acknowledgment' (IE545), the AES at the PCO-Presentation Customs Office performs risk analysis and the Customs Officer registers the control decision in AES. Process continues from point 2.3.

Final Situation:

- If the goods can be released for export (as no controls were needed to be performed or no response upon controls at PCO is received) the process at SCO-Supervising Customs Office ends with 'Goods Can Be Released'. At the PCO-Presentation Customs Office, if no response upon controls at PCO is sent, the process ends with 'No PCO Control Decision is sent', whereas if no controls were needed to be performed the process ends with 'No Control of the Goods at PCO was performed'.
- If the Documentary Controls at SCO-Supervising Customs Office indicated release rejection, the movement state is set to 'Not Released for Export'.
- If the controls have been performed at PCO, the process ends at SCO-Supervising Customs Office
 with 'PCO Control Results Recorded' and in the PCO-Presentation Customs Office with 'Control of
 the Goods at PCO was performed'.

Notify Declarant/Representative for Controls and/or Request Documents	Process: L4-EXP- 01-01-03-04
Organisation: National Customs Administration	
Location: Supervising Customs Office	
Constraint:	
D 1.0	

Description:

Under Centralised Clearance, when one of the two following cases occur, the process L4-EXP-01-01-03-04 is initiated, which depicts the notification of Declarant/Representative upon upcoming controls and/or request of documents.

This process has the following start events:

- SCO-Supervising Customs Office decides that documentary controls are required (by the Supervising Customs Office) with the need to request documents.
- PCO-Presentation Customs Office decides to Perform physical controls or other type of controls which may need the physical presence of the Declarant/Representative, and request documents, if necessary.

When AES at the SCO identifies one of the above, it informs the Declarant/Representative with an 'Export Control Decision Notification' (IE560) and the process ends with 'SCO notified Declarant/Representative upon Control Decision'.

Final Situation:

SCO informs Declarant/Representative about the upcoming controls that might be performed and/or request of documents and the process ends with 'SCO notified Declarant/Representative upon Control Decision'.

Register Control Results at Office of Export	Process: 01-01-04	L4-EXP-
Organisation: National Customs Administration		
Location: Customs Office of Export		
Constraint:		

FUNCTIONAL SYSTEM SPECIFICATIONS – AES DOCUMENT - SECTION I A: BUSINESS PROCESS THREADS FOR CORE BUSINESS Page 20/128

Document version 3.30 dated 19/07/2021 Confidentiality: Commission use (CU)

Description:

This process is initiated after the goods have been controlled by the Customs Officer.

The Customs Officer at the Office of Export registers the controls results, AES records the control results and the process ends with outcome 'Control Results Recorded'.

The process which initiated this process can now continue.

Final situation:

• Control Results recorded in AES.

Handle Results of Control and Release Request	Process: 01-01-05	L4-EXP-
Organisation: National Customs Administration		
Location: Customs Office of Export		

Constraint:

Description:

When the 'Register Control Results at Office of Export' process ends with 'Control Results Recorded' as an end event, this L4 process will start.

- 1. This process is triggered if one of the following two events occur:
 - 1.1. Control Results Recorded and the process continues at point 2.
 - 1.2. PCO Control Results Recorded and the process continues at point 2.
- 2. AES identifies if the control results are satisfactory or unsatisfactory and based on the outcome, two cases may occur:
 - 2.1. Control Results are satisfactory, AES records the Declaration Data Control Results and the process ends with outcome 'Goods Can Be Released'.
 - 2.2. Control Results are unsatisfactory as major discrepancies identified, AES doesn't release the goods for exit and the process ends with outcome 'Goods Not to Be Released'.

The process which initiated this process can now continue.

Final Situation:

- Control Results are satisfactory, and the process ends with outcome 'Goods Can Be Released';
- Control Results are unsatisfactory, and the process ends with outcome 'Goods Not to Be Released'.

Do Not Release Goods at Office of Export	Process: L4-EXP- 01-01-07
Organisation: National Customs Administration	-
Location: Customs Office of Export	
Constraint:	
Description:	

Customs Office of Export

1. This process starts when the decision not to release the goods has been reached.

- 2. At this point, a parallel course of events takes place and the following three cases are followed in parallel:
- 2.1. AES notifies the Declarant/Representative of Non Release of Goods for Export via an 'Export No Release' (IE551) message and the process continues at point 3.
 - 2.2. AES identifies if the Declaration contains Excise Goods and based on the outcome, two cases may occur:
 - 2.2.1. Declaration contains Excise Goods, AES notifies MSA of Export of Non Release of Goods via an 'Non-Release for Export Notification to MSA of Export' (IE534) message and the process

continues at point 3.

- 2.2.2. Declaration doesn't contain Excise Goods and the process continues at point 3.
- 2.3. AES identifies if the Declaration concerns Centralised Clearance and based on the outcome, two cases may occur:
 - 2.3.1. Declaration concerns Centralised Clearance, AES notifies the PCO of the Release Rejection of the Goods via an 'Release Rejection Notification' (IE542) message and the process continues at point 3.
 - 2.3.2. Declaration doesn't concern Centralised Clearance and the process continues at point 3.
- 3. Process ends with outcome 'Not Released for Export'.

PCO - Presentation Customs Office

This process starts at the Presentation Customs Office when the 'Release Rejection Notification' (IE542) is received from Customs Office of Export (acting as Supervising Customs Office) at point 2.3.1, AES records the Release Rejection Notification and the movement state changes to 'Not Released for Export'.

The process which initiated this process can now continue.

Final Situation:

• All the involved parties (Declarant/Representative, MSA of Export, PCO) are notified of the release rejection and the movement state remains unchanged to 'Not Released for Export'.

Major Results

R Goods Can Be Released

Organisation: National Customs Administration

Location: Customs Office of Export

The decision to release the goods has been reached.

E_Not Released for Export

Organisation: National Customs Administration

Location: Customs Office of Export

The decision not to release the goods has been reached.

Minor Results

R Export Declaration Rejected

Organisation: National Customs Administration

Location: Customs Office of Export

AES rejects the Export Declaration.

2.6 L4-EXP-01-02-CUSTOMS FORMALITIES AT OFFICE OF EXPORT-RELEASE

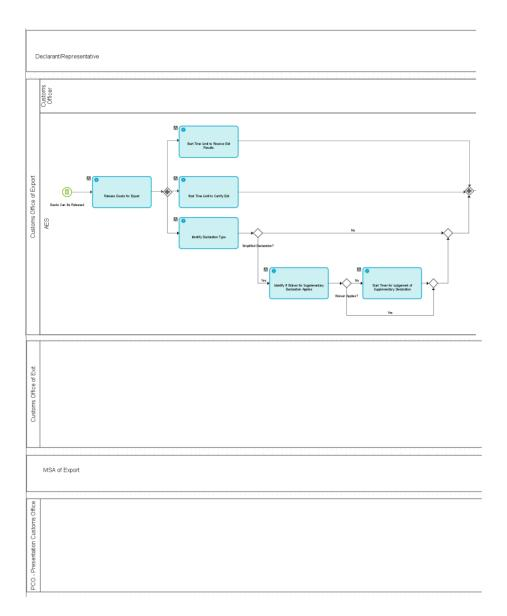


Figure 4: L4-EXP-01-02-Customs Formalities at Office of Export-Release (Part A)

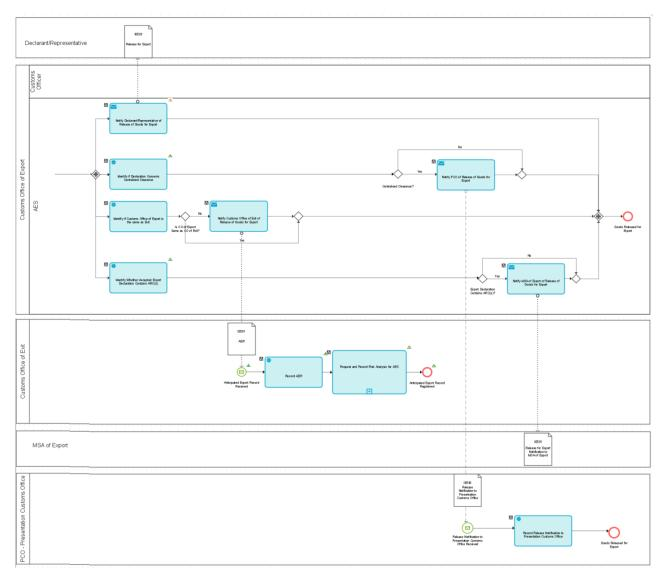


Figure 5: L4-EXP-01-02-Customs Formalities at Office of Export-Release (Part B)

Major Events

E_Goods Can Be Released Organisation: National Customs Administration Location: Customs Office of Export The decision to release the goods has been reached. AES proceeds to the handling of the goods release.

Minor Events

E_Anticipated Export Record
Organisation: National Customs Administration
Location: Customs Office of Exit

E Release Notification to Presentation Customs Office Received **Organisation:** National Customs Administration **Location:** Presentation Customs Office AES at the PCO receives and records the release notification information.

Processes

Customs Formalities at Office of Export-Release	Process: 01-02	L4-EXP-
Organisation: National Customs Administration		
Location: Customs Office of Export, Customs Office of Exit, Presentation Customs O	ffice	
Constraint:		
Description:		

This process starts when the decision to release the goods has been reached. AES releases the goods for export.

At this point, AES starts a timer (90 days) to receive the exit results from the Customs Office of Exit. At the same time, AES starts a timer (150 days) to certify the exit of the goods to the Trader. At the same time, AES identifies the declaration type. One of the following may occur:

- 1. At this point, AES starts a timer (90 days) to receive the exit results from the Customs Office of Exit. At the same time, AES starts a timer (150 days) to certify the exit of the goods to the Trader. At the same time, AES identifies the declaration type. One of the following might occur:
 - 1.1. If it's not a Simplified Declaration the process continues from point 2.
 - 1.2. If it is a Simplified Declaration, AES identifies if waiver for supplementary declaration applies. The following cases might apply and the flow continues from point 2:
 - 1.2.1. If a waiver for supplementary declaration applies, then the process continues.
 - 1.2.2. If a waiver for supplementary declaration doesn't apply, then the 'Timer for Lodgement of Supplementary Declaration' is started. This time limit is set according to the Authorisation for Simplified and Supplementary Declaration.
- 2. Following this, at the same time the following events take place in parallel:
 - 2.1. The release is communicated with 'Release for Export' (IE529) to the Declarant/Representative. The 'Release for Export' (IE529) corresponds always to the current (latest) version of the Export operation data. This means that it contains the amended declaration data (if any) and/or the revised declaration data after a control (if any), completed with the control results of the Office of Export.
 - 2.2. AES checks whether the customs declaration is lodged under the centralised clearance procedure. The following may occur:
 - 2.2.1. If the customs declaration is lodged under the centralised clearance procedure, AES at the Customs Office of Export (acting as Supervising Customs Office) informs the Presentation Customs Office with 'Release Notification to Presentation Customs Office' (IE543). The customs declaration data together with the control results and other relevant information from the Customs Office of Export is sent to the Presentation Customs Office. The Presentation Customs Office records the 'Release Notification to Presentation Customs Office' (IE543) and the flow at PCO ends here with 'Goods Released for Export'.
 - 2.2.2. If not, the process continues from point 3.
 - 2.3. AES identifies whether the Customs Office of Exit is in the same or another Member State. The following may occur:
 - 2.3.1. If the Customs Office of Exit is located in another Member State, AES sends an anticipated export record 'AER' (IE501) to that Customs Office of Exit. Risk analysis result may also be communicated to the Office of Exit for information purposes. At that point, the Customs Office of Exit records the AER and the process 'L4-EXP-01-01-01-02-Request and Record

Risk Analysis for AES' is initiated. Following the completion of this process, the flow at the Customs Office of Exit stops here with the registration of 'AER' (IE501).

- 2.3.2. If not, the process continues from point 3.
- 2.4. AES checks whether the customs declaration contains ARC(s) in order to determine if the declared goods are under excise duty suspension arrangement. The following may occur:
 - 2.4.1. The declaration contains ARC(s). AES sends a copy of the anticipated export record with 'Release for Export Notification to MSA of Export' (IE535) to the EMCS of the Member State of Export.
 - 2.4.2. If not, the process continues from point 3.
- 3. The flow stops and the movement state turns to 'Goods Released for Export'.

Final Situation:

- The movement state turns to 'Goods Released for Export' at the Customs Office of Export.
- The movement state turns to 'Goods Released for Export' at the Presentation Customs Office.
- The process at the Customs Office of Exit ends with "Anticipated Export Record Registered".

Major Results

R_Goods Released for Export

Organisation: National Customs Administration

Location: Customs Office of Export

AES at Customs Office of Export has determined that the goods can be released for export.

R_Goods Released for Export

Organisation: National Customs Administration

Location: Presentation Customs Office

AES at Presentation Customs Office has determined that the goods are released for export.

Minor Results

R Anticipated Export Record Registered

Organisation: National Customs Administration

Location: Customs Office of Exit

The 'AER' data are registered at the AES at the Customs Office of Exit

2.7 L4-EXP-01-04-SUPPLEMENTARY DECLARATION

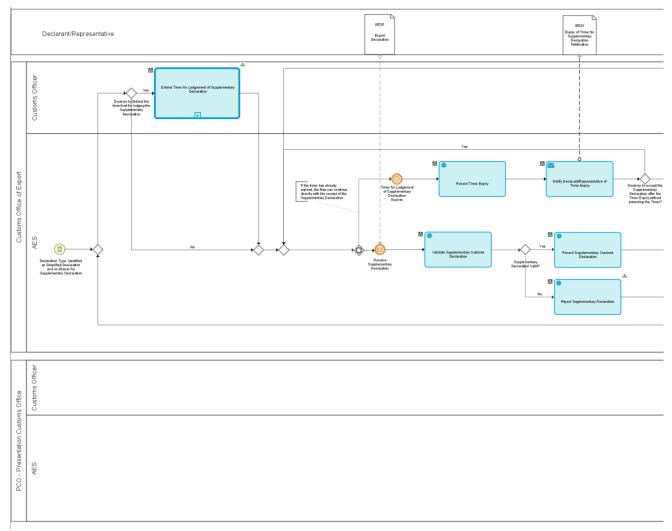


Figure 6: L4-EXP-01-04-Supplementary Declaration (Part A)

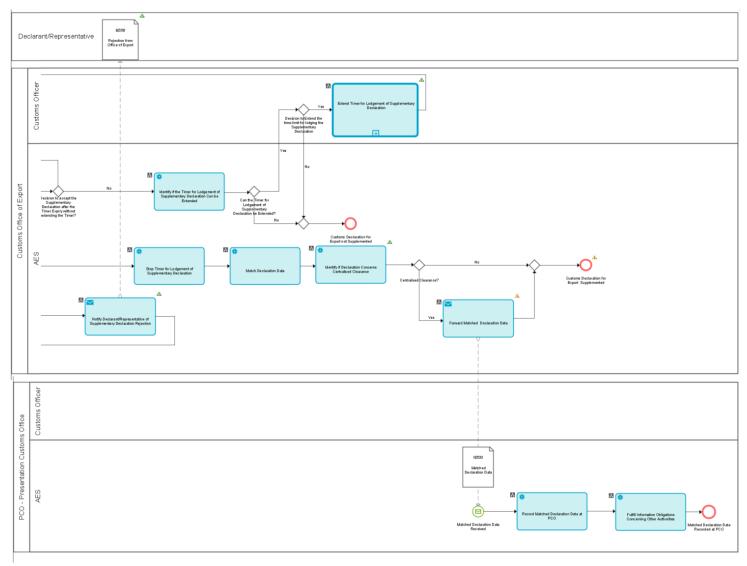


Figure 7: L4-EXP-01-04-Supplementary Declaration (Part B)

Major Events

E_Customs Initiates Simplified Declaration Reconciliation

Organisation: National Customs Administration

Location: Customs Office of Export

If the customs declaration lodged is a simplified declaration and no waiver for supplementary declaration was raised, then AES initiates the process to reconcile its data with data of the supplementary declaration.

Processes

Supplementary Declaration	Process: L4-EXP- 01-04
Organisation: National Customs Administration	
Location: Customs Office of Export	
Constraint:	

Description:

- 1. The 'Export Declaration' (IE515) was lodged as a simplified declaration and no waiver for the supplementary declaration has been received. AES has started a timer for lodgement of the supplementary declaration. One of the following cases is fulfilled:
 - 1.1. The Customs Officer extends the timer prior to its expiration in case of duly justified circumstances and the process L4-EXP-01-04-01 is executed.
 - 1.2. The Customs Officer does not extend the timer prior to its expiration.

No matter if the timer for lodgement of supplementary declaration has been extended or not, the process flow continues as following from point 2.

- 2. One of the following cases is fulfilled:
 - 2.1. AES receives the supplementary declaration from the Declarant/Representative with 'Export Declaration' (IE515) within the pre-set time limit. AES validates the received supplementary customs declaration against the business rules and conditions. If the validation against the business rules and conditions fails, the customs declaration is rejected.
 - 2.1.1. If the supplementary customs declaration is not valid, AES rejects the declaration and informs the Declarant/Representative, indicating the reasons for rejection with 'Rejection from Office of Export' (IE556) The process continues from point 1.
 - 2.1.2. If the supplementary customs declaration is valid, AES records it in the database and stops the timer for lodgement of the supplementary declaration. Next, AES reconciles the data of the simplified and supplementary declaration and then identifies if the supplementary declaration has been lodged under the Centralised Clearance procedure.
 - 2.1.2.1. If yes, then the matched and reconciled declaration data are forwarded to the Presentation Customs Office from the Customs Office of Export (acting as Supervising Customs Office) with 'Matched Data Declaration' (IE533). The Presentation Customs Office AES makes available all the information that should be provided to other authorities for statistical purposes and the process ends.
 - 2.1.2.2. If the supplementary customs declaration has not been lodged under the Centralised Clearance procedure, then the data of the simplified customs declaration and the supplementary declaration have been reconciled and the process ends.
 - 2.2. The time limit for the Trader to lodge the supplementary declaration expires. AES informs the Declarant/Representative that the time limit to lodge the supplementary declaration has expired with 'Expiry of Timer for Supplementary Declaration Notification' (IE531).
 - 2.2.1. If AES receives the supplementary declaration from the Declarant/Representative with 'Export Declaration' (IE515) after the expiration of the timer then the flow continues from point 2.1.
 - 2.2.2. If AES does not receive the supplementary declaration from the Declarant/Representative 'Export Declaration' (IE515) after the expiration of the timer then AES checks if the timer for lodgement of supplementary declaration can be extended.
 - 2.2.2.1. If AES has determined that the timer for lodgement of supplementary declaration can be

extended, then the Customs Officer will have to register his/her decision to extend or not the time limit for lodging a supplementary declaration.

- 2.2.2.1.1. If the Customs Officer decided to extend the timer, the process L4-EXP-01-04-01 is executed and the flow continues from point 2.
- 2.2.2.1.2. If the Customs Officer decided not to extend the timer for lodgement of supplementary declaration, then a customs office intervention is required, after the timer is expired.
- 2.2.2.2. If AES has determined that the timer for lodgement of supplementary declaration cannot be extended, then a customs office intervention is required, after the timer is expired.

Final situation:

- The data of the simplified customs declaration and the supplementary declaration are reconciled. The timer for lodging the supplementary declaration is stopped.
- The data of the simplified and supplementary declarations have been reconciled, and a customs office intervention is required.

Extend Timer for Lodgement of Supplementary Declaration Process: L4-EXP-01-04-01

Organisation: National Customs Administration

Location: Customs Office of Export

Description:

This process starts when the Customs Officer decides to extend the time for lodgement of supplementary declaration.

The Customs Officer must also define the start date and the time limit for the Trader to lodge the supplementary declaration.

AES records the extension of the time for lodgement of supplementary declaration and then informs the Trader that the time limit to lodge the supplementary declaration has been extended with 'Expiry of Timer for Supplementary Declaration Notification' (IE531).

Final situation:

• The timer for lodgement of supplementary declaration extended and the Declarant/Representative was informed accordingly.

Major Results

R_Export Declaration Supplemented

Organisation: National Customs Administration

Location: Customs Office of Export

The data of the simplified customs declaration and the supplementary declaration have been reconciled.

R_Export Declaration not Supplemented

Organisation: National Customs Administration

Location: Customs Office of Export

The data of the simplified customs declaration and the supplementary declaration have not been reconciled.

R_Matched Declaration Data Recorded at PCO

Organisation: National Customs Administration

Location: Presentation Customs Office

The matched declaration data have been recorded at PCO.

2.8 L4-EXP-01-05-AMENDMENT OF THE EXPORT DECLARATION

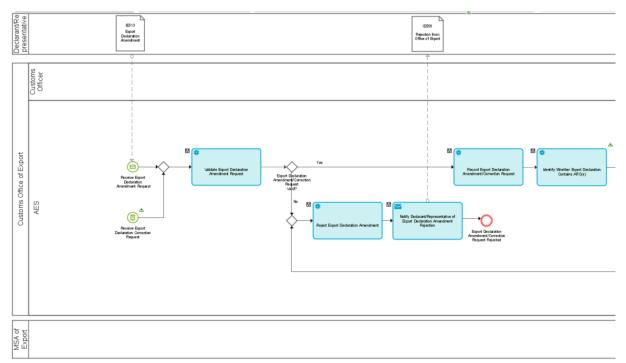


Figure 8: L4-EXP-01-05-Amendment of the Export Declaration (Part A)

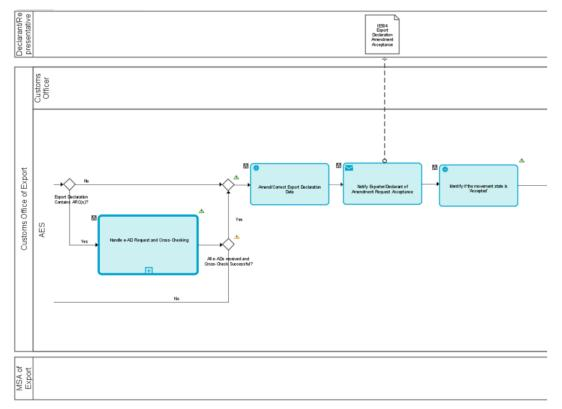


Figure 9: L4-EXP-01-05-Amendment of the Export Declaration (Part B)

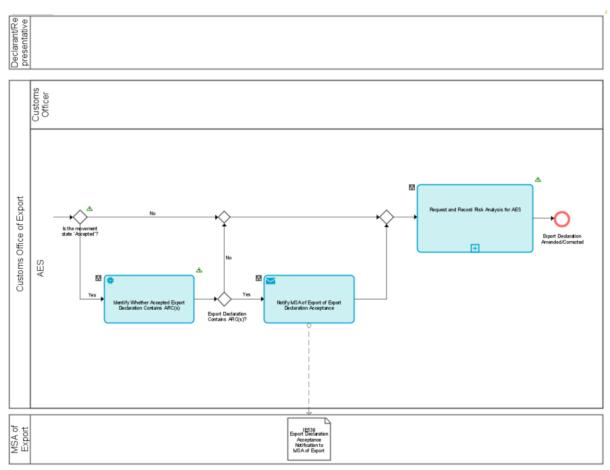


Figure 10: L4-EXP-01-05-Amendment of the Export Declaration (Part C)

Major Events

E_Exporter submits an amendment request

Organisation: Declarant/Representative

Location: Premises of the Declarant/Representative or Customs Office of Export

AES at the Customs Office of Export receives a customs declaration amendment request from the Declarant/Representative.

E_Exporter submits a correction request

Organisation: Declarant/Representative

Location: Premises of the Declarant/Representative or Customs Office of Export

AES at the Customs Office of Export receives a customs declaration correction request from the Declarant/Representative.

Processes

Amendment of the Export Declaration	Process:	L4-EXP-
	01-05	

Organisation: National Customs Administration

Location: Customs Office of Export

Constraint:

This process is only used if an amendment request (IE513) is received.

Amendment concerns to a still accepted declaration, meanwhile correction can be carried out for pre-lodged declaration only. In both cases the relevant message is the same - IE513.

The amendment request must be sent to the Office of Export or - if national provisions provide for - to another Office which is located in the same Member State as the previously declared Office of Export.

The amendment request can only be sent by the Declarant/Representative having sent the initial declaration.

An amendment request may concern the creation, modification or deletion of data within a declaration. A cancellation of an entire declaration is not to be regarded as an amendment.

Only one declaration amendment request can be processed at a time.

While a declaration amendment request is processed, there can be no other declaration amendment request.

There is no limit of amendment requests on a specific declaration while it is under 'Accepted' state.

Description:

This process starts when an amendment/correction request with 'Export Declaration Amendment' (IE513) is submitted to the Customs Office of Export. For this purpose, there are two starting conditions for this process, as follows:

- Receive Export Declaration Amendment Request;
- Receive Export Declaration Correction Request.

When one of the above conditions is met in AES, the flow continues as per the following:

AES validates the 'Export Declaration Amendment' (IE513) message. The IE513 message contains all values of the original declaration altered with the requested amendments. At this point one of the following cases may occur:

- 1. If the Export Declaration Amendment Request is valid, AES at the Customs Office of Export records the request and identifies if the Declaration contains ARC(s). At this point, one of the following may occur:
 - 1.1. If the Export Declaration contains ARC(s), the process 'L4-EXP-01-01-01-01-Handle e-AD Request and Cross-Checking' is initiated. Following the completion of this process, one of the

following may occur:

- 1.1.1. If all e-ADs were received and the Cross-Check result is successful, AES proceeds with the amendment of the data of the Export Declaration and notifies the Declarant/ Representative on the acceptance of the Amendment of the Export Declaration via an 'Export Declaration Amendment Acceptance' (IE504). At this point, the system checks if the state of the movement is 'Accepted'. One of the following may occur:
 - 1.1.1.1. If the movement state is 'Accepted', AES at the Customs Office of Export notifies the EMCS in the MSA of Export on the Export Declaration Amendment Acceptance via an (IE539) 'Export Declaration Acceptance Notification to MSA of Export'. The flow continues with the initiation of the process 'L4-EXP-01-01-02-Request and Record Risk Analysis'. After the completion of this process, the flow stops there.
 - 1.1.1.2. If the movement state is not 'Accepted', the flow continues with the initiation of the process 'L4-EXP-01-01-02-Request and Record Risk Analysis'. After the completion of this process, the flow stops there.
- 1.1.2. If the Cross-Check result was negative or the e-AD was rejected, the flow continues from point 2.
- 1.2. If the Declaration does not contain ARC(s), the system continues with the amendment of the Export Declaration data and notifies the Declarant/ Representative on the acceptance of the Amendment of the Export Declaration via an 'Export Declaration Amendment Acceptance' (IE504). The flow continues with the initiation of the process 'L4-EXP-01-01-01-02-Request and Record Risk Analysis'. After the completion of this process, the flow stops here.
- 2. If the Export Declaration Amendment Request is not valid or the handling of e-AD failed, AES records the Declaration Amendment Request Rejection and notifies the Declarant/ Representative via a 'Rejection from Office of Export' (IE556) message. The flow stops here.

Final Situation:

- The Export Declaration Correction/Amendment Request can be Rejected by AES at the Customs Office of Export;
- The Export Declaration Correction/Amendment Request can be Accepted by AES at the Customs Office of Export.

Major Results

R_Amendment/Correction accepted by Office of Export

Organisation: National Customs Administration

Location: Premises of the Declarant/Representative or Customs Office of Export

The amendment/correction request has been accepted and the export declaration has been amended/corrected.

R_Amendment/Correction rejected by Office of Export

Organisation: National Customs Administration

Location: Premises of the Declarant/Representative or Customs Office of Export

Customs declaration amendment/correction request is rejected by the Customs Office of Export.

2.9 L4-EXP-01-07-CUSTOMS FORMALITIES AT OFFICE(S) OF EXIT-PROCESS EXIT

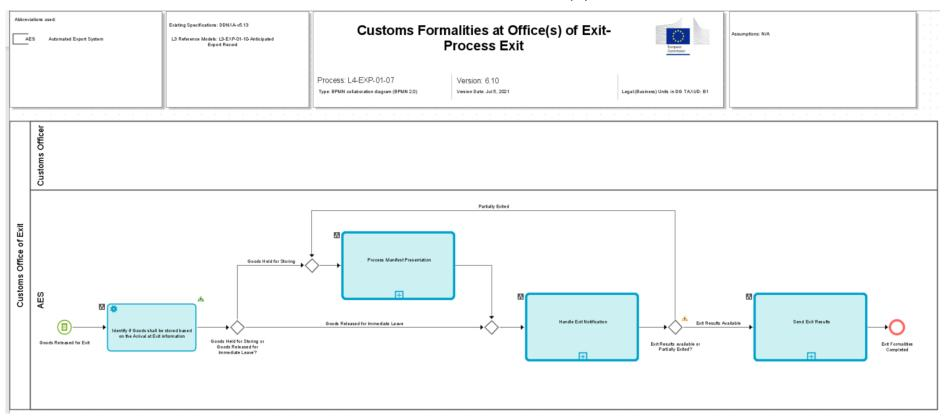


Figure 11: L4-EXP-01-07-Customs Formalities at Office(s) of Exit-Process Exit

E_Goods Released for Export
Organisation: National Customs Administration
Location: Customs Office of Exit
AES has determined that the goods can be released for exit.

Processes

Customs Formalities at Office(s) of Exit-Process Exit	Proces 01-07	ss: L4-EXP-
Organisation: National Customs Administration		
Location: Customs Office of Exit		
Constraint:		

Description:

When the 'Exit Release Notification' (IE525) has been communicated to the Trader at Exit and the end result of L4-EXP-01-21-Customs Formalities at Office(s) of Exit-Handle Controls and Release of Goods has ended with 'Goods Released for Exit', the process L4-EXP-01-07-Customs Formalities at Office(s) of Exit-Process Exit will be initiated.

- 1. AES at the Customs Office of Exit identifies whether the Goods were released for immediate leave or were stored. One of the following cases might occur:
 - 1.1. If the goods were released for immediate leave, i.e. the movement state is 'Goods Released for Immediate Leave', the process will continue directly to L4-EXP-01-07-02-Handle Exit Notification. Process continues from point 3.
 - 1.2. If the goods were held for storing, i.e. the movement state is 'Goods Held for Storing', the L4-EXP-01-07-01-Process Manifest Presentation will be initiated. Process continues from point 2.
- 2. In the L4-EXP-01-07-01-Process Manifest Presentation, a successful validation of the received Manifest Presentation (IE547) by AES shall follow. If the received 'Manifest Presentation' (IE547) is invalid, AES loops back waiting for a new 'Manifest Presentation' (IE547) and informs the Trader at Exit about the negative results of the validation with 'Manifest Validation' (IE548). At any case, in the end the manifest presentation shall be accepted.
- 3. The Exit Information is provided successfully at the Customs Office of Exit in the L4-EXP-01-07-02-Handle Exit Notification. If the 'Exit Notification' (IE590) is invalid then AES loops back and waits for a new 'Exit Notification' (IE590). In all other cases, AES Records the Exit Notification. One of the following two might occur:
 - 3.1. The process L4-EXP-01-07-02-Handle Exit Notification ends with 'Exit Results Available' in case of Total Exit information available and continues with L4-EXP-01-07-03-Send Exit Results (point 4).
 - 3.2. The process L4-EXP-01-07-02-Handle Exit Notification ends with the movement state at the Customs Office of Exit changing to 'Partially exited' in case partial exit is concerned. The process goes back to point 2 with an arrival of a new 'Manifest Presentation' (IE547).
- 4. The process continues with the initiation of L4-EXP-01-07-03-Send Exit Results, where the Exit Results are sent to the Customs Office of Export and it reaches the final movement state 'Exited'. The process ends with 'Exit Formalities are Completed'.

Final Situation:

• The Exit Formalities are Completed.

Process Manifest Presentation	Process: 01-07-01	L4-EXP-
Organisation: National Customs Administration		
Location: Customs Office of Exit	-	

Constraint:

National variants are possible depending on the local organisations.

It must be possible to receive and process amendments of the presented manifest (i.e. mainly reduction of the cargo, and/or its increase).

Description:

AES determined that the goods can be released for Exit in process L4-EXP-01-21-Customs Formalities at Office(s) of Exit-Handle Controls and Release of Goods. The following start events may initiate the L4-EXP-01-07-01 Process Manifest Presentation model:

- 'Goods Held for Storing' start event shall be used the first time a 'Manifest Presentation' (IE547) is about to be received. AES identified that 'Goods Held for Storing' based on the information provided on arrival at exit. This state was reached after communication of 'Export Release Notification' (IE525) to the Trader at Exit.
- 'Receive Manifest Presentation in 'Partially Exited' state' start event shall be used all the following times a 'Manifest Presentation' (IE547) is about to be received, while the movement is under state 'Partially Exited'. This state change has occurred after the first 'Exit Notification' (IE590) is sent to the Trader at Exit at L4-EXP-01-07-02 Handle Exit Notification.

Thus, either a 'Manifest Presentation' (IE547) will be received while movement state is 'Goods Held for Storing' or while movement state is 'Partially Exited'.

- 1. The manifest covering the goods of the export declaration is submitted via electronic means to the actual Customs Office of Exit and is registered there after validation. The validation process can be a completely automatic process. AES validates the submitted manifest against the business rules and conditions.
 - 1.1. If the manifest presentation is invalid, AES rejects the submitted 'Manifest Presentation' (IE547) and notifies with 'Manifest Validation' (IE548) the Trader at Exit that the presentation is invalid with the reasons of the rejection. The movement state at the actual Customs Office of Exit remains is. AES continues to wait for a valid manifest presentation and the flow continues from point 1.
 - 1.2. If the manifest presentation is valid, AES records the total or partial intended leave with the given means of transport and the goods covered by the export declaration. Then, one of the following occur:
 - 1.2.1. If the manifest presentation covers only a part of the export declaration, the movement state shall change to 'Goods Released for Immediate Leave (Partial)'. At the next time(s) that the L4-EXP-01-07-01 Process Manifest Presentation model will be initiated (loop modelled in the L4-EXP-01-07-Customs Formalities at Office(s) of Exit-Process Exit) for the following Manifest(s), the state upon a valid receipt of a 'Manifest Presentation' (IE547) shall change to 'Partially Exited'.
 - 1.2.2. If the manifest presentation received covers the whole export declaration and this manifest is considered a valid one, then the goods are ready to immediately leave the Union and the movement state turns to 'Goods Released for Immediate Leave'.
- 2. The Trader at Exit is notified consequently (IE548) and the process ends with 'Manifest Presentation Accepted' at this point. The process which initiated this process might continue.

Final situation:

• The 'Manifest Presentation is Accepted' and the movement state has been changed to either 'Goods released for Immediate Leave' in case of manifest presentation covering the whole export declaration or to 'Partially Exited' in case of manifest presentation covers a part of the whole export declaration.

Handle Exit Notification	Process: 01-07-02	L4-EXP-
Organisation: National Customs Administration		
Location: Customs Office of Exit		
Constraint:		

Description:

This process is initiated in one of the following cases:

- When AES determined that the goods can be released for Exit in process L4-EXP-01-21-Customs Formalities at Office(s) of Exit-Handle Controls and Release of Goods and the state is 'Goods Released for Immediate Leave' and the following L4-EXP-01-07-Customs Formalities at Office(s) of Exit-Process Arrival is initiated.
- When a manifest presentation is accepted in L4-EXP-01-07-01-Process Manifest Presentation.
- 1. At both cases, one of the following cases is fulfilled:
 - 1.1. The actual Office of Exit is notified with an 'Exit Notification' (IE590) by the Trader at Exit that the goods have left, either on the basis of the export document (MRN) or on the basis of the manifest linked to a given means of transport.
 - 1.1.1. The process continues with the validation of the received 'Exit Notification' (IE590) by AES.
 - 1.1.1.1 If the received 'Exit Notification' (IE590) is invalid, AES notifies Trader at Exit of Exit Notification rejection and flow loops back waiting for a new 'Exit Notification' (IE590). Process continues from Point 1.
 - 1.1.1.2. If the received Exit Notification is valid, based on the export document MRN or on the MRNs/item numbers referred to in the manifest, AES records the actual exit of the goods from the Union. Total exit leads to movement state change to 'Exited' or, where the case occurs, the partial exit is recorded and movement state change or remains (in case of multiple manifests) to 'Partially Exited'.
 - 1.2. AES receives the Exit Information that is available through the Commercial or Port or Transport System linked to the export document (MRN). Based on the received information MRN or on the MRNs/item numbers referred to in the manifest, AES records the actual exit of the goods from the Union. Total exit leads to movement state change to 'Exited' or, where the case occurs, the partial exit is recorded and movement state change or remains (in case of multiple manifests) to 'Partially Exited'.
- 2. AES identifies whether the Exit Information available at this point covers the whole movement, which leads to 'Exit Results Available' process end. If not, the process is finalised with 'Partially Exited' process end. At any case, the process which initiated this process might continue.

For each Export operation for which the movement state is set to 'Exited', the Customs Office of Exit sends an 'Exit Results' message (IE518) to the Customs Office of Export (see process L4-EXP-01-07-03-Send Exit Results). Otherwise, in case of 'Partially Exited' state, the Customs Office of Exit expects a new 'Manifest Presentation' (IE547) from the Trader at Exit (see process L4-EXP-01-07-01-Process Manifest Presentation).

Final situation:

- The goods covered by an export operation have left the Union totally, the movement state has turned to 'Exited' and the 'Exit Results are Available' to be sent.
- The goods covered by an export operation have left the Union partially, the movement state is set to 'Partially exited'. Partial exit is the procedure, where the whole consignment is in one location and is partially exited via manifest presentations.

Send Exit Results
Process: L4-EXP01-07-03

Organisation: National Customs Administration

Location: Customs Office of Exit

Constraint:

Description:

This process starts when 'Exit Results Available' in L4-EXP-01-07-02-Handle Exit Notification. This can occur either when all the goods have exited from the Customs Office of Exit under the supervision of a competent Customs Officer or when the whole Exit information is made available about all the goods that have exited the customs territory for a specific movement ('Exit Notification' (IE590) received from the Trader at Exit or Exit Information available through Commercial or Port or Transport System).

If the Customs Office of Export is not the same as the Customs Office of Exit, AES in the Customs Office of Exit informs the Customs Office of Export of the 'Exit Results' (IE518), the exit formalities are completed and the process ends at this point. The process which initiated this process might continue.

Final situation:

• The Customs Office of Exit informs the Customs Office of Export of the 'Exit Results' (IE518) and the Exit Formalities are completed.

Major Results

R_Exit Formalities Completed
Organisation: National Customs Administration
Location: Customs Office of Exit
Since the Customs office of Exit is appropriate, the exit results are sent to the Customs Office of Export.

2.10 L4-EXP-01-08-ENQUIRY PROCEDURE

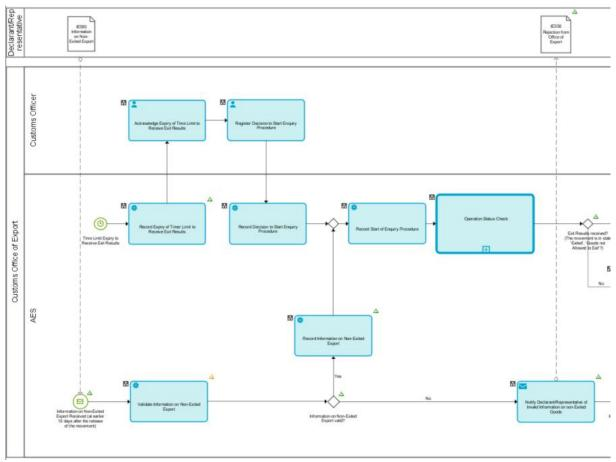


Figure 12: L4-EXP-01-08-Enquiry Procedure (Part A)

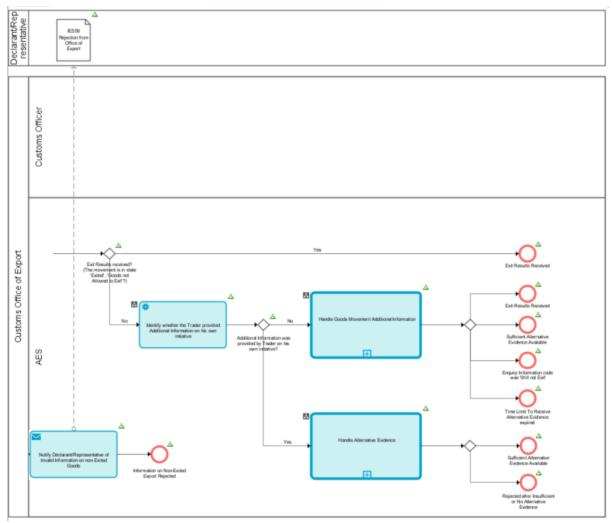


Figure 13: L4-EXP-01-08-Enquiry Procedure (Part B)

E_Expiry of Time Limit to Receive Exit Results

Organisation: National Customs Administration

Location: Customs Office of Export

The time allotted for the receipt of the exit confirmation has expired. This time-out indicates that Enquiry Procedure may be initiated. The value of this 'timer' may be manually adjusted by a Customs Officer, where necessary. When the exit confirmation is received from the Office of Exit, or when the export operation is cancelled, the timer is stopped.

E_Information on Non-Exited Export Received (at earlier 10 days after the release of the movement)

Organisation: National Customs Administration

Location: Customs Office of Export

The Trader sends on his own initiative an 'Information on Non-Exited Export' (IE583) message to AES at the Customs Office of Export for communicating the exit of the goods. The Trader can send this message at earlier 10 days after the release of the movement.

Processes

Enquiry Procedure	Process: 01-08	L4-EXP-
Organisation: National Customs Administration		
Location: Customs Office of Export		
Constraint:		

Description:

The process of Enquiry procedure may be initiated in two possible ways with two start events:

- Time Limit Expiry to Receive Exit Results;
- Information on Non-Exited Export Received (at earlier 10 days after the release of the movement).

When AES at the Customs Office of Export identifies one of the above, the following cases might occur:

- 1. The time limit to receive Exit Results expires after 90 days following the release of the goods and AES at the Customs Office of Export records this time limit expiration. Following this, the Customs Officer acknowledges the time limit expiration and registers the decision to initiate the Enquiry Procedure. At this point, the flow of the 1st case merges with the case of 2.1 and both flows continue similarly. Subsequently, AES records the initiation of the Enquiry Procedure. Following this, the 'L4-EXP-01-17-Operation Status Check' process is executed. After the execution of the operation status check mechanism, at this point, AES checks whether the Exit Results were sent to the Customs Office of Export. The two following cases may occur:
 - 1.1. The Exit Results have been received by the Customs Office of Export. The process ends here. The process that has called the Enquiry Procedure process can now continue.
 - 1.2. The Exit Results have not been received by the Customs Office of Export. At this point, AES at the Customs Office of Export identifies whether the Trader provided on his own initiative Additional Information regarding the movement. The following cases may occur:
 - 1.2.1. If the Trader did not provide on his own initiative Additional Information regarding the movement of the goods via an 'Information on Non-Exited Export' (IE583), meaning that the Enquiry Procedure was initiated by the Customs Officer due to the expiry of the time limit to Receive Exit Results, the process L4-EXP-01-27-Handle Goods Movement Additional Information is initiated. Upon the execution of this process, the flow stops here and one of the following might have occurred:
 - 1.2.1.1. The 'Exit Results' (IE518) have been received at the Customs Office of Export;
 - 1.2.1.2. Sufficient Alternative Evidence is available at the Customs Office of Export and thus can certify the exit of the goods;
 - 1.2.1.3. Enquiry Information Code submitted in the 'Information on Non-Exited Export' (IE583) by the Trader was 'Will not Exit';
 - 1.2.1.4. The time limit to Receive Alternative Evidence has expired.
 - 1.2.2. If the Trader provided additional information on the movement of the goods on his own initiative via an 'Information on Non-Exited Export' (IE583), the process 'L4-EXP-01-08-04-Handle Alternative Evidence' is initiated. Upon the execution of this process, the flow stops here and one of the following might occur:
 - 1.2.2.1. Sufficient Alternative Evidence is available at the Customs Office of Export and thus can certify the exit of the goods;
 - 1.2.2.2. The provided Alternative Evidence was found insufficient or no alternative evidence was provided.
- 2. The Trader sends on his own initiative 'Information on Non-Exited Export' (IE583) to AES at the Customs Office of Export. AES validates the received 'Information on Non-Exited Export' (IE583) message. The two following cases may occur:
 - 2.1. The validation of the received 'Information on Non-Exited Export' (IE583) is successful and AES records the IE583 and the flow continues from point 1, from the point when the AES records the initiation of the Enquiry Procedure.
 - 2.2. The validation of the received 'Information on Non-Exited Export' (IE583) is not successful. AES at the Customs Office of Export notifies the Declarant/ Representative with a 'Rejection from Office of Export' (IE556). The flow stops at this point.

Final Situation:

- The Trader has sent on his own initiative an 'Information on Non-Exited Export' (IE583) message which was validated and found invalid by AES at the Customs Office of Export. The 'Information on Non-Exited Export' (IE583) message is rejected;
- Following the Operation Status Check mechanism execution, the exit results are available at the Customs Office of Export;
- Sufficient Alternative Evidence is available at the Customs Office of Export, thus the exit of the goods can be certified;
- The Enquiry Information Code mentioned in the 'Information on Non-Exited Export' (IE583) message sent by the Trader is 'Will not Exit';
- The time limit to receive Alternative Evidence has expired;
- The Trader has provided on his own initiative sufficient alternative evidence which is available at the Customs Office of Export so as to be able to certify the exit of the goods;
- The Trader on his own initiative has either provided alternative evidence which was found insufficient by the Customs Officer or did not provide alternative evidence while indicating that the goods had already exited.

Handle Alternative Evidence Provided by the Trader on his own Initiative	Process: 01-08-04	L4-EXP-
Organisation: National Customs Administration		
Location: Customs Office of Export		
Constraint:		

Description:

The process starts with the following start event:

• Enquiry Procedure was initiated by Trader and Exit Results have not been received (The movement is in state other than 'Exited', 'Goods not Allowed to Exit').

When AES at the Customs Office of Export identifies the above, the following occurs:

AES identifies the Enquiry Information Code declared in 'Information on Non-Exited Export' (IE583). Based on the identified Enquiry Information Code, the following may occur:

- 1. The Enquiry Information Code is 'Exited-Alternative Evidence'. The Customs Officer registers the decision on Alternative Evidence. AES records the decision on Alternative Evidence. At this point, the following may occur:
 - 1.1 The provided Alternative Evidence is considered sufficient. The flow stops at this point. The initial process that called this process can now resume.
 - 1.2 The provided Alternative Evidence is considered insufficient (or for the case of point 2 no alternative evidence was provided). AES at the Customs Office of Export notifies the Declarant/Representative via an 'Rejection from Office of Export' (IE556) message. The flow stops at this point. The parent process that initiated this process can now resume.
- 2. The Enquiry Information Code is 'Exited- No Alternative Evidence'. The flow continues from point 1.2.

Final situation:

- The Alternative Evidence provided by the Trader is considered sufficient;
- The Alternative Evidence provided by the Trader is considered insufficient or no alternative evidence at all was provided.

Extend Time Limit to Receive Alternative Evidence Process: L4-EXP-01-08-05

Organisation: National Customs Administration

Location: Customs Office of Exit

Constraint:

Description:

The process starts as follows:

• Decision to Extend the Time Limit to receive Alternative Evidence.

When AES identifies the above, the following occurs:

The Customs Officer has decided to extend the time limit to Receive Alternative Evidence. The Customs Officer registers the decision to extend the time limit to Receive Alternative Evidence, AES records this decision and the flow stops at this point. The time limit to Receive Alternative Evidence is extended and the initial process that called this process may now resume.

Final Situation:

• Time Limit to Receive Alternative Evidence is extended.

Major Results

R Exit Results Received

Organisation: National Customs Administration

Location: Customs Office of Export

AES at the Customs Office of Export has received the Exit Results from the Customs Office of Exit. This result is applicable for both the case of reception of exit results after the operation status check mechanism and also the reception of the exit results while the handling of additional information provided by the Trader is ongoing.

R_Sufficient Alternative Evidence is Available

Organisation: National Customs Administration

Location: Customs Office of Export

The provided alternative evidence is considered sufficient in order to confirm the exit of the goods. This result is applicable for both the case of initiation of the process of Enquiry Procedure due to the expiry of the time limit to receive exit results but also the case in which the Trader has provided information on the movement on his own initiative.

R_Enquiry Information Code is 'Will not Exit'

Organisation: National Customs Administration

Location: Customs Office of Export

The Declarant/Representative informed the Customs Office of Export that the goods will not exit the Customs Territory of the Union.

R_Rejected after Insufficient or no Alternative Evidence

Organisation: National Customs Administration

Location: Customs Office of Exit

The Declarant/Representative informed the Customs Office of Export that the goods will not exit the Customs Territory of the Union.

R_Information on Non-Exited Export Rejected

Organisation: National Customs Administration

Location: Customs Office of Export

AES at the Customs Office of Export rejects the Information on Non-Exited Export received by the Trader.

2.11 L4-EXP-01-16-OPERATION INFORMATION QUERY

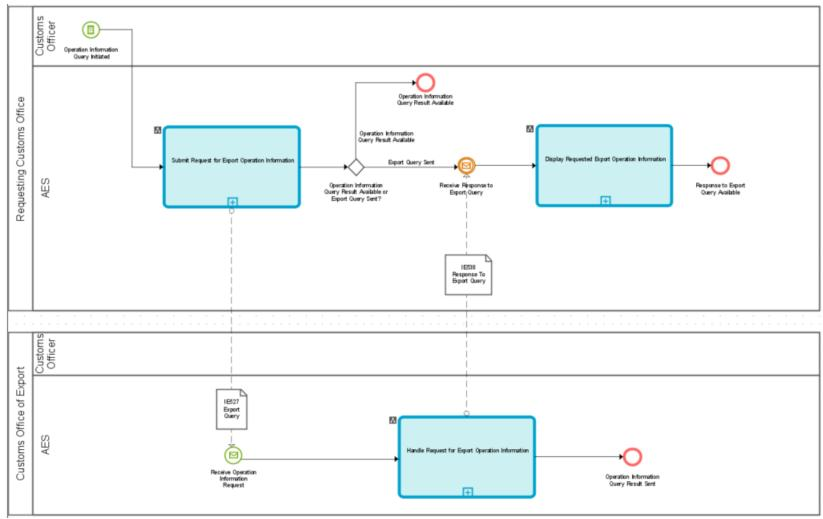


Figure 14: L4-EXP-01-16-Operation Information Query

E_Customs Officer requests export operation information

Organisation: National Customs Administration

Location: Any Customs Office connected to AES

A Customs Officer with an appropriate level of authorisation and access to AES at any Customs Office, requests the export operation information for an export with a given MRN.

Minor Events

E_Receive Operation Information Request
Organisation: National Customs Administration
Location: Customs Office of Export
This event indicates that the operation information request is received.

Processes

Operation Information Query	Process: L4-EXP- 01-16
Organisation: National Customs Administration	
Location: Requesting Customs Office	
Constraint:	
Descriptions	

Description:

The operation information query process is initiated by a Customs Officer at the requesting office.

The process L4-EXP-01-16-01 is executed where the Customs Officer registers his/her operation information query by submitting an MRN in AES. One of the following cases is fulfilled:

- 1. The requested information is available in AES. In this case the Requesting Customs Office retrieves the information and the process ends at this point.
- 2. The requested information is not available. AES at the requesting customs office sends an operation information request with 'Export Query' (IE527). The requested customs office (Customs Office of Export) receives the 'Export Query' (IE527) and attempts to retrieve the information to respond to the query. The process L4-EXP-01-16-02 Handle Request for Export Operation Information is executed. The Customs Office of Export sends either a positive 'Response To Export Query' (IE538) with the requested data or a negative export query response if the requested data for the specific MRN is not known. AES at the requesting customs office records this response and the process L4-EXP-01-16-03 Display Requested Export Operation Information is executed. The received data is displayed to the Customs Officer and the process ends when the operation information query result (either positive or negative) is available at the requesting customs office.

Final situation:

- The Operation Information Query Result sent by the Customs Office of Export.
- The Operation Information Query Result received by the Requesting Customs Office.

Submit Request for Export Operation Information	Process: L4-EXP- 01-16-01
Organisation: National Customs Administration	
Location: Requesting Customs Office	
Constraint:	
Description:	

The process starts with the Customs Officer from any customs office to register a request for export operation information based on a given MRN to AES.

AES records the operation information query and then identifies if the requesting information is available. One of the following cases is fulfilled:

- 1. The export operation information is available at the office where the request is submitted. AES displays the information to the Customs Officer immediately and the process ends at this point.
- 2. The export operation information is not available at the Office where the request is submitted. AES notifies the Customs Officer that the information is not available and automatically sends a 'Export Query' (IE527) to the Country of Export and the process ends at this point.

Final situation:

- The export operation information is available and is displayed to the Customs Officer.
- A request for export operation information is submitted to the Country of Export.

Handle Request for Export Operation Information	Process: L4 01-16-02	4-EXP-
Organisation: National Customs Administration		
Location: Customs Office of Export		
Constraint:		

Description:

The process starts when the Customs Office of Export receives an 'Export Query' (IE527) from a Customs Office. AES records the request and identifies if the export operation information for the requested MRN is

- 1. If the operation information is available the AES retrieves this information and sends a positive 'Response to Export Query' (IE538) to the requesting Customs Office and the process ends at this point.
- 2. If the operation information is not available, the AES sends a negative 'Response to Export Ouery' (IE538) to the requesting customs office that contains the reason for not providing the movement details (e.g. unknown MRN).

Final situation:

A positive/negative 'Response to Export Query' (IE538) is sent by the Customs Office of Export to the Requesting Customs Office.

Display Requested Export Operation Information	Process: L4-EXP- 01-16-03
Organisation: National Customs Administration	
Location: Requesting Customs Office	
Constraint:	
Description:	

The process starts when the Requesting Customs Office receives either a positive or a negative 'Response to Export Query'(IE538). AES records the response and displays either the received information that was available or the reasons for not providing the requested information and the process ends at this point.

Final situation:

The response to export query (positive/negative) is provided to the Requesting Customs Office.

Major Results

R_ Response to Export Query Available

Organisation: National Customs Administration

Location: Any Customs Office connected to AES (the requesting Office)

This event indicates that the operation information query result is available.

R_ Operation Information Query Result Available

Organisation: National Customs Administration

Location: Any Customs Office connected to AES (the requesting Office)

This event indicates that the operation information query result is available.

Minor Results

R_Operation Information Query Result Sent

Organisation: National Customs Administration

Location: Any Customs Office connected to AES (the requesting Office)

This event indicates that the operation information query result is sent.

2.12 L4-EXP-01-17-OPERATION STATUS CHECK

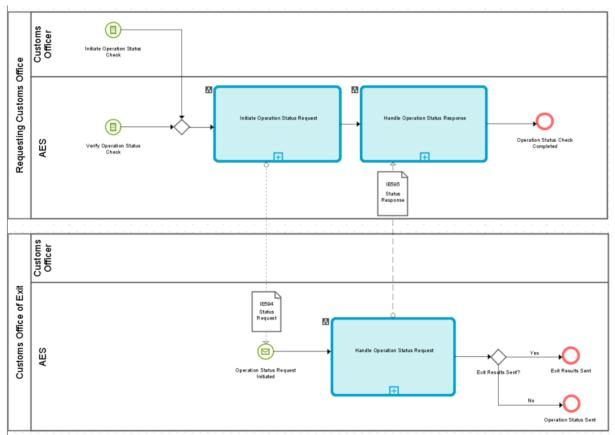


Figure 15: L4-EXP-01-17-Operation Status Check

E_Customs Initiated Operation Status Check

Organisation: National Customs Administration

Location: Requesting Customs Office

A Competent Customs Officer at the Requesting Customs Office initiates the operation status check.

E Operation Status to Be Verified

Organisation: National Customs Administration

Location: Requesting Customs Office

The operation status check is initiated either by the enquiry procedure, or the invalidation of export declaration processes.

Minor Events

E Operation Status Request Initiated

Organisation: National Customs Administration

Location: Customs Office of Exit

The Customs Office of Exit receives a status request (IE594) for an export operation identified by a specific MRN.

Processes

Operation Status Check	Process:	L4-EXP-
	01-17	

Organisation: National Customs Administration

Location: Requesting Customs Office

Constraint:

Description:

The Operation Status Check process is initiated either by the Customs Officer or by the Enquiry Procedure or by the Invalidation processes. The Requesting Customs Office requests the status from the Customs Office of Exit by means of a 'Status Request' (IE594). The Customs Office of Exit handles the Operation Status Check. The Requesting Customs Office receives the 'Status Response' (IE595) and if there are available 'Exit Results' (IE518), this information should be also resent from the Customs Office of Exit. The movement state is up to date. The Exit Results, if received, are recorded and the process ends at this point.

Final situation:

• The movement state is up to date.

Initiate Operation Status Request Process: L4-EXP-01-17-01

Organisation: National Customs Administration

Location: Requesting Customs Office

Constraint:

Description:

The process is initiated either by the Customs Officer or by the Enquiry Procedure or by the Invalidation. The Customs Officer must register his/her Operation Status Request.

The Requesting Customs Office requests the status from the Customs Office of Exit by means of a 'Status

Request' (IE594). The process ends at this point and the process which initiated this process can now continue.

Final situation:

• AES sends the operations 'Status Request' (IE594) to the Customs Office of Exit.

Handle Operation Status Request	Process: 01-17-02	L4-EXP-
Organisation: National Customs Administration		
Location: Customs Office of Exit		

Constraint:

Description:

- 1. AES receives an Operation 'Status Request' from the requesting customs office for an export operation identified by a specific MRN (IE594) and records it in its systems.
- 2. AES retrieves the operation status of the export operation, identified by the MRN given in the status request.
- 3. AES informs the requesting customs office by sending a 'Status Response' (IE595) that contains the MRN and the movement state.
- 4. AES identifies whether the movement state indicates if the goods have already exited or not and one of the following occurs:
 - 4.1. If the movement state shows that the goods have exited (the movement state is set to 'Exited', 'Goods not Allowed to Exit'), then AES informs the requesting customs office that the goods have exited by sending the 'Exit Results (IE518)'. The process ends at this point.
 - 4.2. If the movement state shows that the goods have not exited, then the process ends at this point.

Final situation:

One of the following decisions is taken:

- If the movement state shows that the goods have exited, then AES sends a 'Status Response' (IE595) and the 'Exit Results' (IE518) to the requesting customs office.
- If the movement state shows that the goods have not exited, then AES sends a 'Status Response' (IE595) to the requesting customs office.

Handle Operation Status Response	Process: 01-17-03	L4-EXP-
Organisation: National Customs Administration		
Location: Requesting Customs Office		
Constraint:		

Description:

AES receives a 'Status Response' (IE595) on the Operation 'Status Request' (IE594) that has been sent before.

AES compares the newly recorded export movement state with the current movement state for the export operation that is identified by a specific MRN.

One of the following cases is fulfilled:

- 1. If both states match, then the current movement state is verified and the process ends at this point.
- 2. If the states don't match, then AES updates the current movement state of the export operation with the movement state it received in the Status Response of the requested customs office. At this point, the following may occur:
 - 2.1. The Requesting Customs Office receives the 'Exit Results' (IE518) from the Customs Office of Exit. Once AES receives the Exit Results, it records them and the process ends at this point.
 - 2.2. The Requesting Customs Office does not receive the 'Exit Results' (IE518) and then the process ends at this point.

Final situation:

One of the following decisions is taken:

- If the movement state received with the Status Response matches with the movement state of the export operation at stake, then there is no state update.
- If the movement state received with the Status Response does not match with the movement state of the export operation at stake, the movement state is updated with the reception of the Exit Results (IE518) from the Office of Exit.
- If the movement state received with the Status Response does not match with the movement state of the export operation at stake and no Exit Results are received from the Customs Office of Exit in the meantime, the movement state is updated.

Major Results

R Operation Status Check Completed

Organisation: National Customs Administration

Location: Requesting Customs Office

The Operation Status Check has been completed and the movement state is up to date.

Minor Results

R_Operation Status Sent

Organisation: National Customs Administration

Location: Office of Exit

The goods of the export operation wherefore an operation status check has been performed have not exited and the operation status update has been sent to the requesting customs office.

R_Exit Results Sent

Organisation: National Customs Administration

Location: Office of Exit

The goods of the export operation wherefore an operation status check has been performed have exited and the exit results have been sent to the requesting customs office.

2.13 L4-EXP-01-19-HANDLE DIVERSION

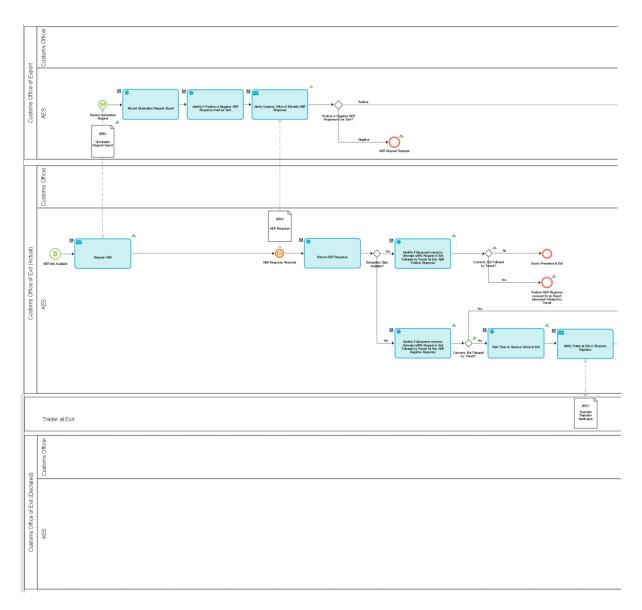


Figure 16: L4-EXP-01-19-Handle Diversion (Part A)

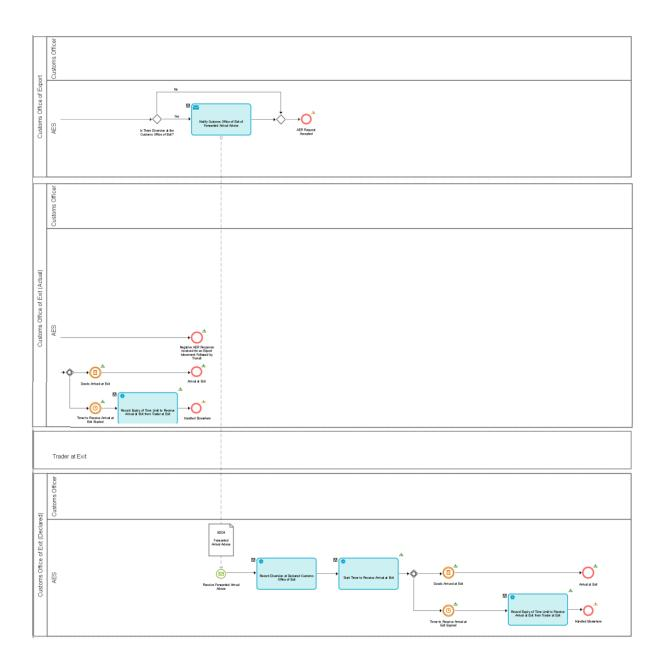


Figure 17: L4-EXP-01-19-Handle Diversion (Part B)

E AER Not Available

Organisation: National Customs Administration

Location: Customs Office of Exit

AES at the Customs Office of Exit (Actual in case of Diversion/Declared in case of AER missing) has not available the declaration data (AER).

E_Receive Declaration Request

Organisation: National Customs Administration

Location: Customs Office of Export

AES receives a declaration request from the Customs Office of Exit.

E Receive Forwarded Arrival Advice

Organisation: National Customs Administration

Location: Customs Office of Exit

AES at the Customs Office of Exit (Declared) receives a Forwarded Arrival Advice (IE524) from the Customs Office of Export in case there has been a diversion.

Processes

Handle Diversion	Process:	L4-EXP-
	01-19	

Organisation: National Customs Administration

Location: Customs Office of Export, Customs Office of Exit

Constraint:

The AES of the Customs Office of Exit having sent out a 'Declaration Request Export' (IE502) must be able to receive and process following possible responses:

- 'AER Response' (IE503), including the requested export declaration data (case 1), or
- 'AER Response' (IE503), not including the requested export declaration data (case 2).

It should be noted that the Multiple Diversion process is not supported in this AES model on its own, since it requires multiple pools of Requesting Offices of Exit.

Description:

The process L4-EXP-01-19 is initiated when the Customs Office of Exit has not any information on the declaration data (AER Not Available). This may occur either because the AER is not available at the Customs Office of Exit (Declared) due to technical issues (AER missing case) or because the Customs Office of Exit that the goods presented is not the declared one (i.e. Customs Office of Exit (Actual) in Diversion case). This process is initiated either from the L4-EXP-01-00-AES Master Process (considering AER missing case or Diversion case) or from the L4-EXP-01-25-01-Cross-Check of the Export MRN(s) (considering arrival of 'Transit Presentation Notification' (IE190), thus Export Followed by Transit case and the AES system shall check the Export MRN(s) unknown, in order to reply back to NCTS Customs Office of Departure with a positive or negative 'Transit Presentation Notification Response' (IE191)).

- 1. The AES system in Customs Office of Exit (Actual) requests AER by sending an 'Export Declaration Request' (IE502) to the Customs Office of Export and the movement state changes to 'AER Requested'.
- 2. AES at the Office of Export checks for the requested data (export customs declaration) referenced by the MRN in order to identify if they are available in the system and if a negative or positive 'AER Response' (IE503) must be sent. One of the following occurs:
 - 2.1. If the customs declaration with the given MRN exists, AES forwards the subset of the customs declaration data to the Customs Office of Exit (Actual). A positive response 'AER Response'

(IE503) shall be sent if the MRN is related to the export declaration. The response may contain the safety and security risk analysis results. This customs declaration data shall be forwarded to Office of Exit (the initially declared one), in case of AER missing, too - this means that, Office of Exit may have not received the 'AER' (IE501) while goods arrive in that office.

Next, it is investigated whether diversion has occurred, in order the Customs Office of Export to inform the Customs Office of Exit (Declared) on this change of the movement.

- 2.1.1. If diversion occurred, AES at the Customs Office of Export also sends a 'Forwarded Arrival Advice' (IE524) to the Customs Office of Exit (Declared). In the case of international diversion a 'Forwarded Arrival Advice' (IE524) is sent in the Office of Exit (Declared) (which has already received an 'AER' (IE501), in order to close the movement that has been presented in another Customs Office of Exit (Actual)). The process ends at this point in the Customs Office of Export with 'AER Request Accepted' and continues with the Customs Office of Exit (Declared) in point 3 and Customs Office of Exit (Actual) in point 4.
- 2.1.2. In the exceptional case of missing 'AER' (IE501) in the Customs Office of Exit (Declared), then no diversion has occurred and therefore, no 'Forwarded Arrival Advice' (IE524) is sent. The process ends at this point in the Customs Office of Export with 'AER Request Accepted' and continues with Customs Office of Exit (which in this case is the Declared one) directly from point 4.
- 2.2. If the customs declaration with the given MRN is not known to the Customs Office of Export or the diversion cannot be accepted because of the state of the movement (e.g. goods have already exited), then a negative 'AER Response' (IE503) is sent to the Customs Office of Exit (Actual). A negative response, shall be sent in one of following cases:
 - 2.2.1. If the requested Country does not know the MRN, in the context of an export customs declaration, the process at Customs Office of Export ends with 'AER Request Rejected'.
 - 2.2.2. If the movement is not in movement state 'Goods Released for Export', the process at Customs Office of Export ends with 'AER Request Rejected'.
 - 2.2.3. If a diversion occurred, but AES at the Customs Office of Export rejects it. The process at Customs Office of Export ends with 'AER Request Rejected'.
- 3. The Customs Office of Exit (Declared) receives the 'Forwarded Arrival Advice' (IE524) and records it in its AES system.
 - 3.1. The diversion is recorded, and the movement state alters to 'Arrived Elsewhere' at this point.
 - 3.2. The Timer to Receive Arrival at Exit (200 days) is initiated and then, one of the following two cases might occur:
 - 3.2.1. Despite of this diversion, the Goods are finally presented in the Customs Office of Exit (Declared) at a later point. Thus, it shall be re-considered whether declaration data are available or need to be requested from the Customs Office of Export with 'Declaration Request Export' (IE502). The process at the Customs Office of Exit (Declared) ends with 'Arrival at Exit'. The process for the Customs Office of Exit (Declared) ends at this point and shall continue from L4-EXP-01-24-Customs Formalities at Office(s) of Exit-Process Arrival Notification.
 - 3.2.2. The Timer to receive Arrival at Exit expires and no goods are presented at this Customs Office of Exit (Declared), thus, the process ends at this point at the at the Customs Office of Exit (Declared) and the movement state is changed to 'Handled Elsewhere', which is a final state.
- 4. The Customs Office of Exit (Actual) (in case of AER missing, this Customs Office of Exit is the Declared one) receives the AER response (sent by the Office of Export), records it and the following cases might occur:
 - 4.1. If the AER data were available (positive 'AER Response' (IE503)) in the Customs Office of Export, AES system in the Customs Office of Exit (Actual) checks whether the AER request concerned an unknown Export MRN for an Export Movement Followed by Transit and one of the following cases might occur:
 - 4.1.1. If the AER Request was not for an Export Movement Followed by Transit, the process at the Customs Office of Exit (Actual) ends at this point with the movement state changing to 'Goods presented at exit'. The process which initiated this process can now continue.
 - 4.1.2. If the AER Request was for an Export Movement Followed by Transit, the process at the

- Customs Office of Exit (Actual) ends at this point with 'Positive AER Response received for an Export Movement Followed by Transit'. The process which initiated this process can now continue.
- 4.2. If the AER data were not available (negative 'AER Response' (IE503)) in the Customs Office of Export, AES system in the Customs Office of Exit (Actual) checks whether the AER request concerned an unknown Export MRN for an Export Movement Followed by Transit and one of the following cases might occur:
 - 4.2.1. If the AER Request was not for an Export Movement Followed by Transit:
 - 4.2.1.1. A new Timer to receive Arrival at Exit information is initiated.
 - 4.2.1.2. The Trader at Exit is notified of Diversion rejection with a 'Diversion Rejection Notification' (IE521).
 - 4.2.1.3. Following, one of the following two cases is fulfilled:
 - 4.2.1.3.1. The Goods arrive at Exit in this Customs Office of Exit at a later point; thus, it shall be re-considered whether declaration data are available or need to be requested from another Customs Office of Export. The process at the Customs Office of Exit (Actual) ends with 'Arrival at Exit'. The process for the Customs Office of Exit (Actual) ends at this point and shall continue from L4-EXP-01-24-Customs Formalities at Office(s) of Exit-Process Arrival Notification.
 - 4.2.1.3.2. The Timer to receive Arrival at Exit expires and no goods are presented at this Customs Office of Exit or Arrival at Exit information is made available, thus, the process ends at this point at the at the Customs Office of Exit (Actual) and the movement state is changed to 'Handled Elsewhere', which is a final state.
 - 4.2.2. If the AER Request was for an Export Movement Followed by Transit, the process at the Customs Office of Exit (Actual) ends at this point with 'Negative AER Response received for an Export Movement Followed by Transit'. The process which initiated this process can now continue.

Final situation:

- AES at the Customs Office of Export accepts the AER Request and sends the declaration data available to the Customs Office of Exit requesting this information. The process ends with 'AER Request Accepted'.
- AES at the Customs Office of Export rejects the AER Request and sends a negative notification to AER Request to the Customs Office of Exit requesting this information. The process ends with 'AER Request Rejected'.
- AES at the Customs Office of Exit (Declared) receives a 'Forwarded Arrival Advice' (IE524) from the Customs Office of Export, records the diversion, but later on goods arrive at this Customs Office of Exit or Arrival at Exit is submitted by Trader at Exit for this MRN. The process ends with 'Arrival at Exit'.
- AES at the Customs Office of Exit (Declared) receives a 'Forwarded Arrival Advice' (IE524) from the Customs Office of Export, records the diversion and no goods arrive at this Customs Office of Exit or Arrival at Exit is submitted by Trader at Exit for this MRN. The movement state is set to 'Handled Elsewhere', which is a final state.
- AES at the Customs Office of Exit (Actual) receives the declaration data with 'AER Response' (IE503) from the Customs Office of Export, records the AER Response, the movement does not concern Export Followed by Transit, thus, the movement state is set to 'Goods Presented at Exit'.
- AES at the Customs Office of Exit (Actual) receives the declaration data with 'AER Response' (IE503) from the Customs Office of Export, records the AER Response, the movement concerns Export Followed by Transit, thus, the process ends with 'Positive AER Response received for an Export Movement Followed by Transit'.
- AES at the Customs Office of Exit (Actual) receives 'negative' response to declaration request with 'AER Response' (IE503) from the Customs Office of Export, the movement concerns Export Followed by Transit, thus, the process ends with 'Negative AER Response received for an Export Movement Followed by Transit'.
- AES at the Customs Office of Exit (Actual) receives 'negative' response to declaration request (IE503) from the Customs Office of Export, but later on goods arrive at this Customs Office of Exit or Arrival at

Exit is submitted by Trader at Exit for this MRN. The process ends with 'Arrival at Exit'.

• AES at the Customs Office of Exit (Actual) receives 'negative' response to declaration request with 'AER Response' (IE503) from the Customs Office of Export, and no goods arrive at this Customs Office of Exit or Arrival at Exit is submitted by Trader at Exit for this MRN. The movement state is set to 'Handled Elsewhere', which is a final state.

Major Results

R_AER Request Accepted at Customs Office of Export

Organisation: National Customs Administration

Location: Customs Office of Export

AER Request has been accepted (diversion occurs) and declaration data and arrival advice have been sent to the Customs Offices of Exit (Declared and Actual). In case of missing AER, AER Request has been accepted (no diversion occurs) and AER data resent to the Customs Office of Exit.

R_AER Request Rejected at Customs Office of Export

Organisation: National Customs Administration

Location: Customs Office of Export

AER Request has been rejected from the Customs Office of Export.

R_Goods Presented at Customs Office of Exit (Actual)

Organisation: National Customs Administration

Location: Customs Office of Exit

Customs Office of Exit received the declaration data from the Customs Office of Export and the movement does not concern Export followed by Transit.

R_Positive AER Response received for an Export Movement Followed by Transit at Customs Office of Exit (Actual)

Organisation: National Customs Administration

Location: Customs Office of Exit

Customs Office of Exit received the declaration data from the Customs Office of Export and the movement concerns Export followed by Transit.

R_Negative AER Response received for an Export Movement Followed by Transit at Customs Office of Exit (Actual)

Organisation: National Customs Administration

Location: Customs Office of Exit

Customs Office of Exit received a negative response to request for the declaration data from the Customs Office of Export and the movement concerns Export followed by Transit.

R Arrival at Exit at Customs Office of Exit (Actual)

Organisation: National Customs Administration

Location: Customs Office of Exit

For the movement which does not concern Export Followed by Transit, this final state is reached when after

FUNCTIONAL SYSTEM SPECIFICATIONS – AES DOCUMENT - SECTION I A: BUSINESS PROCESS THREADS FOR CORE BUSINESS Page 59/128

Document version 3.30 EN dated 19/07/2021 Confidentiality: Commission use (CU) this diversion rejection (while timer to receive arrival at exit is still running) goods have arrived at Exit and the Customs Office of Exit (Actual).

R_Handled Elsewhere at the Customs Office of Exit (Actual)

Organisation: National Customs Administration

Location: Customs Office of Exit

For the movement which does not concern Export followed by Transit, this final state is reached when after this diversion rejection, timer to receive arrival at exit expires.

R_Arrival at Exit at Customs Office of Exit (Declared)

Organisation: National Customs Administration

Location: Customs Office of Exit

This final state is reached when after this diversion rejection and while timer to receive arrival at exit is still running goods have arrived at Exit and the Customs Office of Exit (Declared), which now serves as the Customs Office of Exit (Actual).

R_Handled Elsewhere at the Customs Office of Exit (Declared)

Organisation: National Customs Administration

Location: Customs Office of Exit

This final state is reached when after this diversion rejection, timer to receive arrival at exit expires.

2.14 L4-EXP-01-21-CUSTOMS FORMALITIES AT OFFICE(S) OF EXIT-HANDLE CONTROLS AND RELEASE OF GOODS

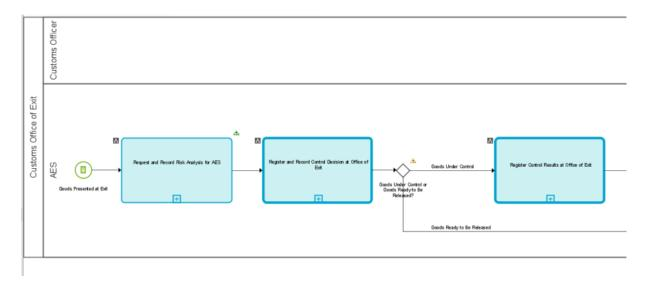


Figure 18: L4-EXP-01-21-Customs Formalities at Office(s) of Exit-Handle Controls and Release of Goods (Part A)

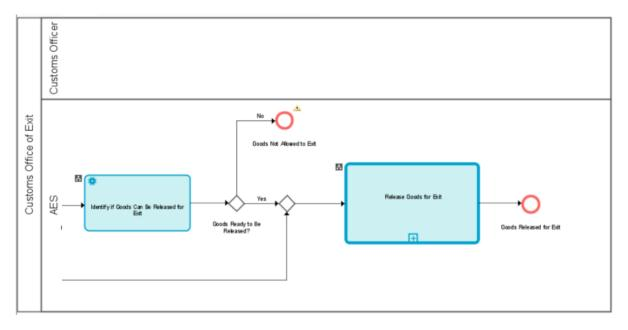


Figure 19: L4-EXP-01-21-Customs Formalities at Office(s) of Exit-Handle Controls and Release of Goods (Part B)

E_Goods Presented at Exit
Organisation: National Customs Administration
Location: Customs Office of Exit
Goods are presented at Exit either after normal export procedure, or after diversion.

Processes

Customs Formalities at Office(s) of Exit-Handle Controls and Release of Goods	Process: 01-21	L4-EXP-
Organisation: National Customs Administration		
Location: Customs Office of Exit		
Constraint:		

Description:

Process is initiated while 'Goods are Presented at Exit' either after L4-EXP-01-24-Customs Formalities at Office(s) of Exit-Process Arrival Notification completion or after L4-EXP-01-19-Handle Diversion completion with AER Response being positive.

- 1. Following the presentation of goods at the Customs Office of Exit, the AES at the Customs Office of Exit might perform Risk Analysis, thus, the Process L4-EXP-01-01-02-Request and Record Risk Analysis is executed.
- 2. Based on the above, the AES at the Customs Office of Exit decides whether controls are about to be performed and this decision is registered in its system in Process L4-EXP-01-21-01-Register and Record Control Decision at Office of Exit, which is initiated.
- 3. Next, one of the below two cases might occur:
 - 3.1. The decision shall indicate that goods shall be controlled.
 - 3.1.1. After goods have been controlled, the process L4-EXP-01-21-02-Register Control Results at Office of Exit is executed, in order the control results to be registered. Based on the Control Results, one of the above might occur:
 - 3.1.1.1. Either the control results will be not satisfactory, hence, the movement state changes to 'Goods Not Allowed to Exit' and process ends here, as this is a final state.
 - 3.1.1.2. Or, the control results will be satisfactory/minor discrepancies, hence, the goods are ready to be released. Process continues from point 4.
 - 3.2. The decision shall indicate that goods are not controlled and they are ready to be released. Process continues from point 4.
- 4. Process L4-EXP-01-21-03-Release Goods for Exit is executed, where the goods are released for exit. Movement state changes to 'Goods Released for Exit' and this is a final state, thus, process ends at this point.

Process shall continue with L4-EXP-01-07-Customs Formalities at Office(s) of Exit-Process Exit.

Final Situation:

- The 'Goods Released for Exit' either after no controls performance or after satisfactory/minor discrepancies control results at the Customs Office of Exit.
- The 'Goods Not Allowed to Exit' after unsatisfactory controls results at the Customs Office of Exit.

Register and Record Control Decision at Office of Exit	Process: 01-21-01	L4-EXP-
Organisation: National Customs Administration		
Location: Customs Office of Exit		
Constraint:		

Description:

The process L4-EXP-01-21-01-Register and Record Control Decision at Office of Exit is executed in case 'Risk Analysis Results Recorded' in the process L4-EXP-01-21-Customs Formalities at Office(s) of Exit-Handle Controls and Release of Goods. The Customs Officer at the Customs Office of Exit compiles all the information (the export movement information and the risk analysis result) in order to register control decision. Even if the risk analysis is an automatic process, the final decision to control must be taken by the Customs Officer.

The Customs Officer registers the control decision for AES and this decision is recorded in the AES system of the Customs Office of Exit. Following, one of the two cases might occur:

- 1. The Control Decision indicates that goods need to be controlled and the type of controls to be performed (e.g. documentary, physical check).
 - 1.1. The AES at the Customs Office of Exit notifies the Trader at Exit about the decision to control with an 'Exit Control Decision Notification' (IE561). The movement state is set to 'Under Control'. The process which initiated this process might continue.
- 2. The Control Decision indicates that goods do not need to be controlled, thus, the movement state change to 'Goods Ready to Be Released' for exit. The process which initiated this process might continue.

Final Situation:

One of the following decisions is registered:

- No control at all, movement state is set to 'Goods Ready to Be Released';
- Controls will be performed; the movement state is set to 'Under Control'.

	·
•	

Description:

The process L4-EXP-01-21-02-Register Control Results at Office of Exit is executed in case goods are 'Under Control' in the process L4-EXP-01-21-Customs Formalities at Office(s) of Exit-Handle Controls and Release of Goods. The process starts when controls have taken place (manual process).

The Customs Officer at the Customs Office of Exit registers the results of the control in AES. Control results recorded may be one of the following two:

- 1. The Control Results are satisfactory or with minor discrepancies, thus, the movement state changes to 'Goods Ready to Be Released' and process ends. In case of minor discrepancies, the minor discrepancies will be reported to the Office of Export in due time, with the Control 'Exit Results' (IE518). The process which initiated this process might continue.
- 2. The Control Results are not satisfactory, thus, the following two shall occur in parallel:
 - 2.1. The Office of Export is notified about the 'Exit Results' (IE518 reporting the detected discrepancies)
 - 2.2. The Trader at Exit is notified with 'Exit Release Rejection' (IE522) due to the detected discrepancies identified in Exit Controls.

In both two above cases, the goods are not allowed to exit, hence the export operation is stopped here without prejudice of any subsequent measure to be taken. The movement state changes to 'Goods Not Allowed to Exit', this process ends at this point and the process which initiated this process might continue.

Final situation:

Control results are stored in AES:

- Either the goods are ready to be released and the movement state is set to 'Goods Ready to Be Released';
- Or, goods are not allowed to exit (in case of 'not satisfactory' control results considered) and the movement state is set to 'Goods Not Allowed to Exit'.

Release Goods for Exit Process: L4-EXP-01-21-03

Organisation: National Customs Administration

Location: Customs Office of Exit

Constraint:

Description:

The process L4-EXP-01-21-03-Release Goods for Exit is executed in case 'Goods Ready To Be Released' in the process L4-EXP-01-21-Customs Formalities at Office(s) of Exit-Handle Controls and Release of Goods. The goods are released for exit and AES at the Customs Office of Exit notifies the Trader at Exit with 'Exit Release Notification' (IE525). The movement state is set to 'Goods Released for Immediate Leave'. If the goods are to be stored prior the exit, the movement status is set to 'Goods held for storing'. In both cases, this process ends with 'Goods Released for Exit' and the process which initiated this process might continue.

Final Situation:

AES releases the goods for exit. The movement state is set to 'Goods released for Immediate Leave'. If the goods are to be stored prior the exit, the movement state is set to 'Goods Held for Storing'. In both cases, this process ends with 'Goods Released for Exit'.

Major Results

R_Goods Not Allowed for Exit

Organisation: National Customs Administration

Location: Customs Office of Exit

AES at Customs Office of Exit has determined that the goods are not allowed to exit.

R_Goods Released for Exit

Organisation: National Customs Administration

Location: Customs Office of Exit

AES at Customs Office of Exit has determined that the goods are released for exit.

2.15 L4-EXP-01-23-CUSTOMS FORMALITIES AT OFFICE OF EXPORT-HANDLE EXIT RESULTS/ALTERNATIVE EVIDENCE

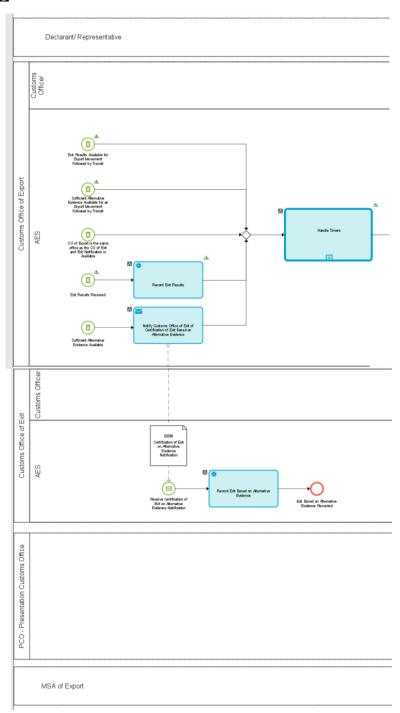


Figure 20: L4-EXP-01-23-Customs Formalities at Office of Export-Handle Exit Results/Alternative Evidence (Part A)

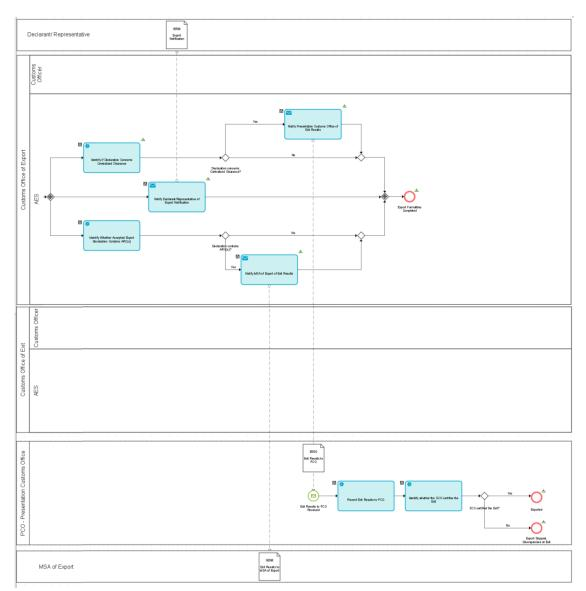


Figure 21: L4-EXP-01-23-Customs Formalities at Office of Export-Handle Exit Results/Alternative Evidence (Part B)

E_Exit Results Available for Export Movement Followed by Transit							
Organisation: National Customs Administration							
Location: Customs Office of Export							
AES receives Exit Results for a movement that is followed by Transit.							

E_Sufficient Alternative Evidence Available for an Export Movement Followed by Transit
Organisation: National Customs Administration
Location: Customs Office of Export
AES receives sufficient alternative evidence for an export movement followed by Transit.

E_Customs Office of Export is the same office as the Customs Office of Exit and Exit Notification is

Available

Organisation: National Customs Administration

Location: Customs Office of Export

AES receives an Arrival at Exit Notification when the Customs Office of Export is the same as Customs Office of Exit.

E Exit Results Available

Organisation: National Customs Administration

Location: Customs Office of Export

AES receives the Exit Results.

E_Sufficient Alternative Evidence Available

Organisation: National Customs Administration

Location: Customs Office of Export

AES receives Sufficient Alternative Evidence.

Minor Events

E Receive Certification of Exit on Alternative Evidence Notification

Organisation: National Customs Administration

Location: Customs Office of Exit

AES at the Customs Office of Exit receives 'Certification of Exit on Alternative Evidence Notification' (IE588) and records it in its systems.

E Exit Results to PCO Received

Organisation: National Customs Administration

Location: Presentation Customs Office

AES at the PCO receives 'Exit Results to PCO' (IE592) and records it in its systems.

Processes

Customs	Formalities	at	Office	of	Export-Handle	Exit	Results/Alternative	Process:	L4-EXP-
Evidence					_			01-23	

Organisation: National Customs Administration

Location: Customs Office of Export, Customs Office of Exit, Presentation Customs Office

Constraint:

Description:

The process L4-EXP-01-23-Customs Formalities at Office of Export-Handle Exit Results/Alternative Evidence is triggered after one of the following events occur:

- Exit Results Available for Export Movement Followed by Transit after L4-EXP-01-25-Process Transit Release Notification completion;
- Sufficient Alternative Evidence Available for an Export Movement Followed by Transit after L4-EXP-01-25-Process Transit Release Notification completion;
- Customs Office of Export is the same office as the Customs Office of Exit and Exit Notification is available after L4-EXP-01-07-Customs Formalities at Office(s) of Exit-Process Exit

completion;

- Exit Results Available after L4-EXP-01-25-Process Transit Release Notification completion or L4-EXP-01-08-Enquiry Procedure completion or L4-EXP-01-07-Customs Formalities at Office(s) of Exit-Process Exit completion;
- Sufficient Alternative Evidence Available after L4-EXP-01-08-Enquiry Procedure completion.
- 1. The process starts with one the following:
 - 1.1. If Exit Results for an export movement followed by Transit are available, the process continues at point 2.
 - 1.2. If Sufficient Alternative Evidence for an export movement followed by Transit is available, the process continues at point 2.
 - 1.3. If Customs Office of Export is the same office as the Customs Office of Exit and Exit Notification is Available, the process continues at point 2.
 - 1.4. If Exit Results Received, AES records the Exit Results and the process continues at point 2.
 - 1.5. If Sufficient Alternative Evidence is available, AES notifies Customs Office of Exit of Certification of Exit via a 'Certification of Exit on Alternative Evidence Notification' (IE588) and the process continues at point 2.
- 2. AES handles the Timers at this point and the process continues with L4-EXP-01-23-01-Handle Timers call-activity. It means that after exit results or exit notification were received or alternative evidence were registered, the relevant timer(s) stop.
- 3. At this point, a parallel course of events takes place and the following three cases are followed in parallel:
 - 3.1. AES notifies the Declarant/Representative of the Export Notification and the process continues at point 4.
 - 3.2. AES checks whether the movement concerns Centralised Clearance and if yes, the Customs Office of Export (acting as Supervising Customs Office) notifies Presentation Customs Office of the Exit Results via an 'Exit Results to PCO' (IE592) message and the process continues at point 4.
 - 3.3. AES checks whether the movement concerns Excise Goods and if yes, AES notifies MSA of Export of the Exit Results via an 'Exit Results to MSA of Export' (IE598) message and the process continues at point 4.
- 4. The process ends at this point and the outcome is 'Export Formalities Completed'.

Final Situation:

• AES notifies Declarant/Representative, Presentation Customs Office or MSA of Export whoever is concerned and then the process ends and the outcome is 'Export Formalities Completed'.

Customs Office of Exit

- 1. The process is triggered when the Customs Office of Exit receives a Certification of Exit based on alternative evidence via a 'Certification of Exit on Alternative Evidence Notification' (IE588) message.
- 2. AES records the Certification of Exit based on Alternative Evidence.
- 3. AES records the Exit based on Alternative Evidence and the process ends at this point and the outcome is 'Exit Based on Alternative Evidence Recorded'.

Final Situation:

• AES records the Exit based on Alternative Evidence and the process ends at this point and the outcome is 'Exit Based on Alternative Evidence Recorded'.

Presentation Customs Office

- 1. The process is triggered when the Presentation Customs Office receives the 'Exit Results to PCO' (IE592).
- 2. AES records the Exit Results at the AES of the Presentation Customs Office. Then, based on the Exit results, one of the following may occur:
 - 2.1. In case of positive Exit Results where Customs Office of Export (acting as Supervising Customs

- Office) certifies the Exit, the movement state at the Presentation Customs Office changes to 'Exported'.
- 2.2. In case of negative Exit Results where Customs Office of Export (acting as Supervising Customs Office) does not certify Exit, the movement state at the Presentation Customs Office changes to 'Export Stopped, Discrepancies at Exit'.

Final Situation:

- AES records the Exit certification at the Presentation Customs Office and the movement state changes to 'Exported';
- AES at the Presentation Customs Office records the decision that Exit is not certified and the movement state changes to 'Export Stopped, Discrepancies at Exit'.

Handle Timers	Process:	L4-EXP-
	01-23-01	

Organisation: National Customs Administration

Location: Customs Office of Export

Constraint:

Description:

- 1. The process is triggered when the timers needs to be handled.
- 2. At this point, a parallel course of events takes place and the following three cases are followed in parallel:
 - 2.1. AES identifies if Timer to Certify Exit is still running and based on the outcome, two cases may occur:
 - 2.1.1. If timer to Certify Exit is running, AES stops it and the process continues at point 3.
 - 2.1.2. If timer to Certify Exit is not running, the process continues at point 3.
 - 2.2. AES identifies if Timer to Receive Exit Results is still running and based on the outcome, two cases may occur:
 - 2.2.1. If timer to Receive Exit Results is running, AES stops it and the process continues at point 3.
 - 2.2.2. If timer to Receive Exit Results is not running, the process continues at point 3.
 - 2.3. AES identifies if Timer to Receive Alternative Evidence is still running and based on the outcome, two cases may occur:
 - 2.3.1. If timer to Receive Alternative Evidence is running, AES stops it and the process continues at point 3.
 - 2.3.2. If timer to Receive Alternative Evidence is not running, the process continues at point 3.
- 3. The process ends at this point and the outcome is 'Timer Handled'.

Final situation:

After all the running timers have been stopped, the process ends at this point and the outcome is 'Timers Handled'.

Major Results

R_Export Formalities Completed

Organisation: National Customs Administration

Location: Customs Office of Export

Export Formalities Completed.

R_Exit Based on Alternative Evidence Recorded

Organisation: National Customs Administration

Location: Customs Office of Exit

AES at Customs Office of Exit records the Exit Results and the process ends at this point.

R_Exported

Organisation: National Customs Administration

Location: Presentation Customs Office

AES at Presentation Customs Office records the Exit Results that certify Exit and the process ends at this point with movement state changing to 'Exported'.

R_Export Stopped, Discrepancies at Exit

Organisation: National Customs Administration

Location: Presentation Customs Office

AES at Presentation Customs Office records the Exit Results that do not certify Exit and the process ends at this point with movement state changing to 'Export Stopped, Discrepancies at Exit'.

2.16 L4-EXP-01-24-CUSTOMS FORMALITIES AT OFFICE(S) OF EXIT-PROCESS ARRIVAL NOTIFICATION

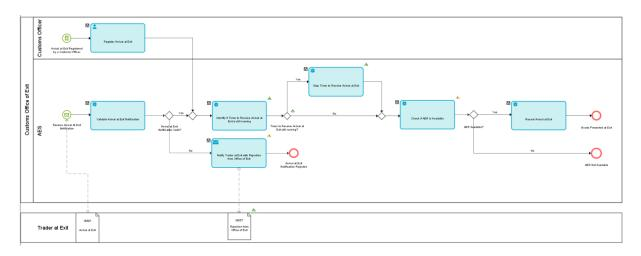


Figure 22: L4-EXP-01-24-Customs Formalities at Office(s) of Exit-Process Arrival Notification

Major Events

E_Customs Officer registers the arrival of the goods at exit
Organisation: National Customs Administration
Location: Customs Office of Exit
Customs Officer at Customs Office of Exit registers the arrival of the goods.

E_Trader registers the arrival of the goods at exit
Organisation: Trader at Exit
Location: Premises of the Trader or Customs Office of Exit
Trader registers the arrival of the goods.

Processes Process Arrival Notification	Process: L4-EXP- 01-24
Organisation: National Customs Administration	
Location: Customs Office of Exit	
Constraint:	
Description:	

The process has the following start events at the Customs Office of Exit:

- Arrival at Exit Registered by a Customs Officer;
- Receive Arrival at Exit Notification.

In case the process starts by receiving an 'Arrival at Exit' (IE507):

1. AES validates the received IE against the business rules and conditions and one of the following cases is fulfilled:

- 1.1. The 'Arrival at Exit' notification is invalid, and AES rejects the notification and informs the Trader at Exit, indicating the reasons for the rejection with a 'Rejection from Office of Exit' (IE557). The process ends at this point and the movement state at the Customs Office of Exit remains as-is.
- 1.2 The 'Arrival at Exit' notification is valid. Next, AES identifies if the Timer to Receive Arrival at Exit is still running.
 - 1.2.1. If the Timer to Receive Arrival at Exit is still running, then AES stops the timer and the process flow continues from point 2.
 - 1.2.2. If the Timer to Receive Arrival at Exit has already stopped then the process continues from point 2.
- 2. Then AES checks if the AER for the MRN is already available in the system or not.
 - 2.1. If the AER is available AES records the arrival at exit notification received from the trader in an electronic format or registered by the Customs Officer at the Customs Office of Exit. The movement state is changed to 'Goods Presented at Exit' and the process ends.
 - 2.2. If the AER is not available, then the process ends at this point.

In case the goods physically arrive at the Customs Office of Exit they will be registered by the competent Customs Officer. The process flow continues from point 1.2.

Final situation:

- The goods have been successfully presented at the Customs Office of Exit. The movement state is changed to 'Goods Presented at Exit'.
- The 'Arrival at Exit Notification' (IE507) was rejected. The process ends with 'Arrival at Exit Notification Rejected' and the movement state remains as is.
- The goods have been successfully presented but the process ends with 'AER not available' at Office of Exit. Process continues under L4-EXP-01-19-Handle Diversion.

Major Results

R_Goods presented at Exit

Organisation: National Customs Administration

Location: Customs Office of Exit

The goods have successfully presented at the Customs Office of Exit

R_Arrival at Exit Notification Rejected

Organisation: National Customs Administration

Location: Customs Office of Exit

AES rejects an invalid exit notification that received by the Customs Office of Exit.

Minor Results

R AER not available

Organisation: National Customs Administration

Location: Customs Office of Exit

AER is not available at the Customs Office of Exit.

2.17 L4-EXP-01-25-PROCESS NOTIFICATION

TRANSIT

RELEASE

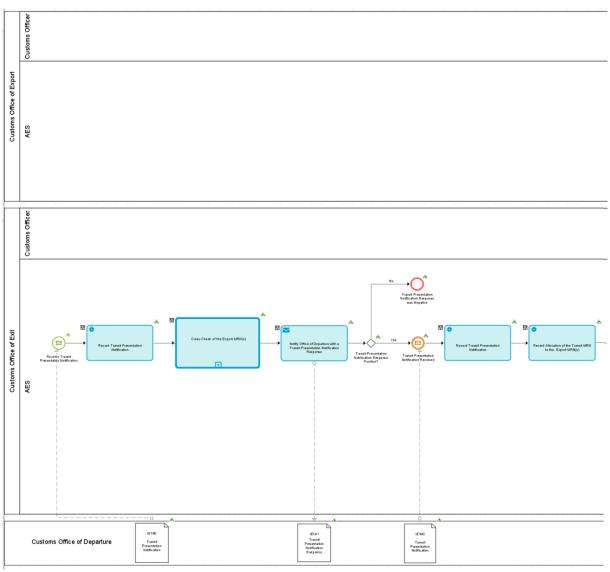


Figure 23: L4-EXP-01-25-Process Transit Release Notification (Part A)

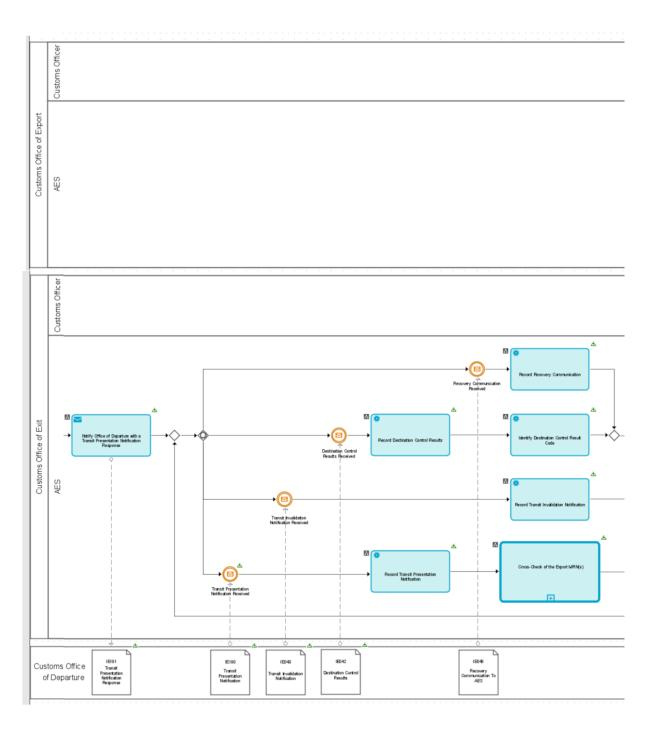


Figure 24: L4-EXP-01-25-Process Transit Release Notification (Part B)

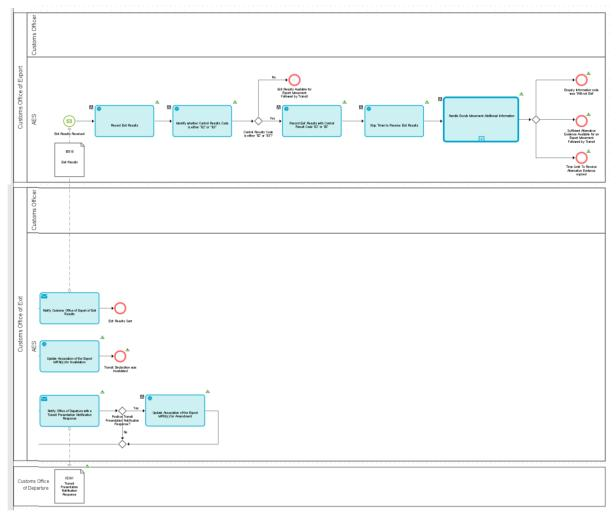


Figure 25: L4-EXP-01-25-Process Transit Release Notification (Part C)

Major Events

E_Receive Transit Presentation Notification at Customs Office of Exit Organisation: National Customs Administration Location: Customs Office of Exit AES receives the 'Transit Presentation Notification' (IE190).

Minor Events

E_Exit Results Received at Customs Office of Export
Organisation: National Customs Administration
Location: Customs Office of Export
AES receives the 'Exit Results' (IE518).

Processes

Process Transit Release Notification	Process: 01-25	L4-EXP-
Organisation: National Customs Administration		
Location: Customs Office of Exit, Customs Office of Export		
Constraint:		

Description:

When the 'Transit Presentation Notification' (IE190) ('Receive Transit Presentation Notification') is communicated from the Customs Office of Departure to the Customs Office of Exit, the L4-EXP-01-25-Process Transit Release Notification will be initiated.

- 1. AES at the Customs Office of Exit receives the 'Transit Presentation Notification' (IE190) from the Customs Office of Departure and records it in its system.
- 2. Next, upon its reception, the Customs Office of Exit shall verify (cross-check) that the referenced Export MRN(s) exist and are in the appropriate movement state (i.e. 'AER Created', 'Goods Presented at Exit', 'Goods Ready to be Released'). For this reason, the process L4-EXP-01-25-01-Cross-Check of the Export MRN(s) is initiated. The cross-check result may be positive (i.e. the 'Cross-check is successful for all the Export MRN(s)') or negative (i.e. the 'Cross-check was not successful for all the Export MRN(s)' or 'AER Responses received were not all positive' for unknown Export MRN(s)).
- 3. Depending on the verification (cross-check) performed, one of the following cases might occur:
 - 3.1. The Customs Office of Exit replies positively with a positive 'Transit Presentation Notification Response' (IE191). The process continues from point 4.
 - 3.2. The Customs Office of Exit replies negatively with a negative 'Transit Presentation Notification Response' (IE191). The process ends with 'Transit Presentation Notification Response was Negative' and this is the final step. Customs Office of Exit waits for another 'Transit Presentation Notification' (IE190) or 'Arrival at Exit' (IE507), so as the L4-EXP-01-25-Process Transit Release Notification or L4-EXP-01-24-Customs Formalities at Office(s) of Exit-Process Arrival Notification to be initiated, respectively.
- 4. The Customs Office of Exit receives a new 'Transit Presentation Notification' (IE190) from the Customs Office of Departure as allocation request of the transit MRN to the Export MRN(s) since the transit declaration has now been accepted and records it in its system. The movement state is set to 'Goods Presented at Transit' at the Customs Office of Exit.
- 5. AES at the Office of Exit allocates the Transit MRN for the specific Export MRN(s).
- 6. The Customs Office of Exit replies positively to the Customs Office of Departure by sending a positive 'Transit Presentation Notification Response' (IE191).
- 7. Then, one of the following cases might be fulfilled:
 - 7.1. The Customs Office of Exit receives Destination Control Results for each referenced export MRN(s) in the transit declaration via the 'Destination Control Results to AES' (IE042) from the Customs Office of Departure, records it in its system and identifies whether the Destination Controls Results code indicating release for transit or not.
 - 7.1.1. At any case, the AES at the Customs Office of Exit will generate and send to the AES at the Customs Office of Export, an instance of the 'Exit Results' (IE518) for each referenced Export MRN in the 'Destination Control Results to AES' (IE042) and the process at the Customs Office of Exit ends with 'Exit Results Received', which is final for the Customs Office of Exit. Process continues with point 7.1.2.
 - 7.1.2. The 'Exit Results' (IE518) are received from the Customs Office of Exit, which is considered as the start event for the Customs Office of Export. AES at the Customs Office of Export records the Exit Results in its system and identifies whether the Exit Control Result code concerns unsatisfactory Control Results or satisfactory Control Results. Then, one of the following might occur:
 - 7.1.2.1. If the Exit Control Result code concerns unsatisfactory Control Results ('B2' or 'B3'), the movement state at the Customs Office of Export turns to 'Under Exit Confirmation Request', the Timer to Receive Exit Results is stopped and the Customs Office of Export will initiate the request for Alternative Evidence in the L4-EXP-01-27-Handle Goods Movement Additional Information. The process ends with either 'Enquiry Information

- code was 'Will not Exit' or 'Time Limit To Receive Alternative Evidence expired', which lead to initiation of L4-EXP-01-26-Export Declaration Invalidation, or 'Sufficient Alternative Evidence Available for an Export Movement Followed by Transit' which leads to initiation of L4-EXP-01-23-Customs Formalities at Office of Export-Handle Exit Results/Alternative Evidence.
- 7.1.2.2. If the Exit Control Result code does not concern 'B2' or 'B3' Control Results (could be either 'A1', 'A4' or 'B1'), then the process ends with 'Exit Results Available for an Export Movement Followed by Transit'. Process L4-EXP-01-23-Customs Formalities at Office of Export-Handle Exit Results/Alternative Evidence shall follow.
- 7.2. The Customs Office of Exit receives 'Recovery Communication to AES' (IE048) from the Customs Office of Departure and records it in its system. Then, sends the Exit Results to the Customs Office of Export with Exit Control Result Code 'B1' and the process continues from point 7.1.2.
- 7.3. The Customs Office of Exit receives the 'Transit Presentation Notification' (IE190) from the Customs Office of Departure (Transit Indicator Flag is set to 'Amendment of Export MRNs referenced in Transit Declaration') containing Export MRNs that exist into the Previous Documents of the amended transit declaration. AES at the Customs Office of Exit records it in its system.
 - 7.3.1. Upon its reception, the Customs Office of Exit shall verify (cross-check) that the referenced Export MRN(s) exist, thus, the process L4-EXP-01-25-01-Cross-Check of the Export MRN(s) is initiated. Depending on the verification (cross-check) performed, one of the following cases might occur:
 - 7.3.1.1. The Customs Office of Exit replies positively with a positive 'Transit Presentation Notification Response' (IE191).
 - 7.3.1.1.1 AES at the Customs Office of Exit performs the appropriate de-association for the amended Export MRN(s) and any new association of Export MRN(s), if required. Process loops back to point 7, normally expecting for the 'Destination Control Results' (IE042).
 - 7.3.1.2. The Customs Office of Exit replies negatively with a negative 'Transit Presentation Notification Response' (IE191). The process loops back to point 7, expecting for the next valid 'Transit Presentation Notification' (IE190) for amendment.
- 7.4. The Customs Office of Exit receives a 'Transit Invalidation Notification' (IE040) and AES at the Customs Office of Exit records it in its system.
 - 7.4.1. AES at the Customs Office of Exit performs the appropriate de-association for the invalidated Export MRN(s) and the process ends with 'Transit Declaration was Invalidated' and this is the final step. For the invalidated export MRNs, the transition to their previous state before the transition to 'Goods Presented at Transit' is performed. That way, the Export MRNs become available for another procedure. Customs Office of Exit waits for another 'Transit Presentation Notification' (IE190) or 'Arrival at Exit' (IE507), so as the L4-EXP-01-25-Process Transit Release Notification or L4-EXP-01-24-Customs Formalities at Office(s) of Exit-Process Arrival Notification to be initiated, respectively.

Final Situation:

- At the Customs Office of Exit, due to negative cross-check (before acceptance of the transit declaration), the process ends with 'Transit Presentation Notification Response was Negative';
- At the Customs Office of Exit, due to invalidation of the transit declaration (after the acceptance of the transit declaration), the process ends with 'Transit Declaration was Invalidated';
- At the Customs Office of Exit, in case of Destination Control results received from the Customs Office of Departure, the 'Exit results sent' to the Customs Office of Export and the process ends;
- At the Customs Office of Export, upon reception of the Exit Results with code 'A1', 'A4' or 'B1' from the Customs Office of Exit, the process ends with 'Exit Results available for an Export Movement Followed by Transit';
- At the Customs Office of Export, upon reception of the unsatisfactory Exit Results ('B2' or 'B3') from the Customs Office of Exit and request for Alternative Evidence from the Declarant/Representative, the process ends with 'Enquiry Information code was 'Will not Exit';
- At the Customs Office of Export, upon reception of the unsatisfactory Exit Results ('B2' or 'B3') from the Customs Office of Exit and request for Alternative Evidence from the

Declarant/Representative, the process ends with 'Sufficient Alternative Evidence Available for an Export Movement Followed by Transit';

• At the Customs Office of Export, upon reception of the unsatisfactory Exit Results ('B2' or 'B3') from the Customs Office of Exit and request for Alternative Evidence from the Declarant/Representative, the process ends with 'Time Limit To Receive Alternative Evidence expired'.

Cross-Check of the Export MRN(s) Process: L4-EXP-01-25-01

Organisation: National Customs Administration

Location: Customs Office of Exit

Constraint:

Description:

The process can be initiated when at least one Export MRN is referenced into the previous documents (document type code N830) data group of the transit declaration and then the following condition is identified by AES at the Customs Office of Exit:

• Transit Presentation Notification Recorded.

When the above condition is met, the flow continues as per the below:

AES at the Customs Office of Exit identifies whether all Export MRN(s) mentioned in the Transit Presentation Notification are known and the declaration data are available. At this point, the following may occur:

- 1. Some of the Export MRN(s) are unknown to the Customs Office of Exit and thus the process 'L4-EXP-01-19-Handle Diversion' is initiated. At this point, the following may occur:
 - 1.1. The AER Responses received were not all positive. The process ends at this point. The initial process that called this one can now resume.
 - 1.2. The AER Responses received were all positive. AES at the Customs Office of Exit performs the Cross-Check of the Export MRN(s). At this point, the following may occur:
 - 1.2.1. The Cross-Check of all the Export MRN(s) was successful. The flow ends here. The process that call this one may now resume.
 - 1.2.2. The Cross-Check for at least one Export MRN was unsuccessful. The flow ends here. The process that call this one may now resume.
- 2. All the Export MRN(s) are known to the Customs Office of Exit and the Declaration data are available. The flow continues from point 1.1.2. at the point of performing the Cross-Check of the Export MRN(s).

Final situation:

- AER Responses received were not all positive;
- Cross-Check was not successful for all Export MRN(s);
- Cross-Check was successful for all Export MRN(s).

Major Results

R_ Exit results sent

Organisation: National Customs Administration

Location: Customs Office of Exit

In case of Destination Control results received from the Customs Office of Departure, the 'Exit results sent' to the Customs Office of Export and the process ends.

R_ Exit results Available for Export Movement Followed by Transit

Organisation: National Customs Administration

Location: Customs Office of Export

Upon reception of the Exit Results with Control Result Codes either 'A1', 'A4', 'B1' from the Customs Office of Exit, the process ends with 'Exit Results available'.

Minor Results

R_Transit Presentation Notification Response was Negative

Organisation: National Customs Administration

Location: Customs Office of Exit

Due to negative cross-check (before acceptance of the transit declaration), the process ends with 'Transit Presentation Notification Response was Negative'.

R Transit Declaration was Invalidated

Organisation: National Customs Administration

Location: Customs Office of Exit

Due to invalidation of the transit declaration (after the acceptance of the transit declaration), the process ends with 'Transit Declaration was Invalidated'.

R_Enquiry Information code was 'Will not Exit'

Organisation: National Customs Administration

Location: Customs Office of Export

Upon reception of the unsatisfactory Exit Results from the Customs Office of Exit and request for Alternative Evidence from the Declarant/Representative, the process ends with 'Enquiry Information code was 'Will not Exit''.

R_Sufficient Alternative Evidence Available for an Export Movement Followed by Transit

Organisation: National Customs Administration

Location: Customs Office of Export

Upon reception of the unsatisfactory Exit Results from the Customs Office of Exit and request for Alternative Evidence from the Declarant/Representative, the process ends with 'Sufficient Alternative Evidence Available for an Export Movement Followed by Transit'.

R_Time Limit To Receive Alternative Evidence expired

Organisation: National Customs Administration

Location: Customs Office of Export

Upon reception of the unsatisfactory Exit Results from the Customs Office of Exit and request for Alternative Evidence from the Declarant/Representative, the process ends with 'Time Limit To Receive Alternative Evidence expired'.

2.18 L4-EXP-01-26-EXPORT DECLARATION INVALIDATION

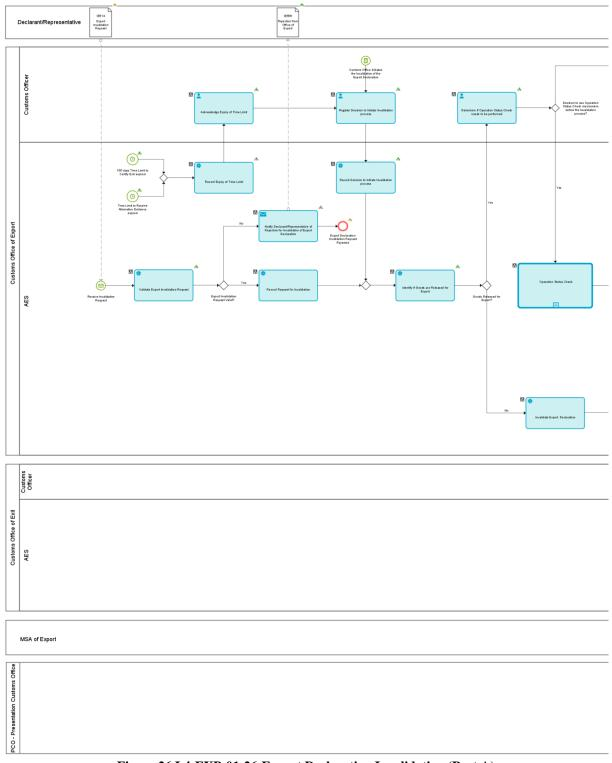


Figure 26 L4-EXP-01-26-Export Declaration Invalidation (Part A)

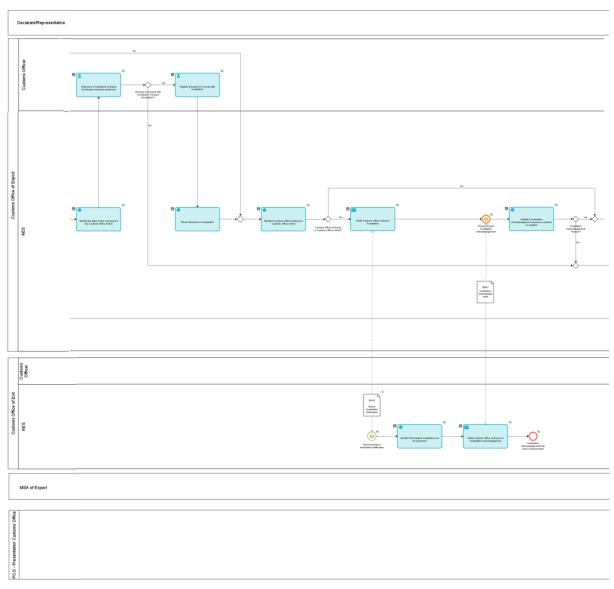


Figure 27- L4-EXP-01-26-Export Declaration Invalidation (Part B)

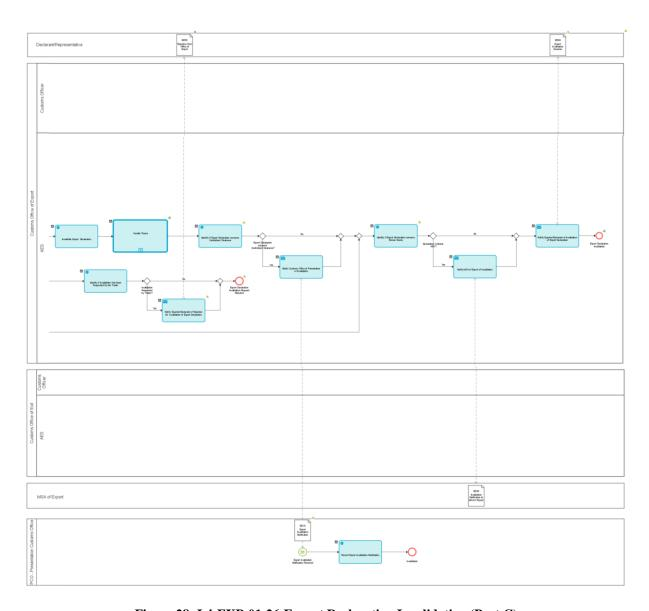


Figure 28- L4-EXP-01-26-Export Declaration Invalidation (Part C)

Major Events

E_Receive Invalidation Request

Organisation: National Customs Administration

Location: Customs Office of Export

AES at the Customs Office of Export receives an Export Declaration Invalidation request via an 'Export

Invalidation Request' (IE514) message.

E Time Limit to Certify Exit Expired

Organisation: National Customs Administration

Location: Customs Office of Export

Time Limit to Certify Exit expires at the Customs Office of Export.

E_Time Limit to Receive Alternative Evidence Expired

Organisation: National Customs Administration

Location: Customs Office of Export

Time Limit to Receive Alternative Evidence expires at the Customs Office of Export.

E_Customs Officer Initiates the Invalidation of Export Declaration

Organisation: National Customs Administration

Location: Customs Office of Export

Customs Officer decides to initiate the Invalidation process.

E_Receive Export Invalidation Notification

Organisation: National Customs Administration

Location: Customs Office of Exit

AES at the Customs Office of Exit receives an Export Invalidation Notification via an 'Export Invalidation

Notification' (IE510) message.

E_Export Invalidation Notification Received

Organisation: National Customs Administration

Location: Presentation Customs Office - PCO

An Export Invalidation Notification has been received at PCO.

Processes

Export Declaration Invalidation	Process: L4-EX 01-26
Organisation: National Customs Administration	
Location: Customs Office of Exit	
Constraint:	
Description:	
Customs Office of Export	

The process starts with one of the following events:

- Customs Office of Export receives an Invalidation request from the Declarant/Representative;
- Customs Officer decides to Initiate the Invalidation process for a movement;
- Time limit to Certify Exit expires OR Time limit to Receive Alternative Evidence expires.
- 1. The Customs Office of Export receives an Invalidation Request via an 'Export Invalidation Request' (IE514) from the Declarant/Representative. Then, AES validates the Export Invalidation Request and based on the outcome of the validation, two cases may occur:
 - 1.1. Export Declaration Invalidation Request is valid, AES records the Invalidation Request and the process continues at point 4.
 - 1.2. Export Declaration Invalidation Request is invalid, AES notifies the Declarant/Representative of the invalid Invalidation Request via a 'Rejection from Office of Export' (IE556) and the process ends at this point with outcome 'Export Declaration Invalidation Request Rejected'.
- 2. The Customs Officer decides to initiate the Invalidation process and registers his/her decision. The process continues at point 4.
- 3. Time limit to Certify Exit or Time limit to Receive Alternative Evidence expires and then AES records the expiry of the timer. The Customs Officer acknowledges the expiry of the timer and registers the decision to initiate the Invalidation process and the process continues at point 4.
- 4. AES identifies if the Goods are Release for Export and based on the outcome, two cases may occur:
 - 4.1. Goods Released for Export. The Customs Officer determines if the Operation Status Check needs to be performed and based on the outcome, two cases may occur:
 - 4.1.1. Customs Officer decides to perform Operation Status Check and the process continues with L4-EXP-01-17-Operation Status Check call-activity. AES identifies the outcome of Operation Status Check call-activity and the Customs Officer determines whether to proceed with the Export Declaration Invalidation or not and based on the decision, two cases may occur:
 - 4.1.1.1 Decision to proceed with Export Declaration Invalidation. The Customs Officer registers the decision to proceed with Export Declaration invalidation and AES records it. The process continues at point 4.2.
 - 4.1.1.2. Decision not to proceed with Export Declaration Invalidation and the process continues at point 4.1.2.3.1.
 - 4.1.2. Customs Officer decides not to perform Operation Status Check and the process continues at point 4.2.
 - 4.1.3. AES identifies if the Customs Office of Export is also the Customs Office of Exit and based on the outcome, two cases may occur:
 - 4.1.3.1. Customs Office of Export is also the Customs Office of Exit and the process continues at point 4.1.2.3.1.
 - 4.1.3.2. Customs Office of Export is not also the Customs Office of Exit. Then AES notifies Customs Office of Exit of the Invalidation Request via an 'Export Invalidation Notification' (IE510) message. AES receives the Invalidation Acknowledgement Response from the Customs Office of Exit via 'Invalidation Acknowledgement' (IE591) message and then identifies whether the Invalidation Acknowledgement Response is Positive or Negative. Based on the outcome, two cases may occur:
 - 4.1.3.2.1. Invalidation Acknowledgement Response is Positive. AES Invalidates the Export Declaration and the timers are handled at this point which means that after the Export Declaration Invalidation, the relevant timer(s) stop, the process continues with L4-EXP-01-23-01 Handle Timer call-activity. It means that after exit results or exit notification were received or alternative evidence were registered, the relevant timer(s) stop. AES identifies if the Export Declaration concerns Centralised Clearance and based on the outcome, two cases may occur:
 - 4.1.3.2.1.1. Export Declaration concerns Centralised Clearance. AES notifies the Presentation Customs Office of Invalidation via an 'Export Invalidation Notification' (IE510) message sent from the Customs Office of Export

(acting as Supervising Customs Office) and the process continues at point 6.

- 4.1.3.2.1.2. Export Declaration doesn't concern Centralised Clearance and the process continues at point 6.
- 4.1.3.2.2. Invalidation Acknowledgement Response is negative. AES identifies if Invalidation Request has been lodged by the Trader and based on the outcome, two cases may occur:
 - 4.1.3.2.2.1. Invalidation requested by the Trader. AES notifies the Declarant/Representative via an 'Rejection from Office of Export' (IE556) message and the process ends at this point and the outcome is 'Export Declaration Invalidation Request Rejected'.
 - 4.1.3.2.2.2. Invalidation was not requested by the Trader and the process ends at this point and the outcome is 'Export Declaration Invalidation Request Rejected'.
- 5. Goods are not released for Export. AES invalidates the Export Declaration and the process continues at point 6.
- 6. AES Identifies in the Export Declaration concerns Excise Goods and based on the outcome, two cases may occur:
 - 6.1. Export Declaration concerns Excise Goods and AES notifies the MSA of Export. The process continues at point 7.
 - 6.2. Export Declaration does not concern Excise Goods and the process continues at point 7.
- 7. AES notifies the Declarant/Representative of the Invalidation of the Export Declaration via an 'Export Invalidation Decision' (IE509) message. The movement state is changed to 'Invalidated' and the process ends at this point.

Final Situation:

• AES notifies the Declarant/Representative of the Export Declaration Invalidation and the movement state is changed to 'Invalidated'.

Customs Office of Exit

- 1. The process is triggered when the Customs Office of Exit receives an Export Invalidation Notification via an 'Export Invalidation Notification' (IE510) message.
- 2. AES identifies is invalidation can be performed.
- 3. AES send back to the Customs Office of Export a Positive or a Negative Invalidation Acknowledgment Response via an 'Invalidation Acknowledgement' (IE591) message. In case of positive Invalidation Acknowledgement, the movement state changes to "Invalidated".
- 4. The process ends at this point with outcome 'Invalidation Acknowledgement has been communicated'.

Presentation Customs Office - PCO

- 1. The process is triggered when the Presentation Customs Office (PCO) receives an 'Export Invalidation Notification' message (IE510).
- 2. AES at the PCO records the Export Invalidation Notification and the movement state is set to 'Invalidated', which is a final state. The process ends at this point.

Final Situation:

- After sending the 'Invalidation Acknowledgement' (IE591) to the Customs Office of Export, the process ends at this point with outcome 'Invalidation Acknowledgement has been communicated'.
- After AES records the Export Invalidation Notification at the PCO, the process ends and the movement state is set to 'Invalidated' at the PCO.

Major Results

R_Export Declaration Invalidated

Organisation: National Customs Administration

Location: Customs Office of Export

The Export Declaration is invalidated. This is a final state.

Minor Results

R_Export Declaration Invalidation Request Rejected

Organisation: National Customs Administration

Location: Customs Office of Export

The Export Declaration Invalidation Request was invalid and thus was rejected.

R_Export Declaration Invalidation Request Rejected

Organisation: National Customs Administration

Location: Customs Office of Export

The Invalidation Acknowledgement Response from Customs Office of Exit was negative and this the Export Declaration Invalidation Request was rejected.

R_Invalidation Acknowledgement has been communicated

Organisation: National Customs Administration

Location: Customs Office of Exit

The Invalidation Acknowledgement Response has been sent from Customs Office of Exit to the requesting Customs Office of Export.

R Invalidated

Organisation: National Customs Administration

Location: Presentation Customs Office - PCO

The movement state at PCO is set to 'Invalidated', which is a final state.

2.19 L4-EXP-01-27-HANDLE GOODS MOVEMENT ADDITIONAL INFORMATION

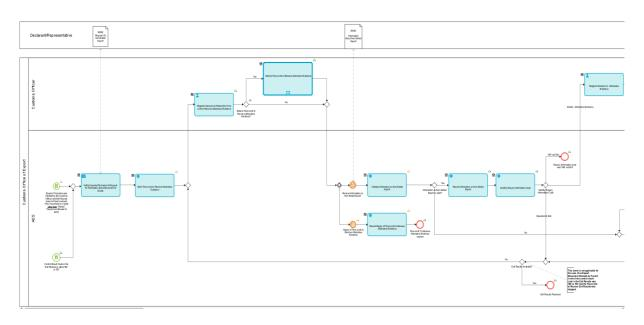


Figure 29- L4-EXP-01-27-Handle Goods Movement Additional Information (Part A)

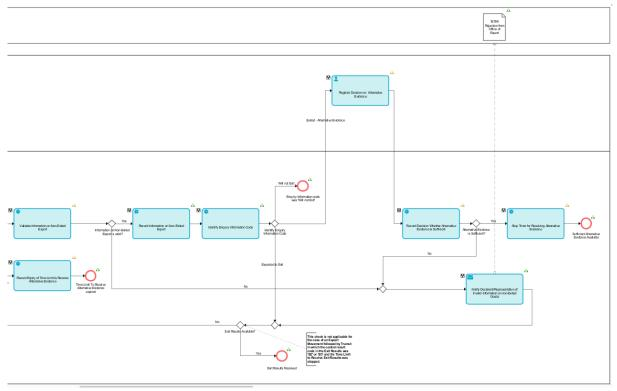


Figure 30- L4-EXP-01-27-Handle Goods Movement Additional Information (Part B)

Major Events

E_Enquiry Procedure was initiated by the Customs Officer and Exit Results have not been received (The movement is in state other than 'Exited'', 'Goods Not Allowed to Exit')

Organisation: National Customs Administration

Location: Customs Office of Export

Enquiry Procedure was initiated by the Customs Officer after the expiration of the time limit to Receive Exit results and the movement is in state other than 'Exited', 'Goods not Allowed to Exit'.

E_Control Result Code in the Exit Results of an Export Movement followed by Transit is either 'B2' or 'B3'

Organisation: National Customs Administration

Location: Customs Office of Export

The control result code in the exit results is 'B2' or 'B3' in the case of an export movement that will be followed by transit.

Handle Goods Movement Additional Information	Process: 01-27	L4-EXP-
Organisation: National Customs Administration		
Location: Customs Office of Export		
Constraint:		

Description:

The process of Handling Goods Movement Additional Information can be initiated with two possible start events as listed below:

- Enquiry Procedure was initiated by the Customs Officer and Exit Results have not been received (The movement is in state other than 'Exited', 'Goods not Allowed to Exit');
- Control Result Code in the Exit Results is either 'B2' or 'B3'.

When AES at the Customs Office of Export identifies one of the above, the following occurs:

AES at the Customs Office of Export notifies the Declarant/ Representative requesting information about the movement of the goods via a 'Request on Non-Exited Export' (IE582) message. At this point, the Time Limit to Receive Alternative Evidence (60 days - extendable) is initiated. Following this, the Customs Officer registers the decision to extend the Time Limit to Receive Alternative Evidence. The two following cases may occur:

- 1. The Customs Officer decides to Extend the Time Limit to Receive Alternative Evidence and the process 'L4-EXP-01-08-05-Extend Time Limit To Receive Alternative Evidence' is initiated. Upon the execution of this process, the flow continues and merges with the flow of point 2, after the decision of the Customs Officer to not extend the Time Limit to Receive Alternative Evidence.
- 2. The Customs Officer does not extend the Time Limit to Receive Alternative Evidence. The following cases may occur at this point:
 - 2.1. AES at the Customs Office of Export receives an 'Information on Non-Exited Export' (IE583) message from the Declarant/Representative. AES validates the received message and then records it. At this point, the following may occur:
 - 2.1.1. The validation of 'Information on Non-Exited Export' (IE583) was successful. AES records the 'Information on Non-Exited Export' (IE583) message and subsequently identifies the Enquiry Information Code declared by the Trader. Based on the Enquiry Information Code declared in 'Information on Non-Exited Export' (IE583), the following cases may occur:
 - 2.1.1.1. The Enquiry Information Code in 'Information on Non-Exited Export' (IE583) message is 'Will not Exit'. The flow stops here. The initial process that called this process may resume.

- 2.1.1.2. The Enquiry Information Code in 'Information on Non-Exited Export' (IE583) message is 'Expected to Exit'. The flow continues from point 2.1.2.1.
- 2.1.1.3. The Enquiry Information Code is 'Exited-Alternative Evidence'. The Customs Officer registers the decision on Alternative Evidence. AES at the Customs Office of Export records the decision on Alternative Evidence. At this point the following cases may occur:
 - 2.1.1.3.1. The provided Alternative Evidence is considered sufficient in order to certify the exit of the goods. AES at the Customs Office of Export stops the time limit to Receive Alternative Evidence and the flow stops here. The initial process that called this process may resume.
 - 2.1.1.3.2. The provided Alternative Evidence is considered insufficient in order to certify the exit of the goods. The flow continues from point 2.1.2.
- 2.1.2. The validation of 'Information on Non-Exited Export' (IE583) was not successful. AES notifies the Trader via a 'Rejection from Office of Export' (IE556) message.
 - 2.1.2.1. At this point, AES checks whether the Exit Results are available at the Customs Office of Export (this check is not applicable for the case of an Export movement followed by Transit) in which the Control Results Code in the Exit Results is either 'B2' or 'B3' and the Time Limit to Receive Exit Results was stopped). The following may occur:
 - 2.1.2.1.1. The Exit Results are available to the Customs Office of Export. The process ends here. The initial process that called this process may now resume.
 - 2.1.2.1.2. The Exit Results are not available to the Customs Office of Export. The flow continues from the beginning of the process. Specifically, from the point after the Time Limit to Receive Alternative Evidence is initiated.
- 2.2. The time Limit to Receive Alternative Evidence Expires. AES at the Customs Office of Export records this time limit expiry and the process stops here. The initial process that called this process can now resume from that point.

Final situation:

The possible final situations for this process are the following:

- Time Limit to Receive Alternative Evidence expired;
- Exit Results Received;
- Enquiry Information Code 'Will not Exit';
- Sufficient Alternative Evidence Available.

Major Results

R_Enquiry Information code was 'Will not Exit'

Organisation: National Customs Administration

Location: Customs Office of Export

The Declarant/Representative informed the Customs Office of Export that the goods will not exit the Customs Territory of the Union.

R_Exit Results Received

Organisation: National Customs Administration

Location: Customs Office of Export

AES at the Customs Office of Export has received the Exit Results from the Customs Office of Exit.

R_Sufficient Alternative Evidence Available

Organisation: National Customs Administration

Location: Customs Office of Export

The provided alternative evidence is considered sufficient in order to confirm the exit of the goods.

3. AES - EXIT SUMMARY DECLARATION

3.1 INTRODUCTION

This section presents the various business process threads related to the Exit Summary Declaration which is used when goods are to be taken out of the customs territory of the Union and a customs declaration or a re-export declaration is not lodged as pre-departure declaration. (in case goods leaving the customs territory of the Union are not assigned to a customs approved treatment or use for which a customs declaration is required (the latter being dealt with in section 2).)

3.2 L4-EXP-01-10-EXIT SUMMARY DECLARATION-PROCESS REGISTRATION AND ARRIVAL

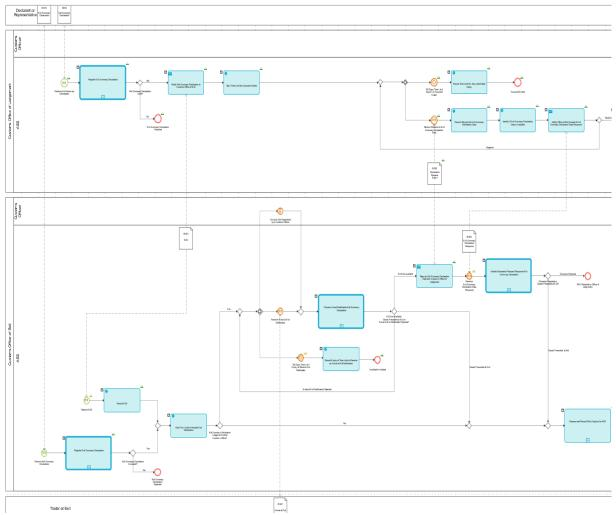


Figure 31: L4-EXP-01-10-Exit Summary Declaration-Process Registration and Arrival (Part A)

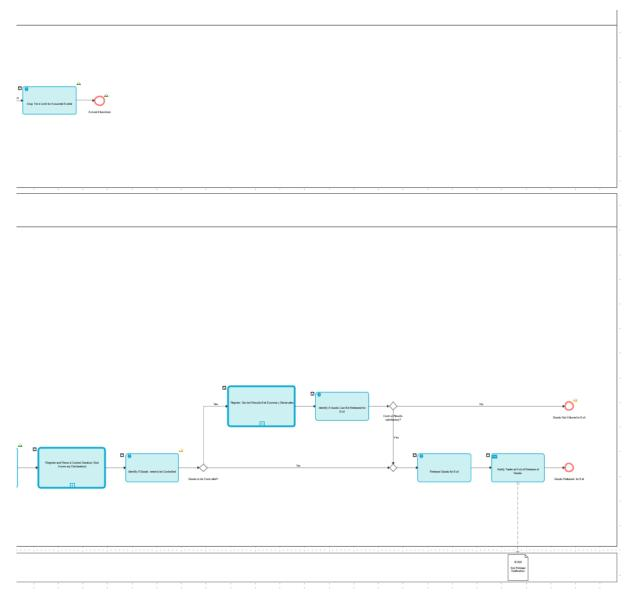


Figure 32: L4-EXP-01-10-Exit Summary Declaration-Process Registration and Arrival (Part B)

Major Events

E_Exit Summary Declaration Received

Organisation: National Customs Administration

Location: Customs Office of Exit

AES at Customs Office of Exit receives the Exit Summary Declaration from the Person lodging the EXS in an electronic format.

E_Exit Summary Declaration Received

Organisation: National Customs Administration

Location: Office of Lodgement

AES at Customs Office of Lodgement receives the Exit Summary Declaration from the Person lodging the EXS in an electronic format.

E_EXS Received
Organisation: National Customs Administration
Location: Customs Office of Exit
AES receives the Exit Summary Declaration from Customs Office of Lodgement.

Processes

Exit Summary Declaration-Process Registration and Arrival	Process: 01-10	L4-EXP-
Organisation: National Customs Administration		
Location: Customs Office of Exit, Customs Office of Lodgement		
Constraint:		

Description:

This BPM depicts the process that occurs when goods that will leave the territory are not bound by the export formalities of L4-EXP-01-01.

- 1. At the Customs Office of Lodgement the process concerning an exit summary declaration has one start event:
 - Receive 'Exit Summary Declaration' (IE615)
 - 1.1. AES registers the 'Exit Summary Declaration' (IE615) and the process continues with L4-EXP-01-10-07-Register Exit Summary Declaration.
 - 1.1.1. If the Exit Summary Declaration is invalid, AES notifies the Declarant/Representative via 'Rejection from Office of Exit' (IE557) and the process stops at this point.
 - 1.1.2. If the Exit Summary Declaration is valid then the state is changed to 'Registered' and AES communicates the 'EXS' (IE601) to the Customs Office of Exit. The process continues and AES starts the time limit for Assumed Exited. At this point one of the following cases is fulfilled:
 - 1.1.2.1. The time limit for Assumed Exited expires. AES records the time limit expiration and the movement state is set to 'Assumed Exited'.
 - 1.1.2.2. The Customs Office of Lodgement receives the 'Declaration Request Export' (IE502) from Customs Office of Exit requesting the Export Declaration Data in case of diversion. AES records the request for Exit Summary Declaration Data and identifies if it is available at Customs Office of Lodgement. AES responds to the Customs Office of Exit with the 'Exit Summary Declaration Response' (IE603) which can be either positive or negative. At this point one of the following cases may occur:
 - 1.1.2.2.1. If the 'Exit Summary Declaration Response' (IE603) is negative, the Timer for Assumed Exited at the Customs Office of Lodgement continues.
 - 1.1.2.2.2. If the 'Exit Summary Declaration Response' (IE603) is positive, the Timer for Assumed Exited stops and the state is changed to 'Arrived Elsewhere' at the Customs Office of Lodgement.

At this point the process at the Customs Office of Lodgement ends.

- 2. At the Customs Office of Exit, the process concerning an exit summary declaration has two start events:
 - Receive 'Exit Summary Declaration' (IE615)
 - Receive 'EXS' (IE601)

Two cases may occur:

2.1. If the 'Exit Summary Declaration' (IE615) is received, AES registers the 'Exit Summary

- Declaration' (IE615) and the process L4-EXP-01-10-07-Register Exit Summary Declaration is executed. The state is changed to 'Registered' and the process continues from point 2.3. In case the Exit Summary Declaration is invalid, the process stops at this point.
- 2.2. If the 'EXS' (IE601) is received, AES records the EXS and the process continues from point 2.3.
- 2.3. The Timer to Receive Exit Notification starts at this point. The process continues and two cases may occur based on whether the Exit Summary Declaration was lodged at another Customs Office:
 - 2.3.1. If it wasn't lodged at another Customs Office, the process continues from point 2.4.
 - 2.3.2. If it was lodged at another Customs Office, one of the following cases is fulfilled:
 - 2.3.2.1. If the 'Arrival at Exit' (IE507) notification was received from the Trader at Exit or if the 'Arrival at Exit' (IE507) notification was registered by a Customs Officer, AES processes the Arrival at Exit Notification. The process is the same for both cases and continues with L4-EXP-01-10-03-Process Arrival Notification-Exit Summary Declaration. The process may result in one of the following three outcomes:
 - 2.3.2.1.1. If Goods Presented at Exit, the process continues from point 2.4.
 - 2.3.2.1.2. If Arrival at Exit Notification Rejected, then the Timer to Receive Arrival at Exit Notification will remain active and the process will continue from point 2.3.2 until a valid Arrival at Exit Notification is received or until the Timer expires.
 - 2.3.2.1.3. If EXS is not available, then AES will request the Exit Summary Declaration Data via a 'Declaration Request Export' (IE502) from the Customs Office of Lodgement and after receiving the 'Exit Summary Declaration Data Response' (IE603), it handles the response and the process will continue with L4-EXP-01-10-04-Handle Declaration Request Response Exit Summary Declaration. The process continues and may result in one of the following outcomes:
 - 2.3.2.1.3.1. If the outcome is a Positive response, then the Goods are presented at Exit and the process continues from point 2.4.
 - 2.3.2.1.3.2. If the outcome is a Negative response, the state is change to 'Diversion Rejected' and the process stops at this point.
 - 2.3.2.2. If the 150 days time limit to Receive Arrival at Exit Notification expires, AES Records the Expiry of the time limit to Receive Arrival at Exit Notification.
 - Invalidation process is initiated and the process L4-EXP-01-03-05-Invalidate Export Declaration is executed.
- 2.4. The process L4-EXP-01-01-01-02-Request and Record Risk Analysis is executed. The process continues with L4-EXP-01-10-02-Register and Record Control Decision-Exit Summary Declaration. AES then identifies whether the goods should be controlled or not. Two cases may occur:
 - 2.4.1. Decision not to control the goods so the state is changed to 'Goods Ready to be Released', AES notifies that Trader at Exit regarding the release of the goods via an 'Exit Release Notification' (IE525). The outcome of the process is 'Goods Released for Exit' and the process ends here (the state at the Customs Office of Exit is changed either to 'Goods Released for Immediate Leave' in case of no storing, or to 'Goods Held for Storing' in case of storing of goods.).
 - 2.4.2. Decision to control the goods, the state is changed to 'Under Control' and the process continues with L4-EXP-01-10-05-Register Control Results-Exit Summary Declaration.
 - AES then checks if the control results were satisfactory and two cases may occur:
 - 2.4.2.1. Control Results were satisfactory and the goods are released for Exit, AES notifies that Trader at Exit regarding the release of the goods via an 'Exit Release Notification' (IE525). The outcome of the process is 'Goods Released for Exit' and the process ends here (the state at the Customs Office of Exit is changed either to 'Goods Released for Immediate Leave' in case of no storing, or to 'Goods Held for Storing' in case of storing of goods.).
 - 2.4.2.2. Control Results were not satisfactory so the goods are not released for Exit, the state is changed to 'Goods Not Allowed to Exit' which is a final state and the process stops at this point.

Final Situation:

- Decision not to control the goods or control results were satisfactory, goods are released for Exit,
 AES notifies the Trader at Exit via an 'Exit Release Notification' (IE525) and the outcome of the
 process is 'Goods Released for Exit' (the state at the Customs Office of Exit is changed either to
 'Goods Released for Immediate Leave' in case of no storing, or to 'Goods Held for Storing' in case
 of storing of goods.);
- Control results were not satisfactory, so goods were not released for Exit and the state is changed to 'Goods Not Allowed to Exit'.

Register Exit Summary Declaration	Process: 01-10-07	L4-EXP-
Organisation: National Customs Administration		

Location: Customs Office of Exit

Constraint: Description:

- 1. The process L4-EXP-01-10-07-Register Exit Summary Declaration is initiated with the reception of the Exit Summary Declaration.
- 2. AES validates the Exit Summary Declaration, and then two cases may occur:
 - 2.1. Exit Summary Declaration is valid, AES generates MRN for this Exit Summary Declaration, AES notifies the Trader at Exit of the registration of the Exit Summary Declaration via an 'Exit Summary Declaration Acknowledgement' (IE628) message, Time Limit to Exit the Goods After Lodgement of Exit Summary Declaration starts at this point, the process continues with L4-EXP-01-01-02-Request and Record Risk Analysis, the state is changed to 'Registered' and the process ends.
 - 2.2. Exit Summary Declaration is invalid, AES notifies the Trader at Exit of the Rejection of the Exit Summary Declaration via message 'Rejection from Office of Exit' (IE557) and the process stops at this point until a new Exit Summary Declaration is received.

The process which initiated this process can now continue.

Final situation:

• State of the movement is set to 'Registered'

Register and Record Control Decision-Exit Summary Declaration	Process: 01-10-02	L4-EXP-
Organisation: National Customs Administration		
Location: Office of Exit		

Constraint:

Description:

The process L4-EXP-01-10-02- Register and Record Control Decision-Exit Summary Declaration is initiated with the registered decision of the Customs Officer on whether to control the goods.

Two cases may occur:

1. The Customs Officer registers the decision to control the goods:

The Customs Officer registers the decision to control in AES and the type of controls to be performed. The movement state is set to 'Under Control'. The trader at exit and, where different, also the party lodging the EXS, is notified with an 'Exit Control Decision Notification' (IE561) of the decision to control as he is the person lodging the exit summary declaration, in order to allow him to be present during the control. The process which initiated this process can now continue.

2. The Customs Officer registers decision not to control the goods:

The Customs Officer records in AES the decision not to control the consignment. The goods are ready to be released for exit. The movement state is set to 'Goods ready to be released'. The process which initiated this process can now continue.

Final situation:

One of the following decisions is registered:

- No control at all, the movement state is set to 'Goods Ready to be Released';
- Controls will be performed and the movement state is set to 'Under Control'.

Process Arrival Notification-Exit Summary Declaration	Process: 01-10-03	L4-EXP-
Organisation: National Customs Administration		
Location: Customs Office of Exit	·	

Constraint:

The Customs Office of Exit may not know whether the provided MRN in the arrival notification (IE507) relates to an Exit Summary declaration. If AES cannot find the data related to the provided MRN, a 'Declaration Request Export' (IE502) is sent in any case. This process is therefore used for exit summary declarations processing.

Description:

- 1. Goods are presented to the Office of Exit and two cases may occur:
 - 1.1. Trader at Exit lodges the 'Arrival at Exit' (IE507) notification and AES validates the Arrival at Exit Notification.

Two cases may occur:

- 1.1.1. 'Arrival at Exit' (IE507) notification is valid and the process continues from point 2.
- 1.1.2. 'Arrival at Exit' (IE507) notification is invalid, AES notifies the Trader at Exit with 'Rejection from Office of Exit' (IE557) and the outcome of this process is 'Arrival at Exit Notification Rejected'. The process which initiated this process can now continue.
- 1.2. Customs Officer at Customs Office of Exit registers the Arrival at Exit Notification, AES records the Arrival at Exit Notification and the process continues from point 2.
- 2. AES identifies if EXS data is available.

Two cases may occur:

- 2.1. EXS data is available so AES records the Arrival at Exit Notification and the outcome of this process is 'Goods Presented at Exit'. The process which initiated this process can now continue.
- 2.2. EXS data is not available so the outcome of this process is 'EXS not available'. The process which initiated this process can now continue.

Final situation:

- If the exit summary declaration data is available at the Customs Office of Exit, the movement state is set to 'Goods Presented at Exit'.
- If the exit summary declaration data is not available at the Customs Office of Exit, the outcome of the process is 'EXS not available'.
- If the Arrival at Exit Notification is invalid, AES notifies the Trader at Exit and the outcome of the process is 'Arrival at Exit Notification Rejected'.

Handle Declaration Request Response-Exit Summary Declaration	Process: 01-10-04	L4-EXP-
Organisation: National Customs Administration		

Location: Customs Office of Exit

Constraint:

The AES of the Customs Office of Exit having previously sent out a 'Declaration Request Export' (IE502) must be able to receive and process following possible responses:

- 'Exit Summary Declaration Response' (IE603), including the requested Exit Summary Declaration data or
- 'Exit Summary Declaration Response' (IE603), not including the requested Exit Summary Declaration data.

Description:

- 1. The Customs Office of Exit receives the response from the Customs Office of Lodgement regarding a requested Exit Summary Declaration.
- 2. AES records the Exit Summary Declaration Data Response. Based on whether the response was positive or negative, two cases may occur:
 - 2.1. If the Exit Summary Declaration Data is available, the movement state is changed to 'Goods presented at Exit'.
 - 2.2. If the Exit Summary Declaration Data is not available, AES notifies the Trader about the rejection with a 'Diversion Rejection Notification' (IE521) and the movement state is changed to 'Diversion Rejected'.

The process which initiated this process can now continue.

Final situation:

- If the Exit Summary Declaration Data Response is positive the movement state is changed to 'Goods presented at Exit'.
- If the Exit Summary Declaration Data Response is negative, the Trader at Exit is informed accordingly, and the movement state is changed to 'Diversion Rejected'.

Register Control Results-Exit Summary Declaration	Process: 01-10-05	L4-EXP-
Organisation: National Customs Administration		
Location: Customs Office of Exit		
Constraint:		

Description:

The process L4-EXP-01-10-05-Register Control Results-Exit Summary Declaration is initiated when the Customs Officer at the Office of Exit registers the results of a control in AES. AES records the control results. Based on the control results, two cases may occur:

- 1. If control results are satisfactory, the movement state is changed to 'Goods Ready to Released'.
- 2. If control results are not satisfactory, AES notifies the Trader at Exit with an 'Exit Release Rejection' (IE522) and the movement state is changed to 'Goods Not Allowed to Exit'.

The process which initiated this process can now continue.

Final situation:

- If control results are satisfactory, the movement state is changed to 'Goods Ready to be Released'.
- If control results are not satisfactory, AES notifies the Trader at Exit with an 'Exit Release Rejection' (IE522) and the movement state is changed to 'Goods Not Allowed to Exit'.

Major Results

R Goods Not Allowed to Exit

Organisation: National Customs Administration

Location: Customs Office of Exit

Due to major discrepancies detected, the goods are not released for exit. This is a final state.

R_Goods Released for Exit

Organisation: National Customs Administration

Location: Customs Office of Exit

The goods have been released for Exit and the state at the Customs Office of Exit is changed either to 'Goods Released for Immediate Leave' in case of no storing, or to 'Goods Held for Storing' in case of storing of goods.

Minor Results

R_Exit Summary Declaration Rejected

Organisation: National Customs Administration

Location: Customs Office of Exit, Customs Office of Lodgement

Exit Summary Declaration is rejected. This is a final state.

R Invalidation Initiated

Organisation: National Customs Administration

Location: Customs Office of Exit

AES initiates the invalidation of the re-export notification or exit summary declaration for which no exit notification has been received within the time limit.

R_Arrival at Exit Notification Rejected

Organisation: National Customs Administration

Location: Customs Office of Exit

The Arrival at Exit Notification is rejected by AES.

R_EXS Rejected by Office of Lodgement

Organisation: National Customs Administration

Location: Customs Office of Exit

The Exit Summary Declaration data is not available in the Customs Office of Lodgement.

R_Assumed Exited

Organisation: National Customs Administration

Location: Customs Office of Lodgement

Time limit for Assumed Exit expires.

R_Arrived Elsewhere

Organisation: National Customs Administration

ne goods were n	resented at another	r Customs Offi	ice of Exit than	the declared one	and the Exit Sum
eclaration Data w	as available at the	Customs Offic	e of Lodgement		

Document version 3.30 EN dated 19/07/2021 Confidentiality: Commission use (CU)

3.3 L4-EXP-01-11-EXIT SUMMARY DECLARATION-PROCESS EXIT

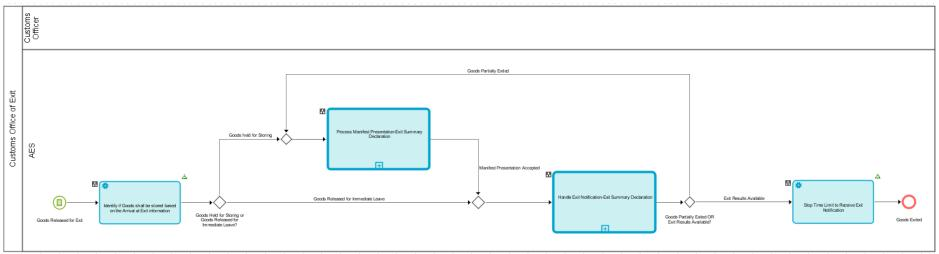


Figure 33: L4-EXP-01-11-Exit Summary Declaration-Process Exit

Major Events

E_ Goods Released for Exit
Organisation: National Customs Administration
Location: Customs Office of Exit
AES at Customs Office of Exit has determined that the goods can be released for exit.

Processes

Exit Summary Declaration-Process Exit	Process: 01-11	L4-EXP-
Organisation: National Customs Administration		
Location: Customs Office of Exit		
Constraint:		

Description:

This process is triggered by an end event included in one of the following processes:

L4-EXP-01-10-Exit Summary Declaration-Process Registration and Arrival or L4-EXP-01-13-04-Release Goods for Exit-Re-Export Notification.

- 1. The process starts with the Goods Released for Exit.
- 2. AES identifies if the goods shall be stored based on the 'Exit Release Notification' (IE525). The following cases may occur:
 - 2.1. Goods are released for immediate leave and the process continues from point 3.
 - 2.2. Goods are held for storing and the process continues with L4-EXP-01-11-01-Process Manifest Presentation-Exit Summary Declaration. Manifest Presentation is accepted, and the process continues from point 3.
- 3. The process L4-EXP-01-11-02-Handle Exit Notification-Exit Summary Declaration is executed. The following cases may occur:
 - 3.1. Exit Results are Available and
 - 3.1.1. AES stops the time limit to Receive Exit Notification.
 - 3.1.2. State is changed to 'Exited' and the process ends at this point.
 - 3.2. Goods are "Partially Exited" and the process continues from point 2.2 until a Manifest Presentation, with "final shipment" designation is received.

Final Situation:

The Exit Results are available, the state is changed to 'Exited' and the process ends at this point.

Process Manifest Presentation-Exit Summary Declaration	Process: 01-11-01	L4-EXP-
Organisation: National Customs Administration		
Location: Customs Office of Exit		
Constraint:		

National variants are possible depending on the local organisations.

It must be possible to receive and process amendments of the presented manifest (i.e. mainly reduction of the cargo, and/or its increase), not described here.

Description:

AES receives a 'Manifest Presentation' (IE547) from the Trader at Exit and validates the Manifest presentation. Based on the outcome of the validation, two cases may occur:

- 1. Manifest presentation is valid, AES records the Manifest presentation, notifies the Trader at Exit of the Manifest Presentation Acceptance via a positive 'Manifest Validation' (IE548) and the movement state is changed to either "Goods Released for Immediate Leave" or "Goods Released for Immediate Leave (Partial)". The outcome of the call-activity is 'Manifest Presentation Accepted' and the process ends at this point.
- 2. Manifest presentation is invalid, AES notifies the Trader at Exit of the Manifest Presentation Rejection via a negative 'Manifest Validation' (IE548) and the process returns to the start of the model, waiting for a valid 'Manifest Presentation' (IE547).

Final Situation:

Manifest Presentation is accepted.

Handle Exit Notification-Exit Summary Declaration	Process: 01-11-02	L4-EXP-
Organisation: National Customs Administration		

Organisation: National Customs Administration

Location: Customs Office of Exit

Constraint:

Description:

This process is initiated when a Manifest Presentation is Accepted or the Goods are Released for Immediate Leave.

- 1. One of the following two cases is fulfilled:
 - 1.1. Exit Information is available through Commercial or Port or Transport system and AES records the Exit Information and the process continues from point 2.
 - 1.2. An 'Exit Notification' (IE590) is received and AES performs validation. Based on the outcome of the Exit Notification validation, two cases may occur:
 - 1.2.1. Exit Notification is valid, AES records the Exit Notification and the process continues from point 2.
 - 1.2.2. Exit Notification is invalid and AES notifies the Trader at Exit of the invalid Exit Notification via a 'Rejection from Office of Exit' (IE557). The process continues from point 1.
- 2. AES identifies if Exit Information/'Exit Notification' (IE590) refers to Partial Exit. Based on the outcome of the previous check, two cases may occur:
 - 2.1. Exit Information/'Exit Notification' (IE590) refers to Partial Exit, the movement state is changed to 'Partially Exited' and the process ends at this point.
 - 2.2. Exit Information/'Exit Notification' (IE590) doesn't refer to Partial Exit and the process ends at this point with the outcome 'Exit Results Available', having the movement state 'Exited'.

Final Situation:

- If the Exit Information/'Exit Notification' (IE590) refers to Partial Exit then the state is changed to 'Partially Exited' and the process ends at this point.
- If the Exit Information/'Exit Notification' (IE590) doesn't refer to Partial Exit then the process ends at this point with outcome 'Exit Results Available' and movement state turns to 'Exited'.

Major Results

R_Goods Exited Organisation: National Customs Administration Location: Customs Office of Exit

The goods have exited the customs territory.	

3.4 L4-EXP-01-12-AMENDMENT OF EXIT SUMMARY DECLARATION

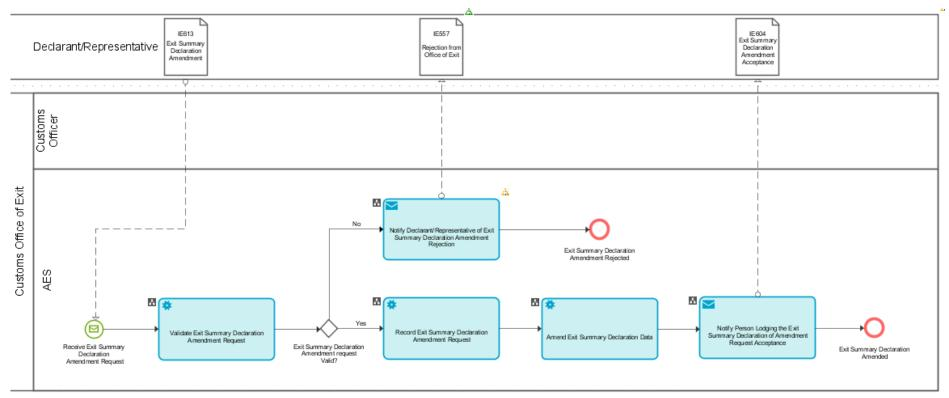


Figure 34: L4-EXP-01-12-Amendment of Exit Summary Declaration

Major Events

E Declarant/Representative submits an amendment

Organisation: Person Lodging the Exit Summary Declaration or Representative at Exit

Location: Premises of the Person Lodging the Exit Summary Declaration or of the Representative at Exit

The Declarant/Representative submits an amendment to his/her declaration.

Processes

Amendment of Exit Summary Declaration	Process: 01-12	L4-EXP-
Organisation: National Customs Administration		
Location: Customs Office of Exit		

Constraint:

This process is only used if an amendment request with 'Exit Summary Declaration Amendment' (IE613) is received.

The amendment request must be sent to an Office which is located in the same Member State as the previously declared Office of Exit (i.e. the initial Exit Summary Declaration must be available in the national system).

The amendment request cannot be sent to the Customs Office of Lodgement.

The amendment request can be accepted only if it is sent by the Person lodging the Exit Summary Declaration (if he has access to the Customs AES at Exit) or by his/her Representative at Exit declared in the initial 'Exit Summary Declaration' (IE615).

An amendment request may concern the creation, modification or deletion of data within an Exit Summary Declaration (e.g. adding, modifying or deleting goods items in an Exit Summary Declaration).

Description:

The process starts when an amendment request is submitted by the Declarant/Representative using electronic means via an 'Exit Summary Declaration Amendment' (IE613) message. It contains all values of the original declaration altered with the requested amendments.

AES validates the Exit Summary Declaration Amendment request and then two cases may occur:

- 1. If the Exit Summary Declaration Amendment request is valid. AES records the Exit Summary Declaration Amendment request and the declaration data are amended. The process continues and AES notifies the Declarant/Representative of 'Exit Summary Declaration Amendment Acceptance' (IE604). The process ends at this point with 'Exit Summary Declaration Amended'.
- 2. If the Exit Summary Declaration Amendment request is invalid, AES notifies the Declarant/Representative of the Exit Summary Declaration Amendment request rejection with 'Rejection from the Office of Exit' (IE557) and the process ends at this point with 'Exit Summary Declaration Amendment Rejected'.

Final situation:

- If the amendment is rejected, the outcome of the process is 'Exit Summary Declaration Amendment Rejected';
- If the amendment is accepted, the outcome of the process is 'Exit Summary Declaration Amendment Amended'.

Major Results

R_Amendment accepted by Office of Exit

Organisation: National Customs Administration

Location: Premises of the Declarant/Representative.

The amendment is accepted. The acceptance is communicated.

R_Amendment rejected by Office of Exit

Organisation: National Customs Administration

Location: Premises of the Declarant/Representative.

The amendment is rejected. The rejection is communicated.

3.5 L4-EXP-01-22-EXIT SUMMARY DECLARATION/RE-EXPORT NOTIFICATION INVALIDATION

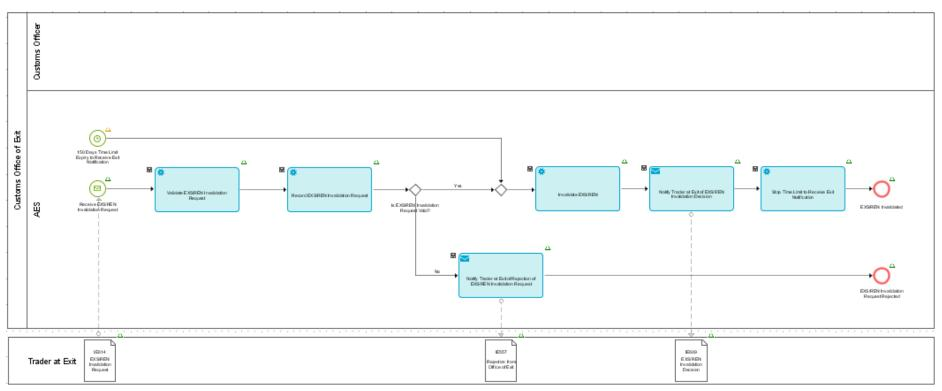


Figure 35 - L4-EXP-01-22-Exit Summary Declaration/Re-Export Notification Invalidation

E_ Receive EXS/REN Invalidation Request
Organisation: National Customs Administration
Location: Customs Office of Exit
AES receives an EXS or REN Invalidation Request from the Trader at Exit.

E_ Time Limit to Receive Arrival at Exit Notification Expires
Organisation: National Customs Administration
Location: Customs Office of Exit
Timer to Receive Arrival at Exit Notification expires at this point.

Processes

Exit Summary Declaration/Re-Export Notification Invalidation	Process: 01-22	L4-EXP-
Organisation: National Customs Administration		
Location: Customs Office of Exit		
Constraint:		
	· · · · · · · · · · · · · · · · · · ·	•

Description:

- 1. The process is triggered when one of the following two cases occur:
 - Receive EXS/REN Invalidation Notification
 - Time Limit to Receive Arrival at Exit expires
 - 1.1. AES receives an EXS/REN Invalidation Notification via an 'EXS/REN Invalidation Request' (IE614) and then,
 - 1.1.1. AES records the 'EXS/REN Invalidation Request' (IE614),
 - 1.1.2. AES validates the 'EXS/REN Invalidation Request' (IE614) and based on the outcome of the validation, two cases may occur:
 - 1.1.2.1. EXS/REN Invalidation Notification is valid and the process continues at point 2.
 - 1.1.2.2. EXS/REN Invalidation Notification is invalid, AES notifies the Trader at Exit of the rejection of the invalidation request via an 'Rejection from Office of Exit' (IE557) message and the process ends at this point with outcome 'EXS/REN Invalidation Request Rejected'.
 - 1.2. Timer to Receive Arrival at Exit expires and then the process continues at point 2.
- 2. AES invalidates the EXS/REN.
- 3. AES notifies the Trader at Exit of EXS/REN Invalidation Decision via an 'EXS/REN Invalidation Decision' (IE609).
- 4. AES stops the timer to Receive Exit Notification.
- 5. The movement state is changed to 'Invalidated' and the process ends at this point.

Final Situation:

- AES invalidates EXS/REN and movement state is changed to 'Invalidated';
- EXS/REN Invalidation Request is invalid and the process ends with outcome 'EXS/REN Invalidation Notification Request Rejected'.

Major Results

R_EXS/REN Invalidated

Organisation: National Customs Administration

Location: Customs Office of Exit

EXS/REN is invalidated.

R_EXS/REN Invalidation Request Rejected

Organisation: National Customs Administration

Location: Customs Office of Exit

EXS/REN is rejected as invalid.

4. AES – RE-EXPORT NOTIFICATION

4.1 INTRODUCTION

This section presents the various business process threads related to the Re-Export Notification which is used in case goods leaving the customs territory of the Union are not assigned to a customs approved treatment or use for which a customs declaration or re-export declaration or EXS is required (The latter being dealt with in section 2).

Whenever possible, the Elementary Business Processes (EBP's) of the AES-Export process have been used.

4.2 L4-EXP-01-13-RE-EXPORT NOTIFICATION-PROCESS REGISTRATION

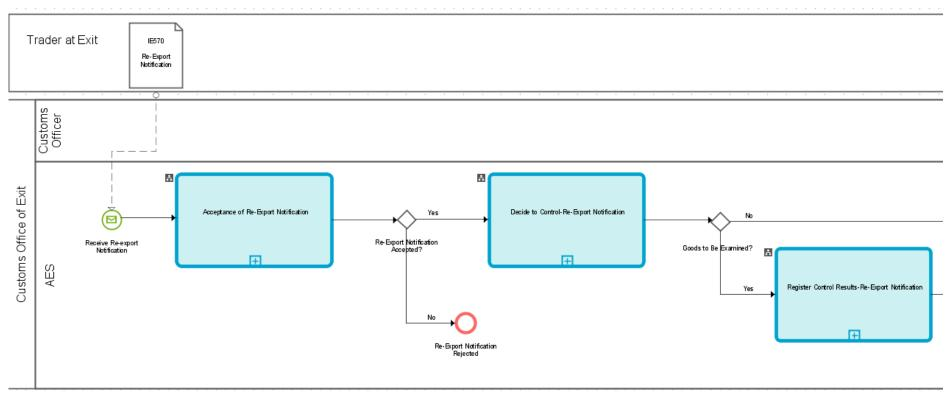


Figure 36: L4-EXP-01-13-Re-Export Notification-Process Registration (Part A)

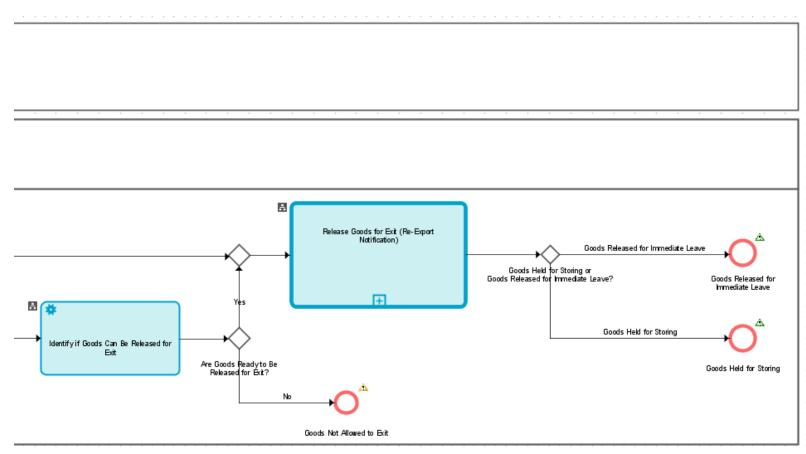


Figure 37 L4-EXP-01-13-Re-Export Notification-Process Registration (Part B)

E_Re-Export Notification Received
Organisation: National Customs Administration
Location: Customs Office of Exit
AES at Customs Office of Exit receives a re-export notification.

Processes

Re-Export Notification-Process Registration	Process: 01-13	L4-EXP-
Organisation: National Customs Administration		
Location: Customs Office of Exit		
Constraint:		

Description:

The process starts when the Custom Office of Exit receives a 'Re-Export Notification' from the trader (IE570).

- 1. The process L4-EXP-01-13-01 Acceptance of Re-Export Notification is executed. The re-export notification is validated by AES and one of the following cases is fulfilled:
 - 1.1. The re-export notification is invalid, and it is rejected. The process flow stops at this point.
 - 1.2. The re-export notification is valid and accepted and AES interfaces with the national risk analysis systems of the Member States to request a Risk Analysis. Based on the risk analysis one of the following cases is fulfilled:
 - 1.2.1. The Customs Officer decides not to control the goods and the state of the movement is set to 'Goods Ready to be Released'. The process L4-EXP-01-13-04-Release Goods for Exit (Re-Export Notification) is executed and the process flow continues from point 2.
 - 1.2.2. The Customs Officer decides to control the goods, hence the state of the movement is set to 'Under Control'. The process L4-EXP-01-13-03-Register Controls Results-Re-Export Notification is executed and one of the following cases is fulfilled:
 - 1.2.2.1. The control results are 'satisfactory' and AES records that the goods are ready to be released for exit. The state of the movement is set to 'Goods Ready to be Released' and the process flow continues from point 2.
 - 1.2.2.2. The control results are 'not satisfactory' and AES records that the goods cannot be released for exit. The movement is stopped here, and the state of the movement is set to 'Goods Not Allowed to Exit'.
- 2. Next, the process L4-EXP-01-13-04-Release Goods for Exit (Re-Export Notification) is executed and the movement state is set either to 'Goods Released for Immediate Leave' or to 'Goods Held for Storing'.

Acceptance of Re-Export Notification	Process: L4-EXP- 01-13-01
Organisation: National Customs Administration	
Location: Customs Office of Exit	
Constraint:	
Description:	

The process is initiated when a 'Re-Export Notification' (IE570) is submitted to the Customs Office of Exit.

The person lodging the Re-Export Notification must provide a local reference number (LRN) that - until the issuing of an MRN - allows the person lodging the Re-Export Notification and the Office of Exit to refer to the data in AES. AES checks that the provided LRN is unique.

The Person lodging the Re-Export Notification can specify a Representative (at Exit) being allowed to amend the Re-Export Notification on his/her behalf.

Validation of the Re-Export Notification must be performed. One of the following cases is fulfilled:

- 1. If the Re-Export notification is invalid, AES rejects it and notifies with a 'Rejection from Office of Exit' (IE557) the person lodged the re-export notification that the declaration is invalid, giving the reason of the rejection and the process stops at this point.
- 2. If the Re-export notification is valid, the Customs Office of Exit registers the notification and AES starts the timer to receive the exit notification. If the goods do not exit within the time limit, the Re-Export Notification is deemed not to be lodged and can be invalidated.

Next, a MRN is automatically generated and the notification submission date and time are stored in AES. The allocated MRN is immediately communicated with a 'Re-Export Notification Registration' (IE571) to the person lodged the re-export notification.

The automatic risk analysis will be performed at this stage, process L4-EXP-01-01-01-02-Request and Record Risk Analysis is executed. Random risk parameters should be used additionally. AES registers the results of the risk analysis.

Final situation:

- If the notification is not valid it is rejected and the person lodging the Re-Export Notification is informed with a 'Rejection from Office of Exit' (IE557);
- If the notification is valid, it is registered and an MRN is generated and allocated. The trader at exit is notified with 'Re-Export Notification Registration' (IE571) for the registration of the Re-Export Notification by the immediate issuance of an MRN. The result of the risk analysis performed is recorded. The movement state at the Office of Exit is set to 'Registered'.

Decide to Control-Re-Export Notification	Process: 01-13-02	L4-EXP-
Organisation: National Customs Administration		
Location: Customs Office of Exit		
Constraint:		

Description:

The process L4-EXP-01-13-02-Decide to Control-Re-Export Notification is initiated with the receipt of the results of the risk analysis he/she had requested.

The Customs Officer compiles all the information he needs (the risk analysis results -retrieved by AES via the MRN), in order to decide whether a control is required. Even if the risk analysis is an automatic process, the final decision to control may be overruled by the Customs Officer.

Based on the risk analysis one of the following cases is fulfilled:

- 1. The Customs Officer registers his/her decision to perform controls and specifies the types of controls that will be performed. The movement state is set to 'Under Control'. The Trader at Exit and, where different, also the party lodging the re-export notification, is notified with 'Export Control Decision Notification' (IE561) of the decision to control in order to allow him/her to be present during the controls.
- 2. The Customs Officer records in AES the decision not to control the consignment. The goods are ready to be released for exit (i.e. to be allowed to be stored prior to exit or to be allowed to immediate leave the Union). The movement state is set to 'Goods Ready to be Released'.

Final situation:

One of the following decisions is registered:

- The movement state is set to 'Goods Ready to be Released' or,
- The movement state is set to 'Under Control'.

Register Control Results-Re-Export Notification	Process: 01-13-03	L4-EXP-
Organisation: National Customs Administration		
Location: Customs Office of Exit		
Constraint:		

Description:

This process is initiated after the goods have been controlled by the Customs Officer. The Customs Officer at the Office of Exit registers the results of the control in AES.

Based on the control results one of the following cases is fulfilled:

- 1. The control results are 'satisfactory' and AES records that the goods are ready to be released for exit. Minor discrepancies can be regarded as 'satisfactory'; the goods may also be ready to be released for exit.
- 2. The control results are "not satisfactory' and AES records that the goods are not allowed to exit. The movement is stopped here without prejudice of any subsequent measure to be taken. The movement state is set to 'Goods Not Allowed to Exit'. AES will notify with an 'Exit Release Rejection' (IE522) the Trader at Exit about the rejection reason of the Exit Release, which is the final state and the process ends.

Final situation:

Control results are stored in AES:

- The goods are ready to be released (if 'satisfactory' is considered), the movement state is set to 'Goods Ready to be Released';
- The goods are to be stopped (if 'not satisfactory' is considered), the movement state is set to 'Goods not Allowed to Exit'.

Release Goods for Exit-Re-Export Notification	Process: 01-13-04	L4-EXP-
Organisation: National Customs Administration		
Location: Customs Office of Exit		
Constraint:		

Description:

This process is initiated when either the Customs Officer registered decision not to control the goods at Exit or when the decision was taken to control the goods and the control results were satisfactory. In both cases, the state of the movement is 'Goods Ready to be Released'.

'Goods Ready to be Released' are released either for immediately leaving the Union or for being stored in a warehouse prior to their exit (see L4-EXP-01-14-01-Process Manifest Presentation-Re-Export Notification). The Trader at Exit and, where different, also the party lodging the re-export notification, is notified with 'Exit Release Notification' (IE525) consequently.

Final situation:

- The goods are released to exit, and the movement state is set to 'Goods Released for Immediate Leave'.
- The goods are to be stored prior the exit and the movement state is set to 'Goods Held for Storing'.

Major Results

R_Goods Released for Immediate Leave
Organisation: National Customs Administration
Location: Customs Office of Exit

The goods have been released for immediate leave.

R_Goods Held for Storing

Organisation: National Customs Administration

Location: Customs Office of Exit

The goods held for storing.

Minor Results

R_Re-Export Notification Rejected

Organisation: National Customs Administration

Location: Customs Office of Exit

AES at the Customs Office of Exit rejects the invalid re-export notification.

R_Goods Not Allowed to Exit

Organisation: National Customs Administration

Location: Customs Office of Exit

Due to major discrepancies detected, the goods are not allowed to exit. This is a final state.

4.3 L4-EXP-01-14-RE-EXPORT NOTIFICATION-PROCESS EXIT

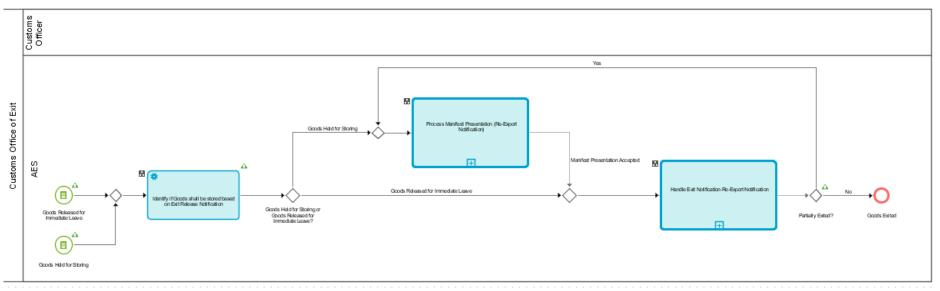


Figure 38: L4-EXP-01-14-Re-Export Notification-Process Exit

E_Goods Released for Immediate Leave
Organisation: National Customs Administration
Location: Customs Office of Exit
The goods have exited the customs territory.

E_Goods Held for Storing
Organisation: National Customs Administration
Location: Customs Office of Exit
The goods have stored prior to their exit from the customs territory.

Processes

Process: L4-EXP- 01-14

Description:

This process is triggered by the end events included in L4-EXP-01-13-04-Release Goods for Exit-Re-Export Notification.

- 1. The AES at the Customs Office of Exit identifies whether goods shall be stored based on Exit Release Notification information. One of the following cases is fulfilled:
 - 1.1. The goods are held for storing, hence L4-EXP-01-14-01 is executed. The manifest presentation is accepted in L4-EXP-01-14-01 and then process continues from point 2.
 - 1.2. If the goods are released for immediate leave, then the process continues from point 2.
- 2. L4-EXP-01-14-02 is executed and there are two possible cases:
 - 2.1. Partial exit is recorded, and the movement state is set to 'Partially Exited'. The process flow continues from point 1.1. but while the state is in 'Partially Exited'.
 - 2.2. Final exit is recorded, and the movement state is set to 'Exited'. The process ends at this point.

The manifest can happen for the whole Re-Export Notification and not only for Partial Exit Consignment. The manifest presentation (or load list) shall include all goods to be loaded onto the ship, irrespective of their status and, where applicable, the MRN linking the manifest to the re-export notification for the shipments concerned.

Final situation:

The goods are exited.

Process Manifest Presentation-Re-Export Notification	Process: L4-EXP- 01-14-01
Organisation: National Customs Administration	
Location: Customs Office of Exit	
Constraint:	
Description:	
The process starts with two start events:	

- Goods Held for Storing;
- Receive Manifest Presentation in 'Partially Exited' state.

Next, the manifest for the goods covered by the re-export notification is submitted with a 'Manifest Presentation' (IE547) via electronic means to the actual Office of Exit and is registered and validated. The validation process can be a completely automatic process.

The manifest contains, apart from the data required in the international Convention and/or in the national provisions, one or more 'MRN' and – in case a partial Exit shall be processed linking the manifest to the arrival notification and to the re-export notification and to the item(s) concerned. The manifest presentation (or load list) shall include all goods to be loaded onto the ship, irrespective of their status and, where applicable, the MRN linking the manifest to the re-export notification for the shipments concerned.

For each shipment AES also checks the marks and numbers, number of packages, gross weight, and the description of the goods (where coded on the manifest).

The validation performed by AES will result one of the following cases:

- 1. If the presentation is invalid, AES rejects the submitted 'Manifest Presentation' (IE547) and notifies with 'Manifest Validation' (IE548) the Trader at Exit that the presentation is invalid with the reasons of the rejection. The movement state at the actual Office of Exit remains 'Goods held for storing'. AES continues to wait for a valid Manifest Presentation or until the Customs Officer registers exit results.
- 2. If the presentation is valid, AES records the total or partial intended leave with the given means of transport and the goods are ready to immediately leave the Union. The Trader at Exit is notified consequently with 'Manifest Validation' (IE548). The movement state at the actual Office of Exit is set to 'Goods released for Immediate Leave' in case of whole Re-Export Notification and to 'Goods released for Immediate Leave (Partial)' in case of partial exit.

Final situation:

If the presentation of manifest is valid, the manifest is accepted and the movement state is set to 'Goods released for Immediate Leave' in case of final exit in one 'step' or 'Goods released for Immediate Leave (Partial)' in case of partial exit.

Handle Exit Notification-Re-Export Notification	Process: L4-EXP- 01-14-02
Organisation: National Customs Administration	
Location: Customs Office of Exit	
Constraint:	
Descriptions	

Description:

- 1. The process starts with two start events:
 - Manifest Presentations Accepted;
 - Goods Released for Immediate Leave.

Next, one of the following cases is fulfilled:

1.1. The actual Office of Exit is notified with an 'Exit Notification' (IE590) by the Trader at Exit that the goods have left the EU territory, either on the basis of the re-export notification (EXPORT OPERATION FOR IE590.MRN) or on the basis of the manifest linked to a given means of transport (EXPORT OPERATION FOR IE590.Manifest Number). The manifest can refer either to the whole shipment (final) or to a part of it (partial).

The process continues with the validation of the received 'Exit Notification' (IE590) by AES. One of the following cases is fulfilled:

- 1.1.1. If the received 'Exit Notification' (IE590) is invalid, AES informs the trader at exit about the exit notification rejection with 'Rejection from Office of Exit' (IE557) and loops back waiting for a new 'Exit Notification' (IE590).
- 1.1.2. If the received Exit Notification is valid, based on the re-export notification MRN or on the MRNs/item numbers referred to the manifest, AES records the actual exit of the goods from the Union.
- 1.2. AES receives the Exit Information that is available through the Commercial or Port or Transport

System linked to the re-export notification (MRN) or on the basis of the manifest document and the process flow continues from point 2.

- 2. Next, AES identifies if the Exit Information refers to partial or final exit of goods.
 - 2.1. In case a partial exit is recorded the movement state changes to 'Partially Exited' and the process ends at this point.
 - 2.2. In case a final shipment is recorded, then the timer to receive the exit notification stops, the state changes to 'Exited' and the process ends at this point.

Final Situation:

- If partial exit is recorded, the movement state is set to 'Partially Exited'.
- If total exit is recorded, the movement state is set to 'Exited'.

Major Results

R_Goods Exited

Organisation: National Customs Administration

Location: Customs Office of Exit

The goods have exited the customs territory.

4.4 L4-EXP-01-15-AMENDMENT OF THE RE-EXPORT NOTIFICATION

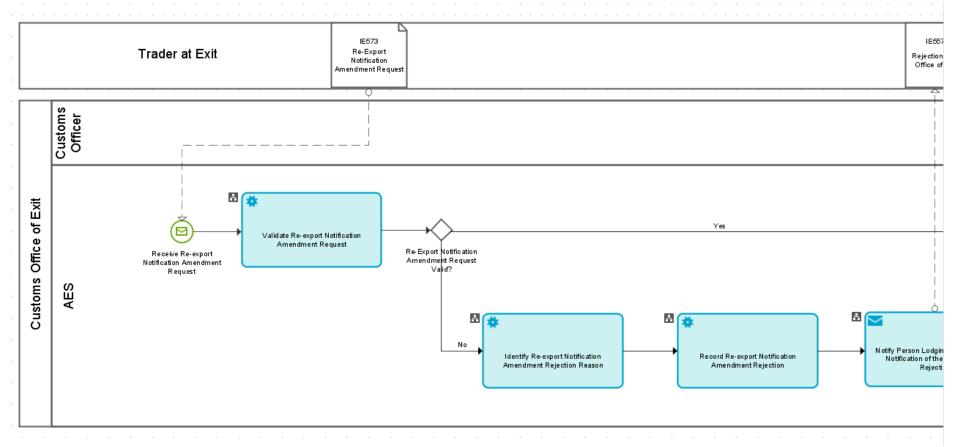


Figure 39: L4-EXP-01-15-Amendment of the Re-Export Notification (Part A)

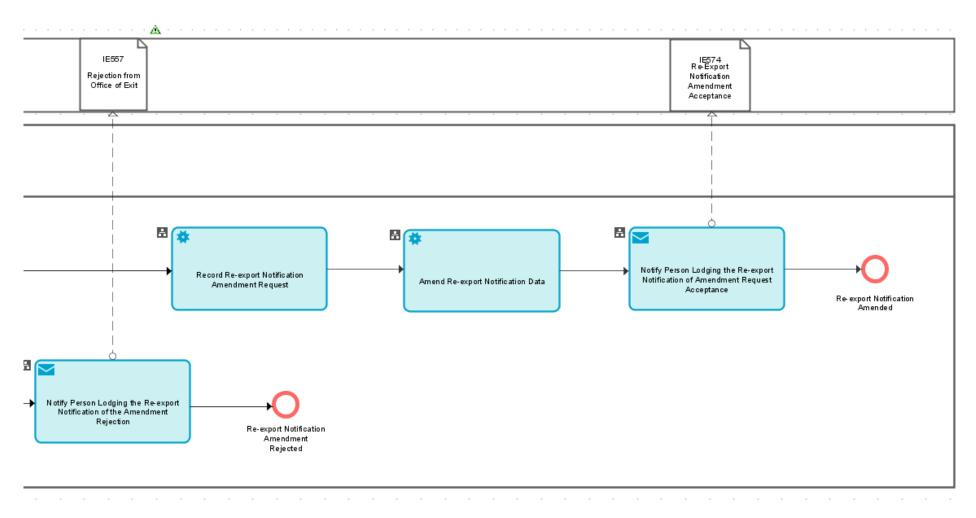


Figure 40: L4-EXP-01-15-Amendment of the Re-Export Notification (Part B)

E_Trader submits an amendment request
Organisation: Trader at Exit
Location: Premises of the Trader or Customs Office of Exit
The Trader submits an amendment to his/her declaration.

Processes

Amendment of the Re-Export Notification	Process: 01-15	L4-EXP-
Organisation: National Customs Administration		

Location: Customs Office of Exit

Constraint:

This process is only used if a 'Re-Export Notification Amendment Request' (IE573) is received.

The amendment request must be sent to an Office which is located in the same Member State as the previously declared Office of Exit (i.e. the initial Re-Export Notification must be available in the national system).

The amendment request can be accepted only if it is sent by the Person lodging the Re-Export Notification (if he has access to the Customs AES at Exit) or by his/her Representative at Exit declared in the initial 'Re-Export Notification' (IE570).

An amendment request may concern the creation, modification or deletion of data within a Re-Export Notification (e.g. adding, modifying or deleting goods items in a Re-Export Notification).

The Re-Export Notification amendment request cannot be accepted if:

- The Trader was informed about the customs decision to control the goods;
- The Re-Export Notification Particulars are incorrect;
- The Goods are released for exit.

Description:

This process starts when an 'Re-Export Notification Amendment Request' (IE573) is received. AES validates the received Re-Export Notification Amendment Request against the business rules and conditions. One of the following cases is fulfilled:

- 1. If the validation against the business rules and conditions fails, the request is rejected. AES records the rejection reasons and informs with 'Rejection from Office of Exit' (IE557) the trader at exit accordingly. The process ends at this point and the state of the movement at Exit remains as-is (either 'Registered' or 'Goods Ready to be Released').
- 2. If the validation of the re-export notification amendment request is successful, then AES records the re-export notification request and amends the customs declaration data accordingly while the movement state remains as-is (either 'Registered' or 'Goods Ready to be Released'). Next, AES informs the trader at exit with 'Re-Export Notification Amendment Acceptance' (IE574) and the process ends at this point.

Final situation:

- The Re-export Amendment request rejected.
- The Re-export Amendment request accepted.

Major Results

R_Amendment accepted by Office of Export

Organisation: National Customs Administration

Location: Premises of the Trader or Customs Office of Exit

The amendment is accepted. The acceptance is communicated to the Trader.

R_Amendment rejected by Office of Export

Organisation: National Customs Administration

Location: Premises of the Declarant/Representative or Customs Office of Export

The amendment is rejected. The rejection is communicated to the Trader.

5. INDEX OF EBPS

- L4-EXP-01-01-Customs Formalities at Office of Export-Acceptance and Controls
- L4-EXP-01-02-Customs Formalities at Office of Export-Release
- L4-EXP-01-04-Supplementary Declaration
- L4-EXP-01-05-Amendment of the Export Declaration
- L4-EXP-01-07-Customs Formalities at Office(s) of Exit-Process Exit
- L4-EXP-01-08-Enquiry Procedure
- L4-EXP-01-16-Operation Information Query
- L4-EXP-01-17-Operation Status Check
- L4-EXP-01-19-Handle Diversion
- L4-EXP-01-21-Customs Formalities at Office(s) of Exit-Handle Controls and Release of Goods
- L4-EXP-01-23-Customs Formalities at Office of Export-Handle Exit Results/Alternative Evidence
- L4-EXP-01-24-Customs Formalities at Office(s) of Exit-Process Arrival Notification
- L4-EXP-01-25-Process Transit Release Notification
- L4-EXP-01-26-Export Declaration Invalidation
- L4-EXP-01-27-Handle Goods Movement Additional information
- L4-EXP-01-10-Exit Summary Declaration-Process Registration and Arrival
- L4-EXP-01-11-Exit Summary Declaration-Process Exit
- L4-EXP-01-12-Amendment of Exit Summary Declaration
- L4-EXP-01-22-Exit Summary Declaration/Re-Export Notification Invalidation
- L4-EXP-01-13-Re-Export Notification-Process Registration
- L4-EXP-01-14-Re-Export Notification-Process Exit
- L4-EXP-01-15-Amendment of the Re-Export Notification